



# DuroSite<sup>®</sup> LED Floodlight - CE

for Indoor and Outdoor Industrial Applications

**CE** MAY 2021



### Features & Benefits

- 10 year warranty
- L70 rated for >100,000 hours @ 25°C ambient
- Instant on/off operation
- Universal input (100-277 VAC), 50/60Hz
- Superior colour rendition index compared to HPS, LPS, MV
- Mercury free
- Resistant to shock and vibration
- Temperature compensation technology for longer life
- Isolated wiring compartment
- Integral Safety Straps

### Application

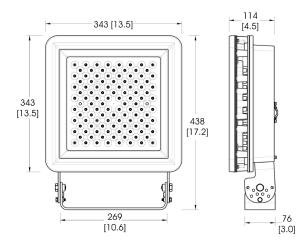
The DuroSite LED Floodlight represents the future of energy efficient facility illumination for industrial applications worldwide. The lighting fixture consumes at least 50% less energy than traditional HID light sources, while reducing maintenance and carbon emissions. This light incorporates both cutting edge LED technology along with proprietary optics to achieve floodlighting comparable with other traditional light sources.



# DuroSite<sup>®</sup> LED Floodlight - CE

**Standard Model** 





Dimensions in mm (inches)

#### **Certifications & Ratings**

- CE
  EN55015
  EN61547
  EN60598-1
  EN61000-3-2
  EN62031
  EN62471
- IP66/67 to EN60529
- IK07

Mechanical Informatio	n:				
Fixture weight:	13.6 kg (30 lb)				
Shipping weight:	15.4 kg (34 lb)				
Mounting:	Trunnion mounting bracket included				
Entry:	(2) M20 cable entries				
<b>Electrical Specification</b>	s:				
Operating Voltage:	100-277 VAC, 50/60Hz				
Total system power consumption:	See table				
Operating Temp:	-40°C to +65°C (-40°F to +149°F)				
Harmonics:	IEC 61000-3-2				
Noise Requirements/ EMC:	EN 55015 - conducted and radiated EN 61000-3-2, EN 61000-4-2, EN 61000-4-3, EN 61000-4-4, EN 61000-4-5, EN 61000-4-6, EN 61000-4-11				
Transient protection:	EN61000-4-5 Verified up to 6kV/2ohms at an independent test laboratory Protection devices capable of 20kV < 20%				
THD:	< 20%				
Power Factor:	> 0.9				
Construction:					
Housing:	Copper-free aluminium				
Bracket:	304 Stainless Steel				
Finish:	Superior dual coat finish - Sealed polyester topcoat - Chemical-resistant epoxy primer				
Lens:	Tempered glass				
Photometric Informatio	n:				
CRI:	80				
CCT:	4000K (neutral white)				
Field Angles:	140° x 115° 115° x 140° 115° 93° 52° 23°				
IES Files:	Available at www.dialight.com				
All values typical unless other	vise stated (tolerance +/- 10%)				

WARNING - INSTALLATION & SECONDARY RETENTION. Use of any Dialight products without proper installation (including secondary retention / netting) and periodic inspections could cause severe injury or death. Dialight recommends that all installations should use secondary retention / netting (appropriate to the installation environment) where applicable. It is the exclusive responsibility of the contractor, installer and/or end-user to: (a) determine the suitability of the product for its intended application; and, (b) ensure that the product is safely installed (with secondary retention / netting where appropriate) and in compliance with all applicable laws and regulations. To the extent permissible under applicable laws, Dialight disclaims all liability for personal injury and/or other damage resulting from any dislodgment or other dislocation of its products.



# DuroSite<sup>®</sup> LED Floodlight - CE

**Mounting Accessories** 







 $\label{eq:product shipped with bracket installed} (Bracket has locking positions at 0°, (\pm) 22.5°, (\pm) 45°, (\pm) 67.5°, and 90°)$ 

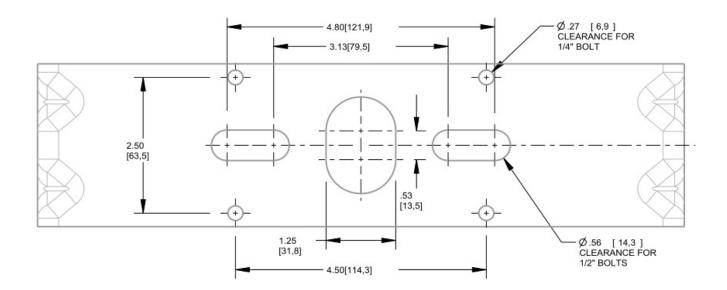


HZXSAFECBLS

Safety cable kit

• Kit includes: (2) afety cables

#### Factory Installed Mounting Bracket



WARNING - INSTALLATION & SECONDARY RETENTION. Use of any Dialight products without proper installation (including secondary retention / netting) and periodic inspections could cause severe injury or death. Dialight recommends that all installations should use secondary retention / netting (appropriate to the installation environment) where applicable. It is the exclusive responsibility of the contractor, installer and/or end-user to: (a) determine the suitability of the product for its intended application; and, (b) ensure that the product is safely installed (with secondary retention / netting where appropriate) and in compliance with all applicable laws and regulations. To the extent permissible under applicable laws, Dialight disclaims all liability for personal injury and/or other damage resulting from any dislodgment or other dislocation of its products.



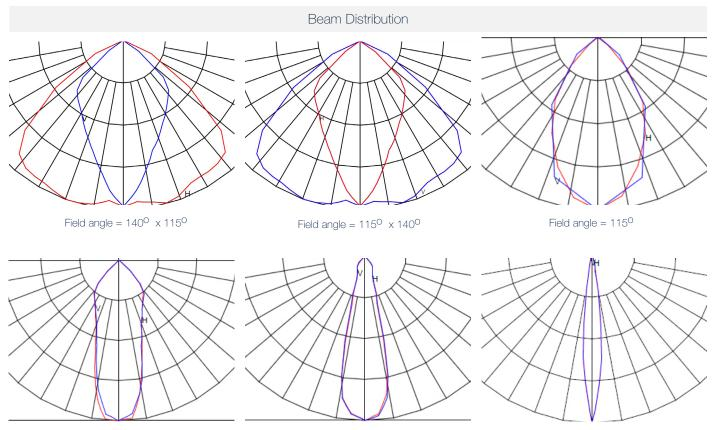
## DuroSite® LED Floodlight - CE

**Ordering Information & Beam Distribution** 

Part Number	Fixture Lumens	Wattage	lm/W	Voltage	Colour Temperature (CCT)	Lens	Beam Distribution
FLE466MN4NG	14,250	135	105	100-277 VAC	4000K (neutral white)	Tempered Glass	115°
FLE476MN4NG	14,000	135	104	100-277 VAC	4000K (neutral white)	Tempered Glass	140° x 115°
FLE467MN4NG	14,000	135	104	100-277 VAC	4000K (neutral white)	Tempered Glass	115° x 140°
FLE455MN4NG	13,750	140	98	100-277 VAC	4000K (neutral white)	Tempered Glass	93°
FLE444MN4NG	13,750	140	98	100-277 VAC	4000K (neutral white)	Tempered Glass	52°
FLE422MN4NG	12,750	140	91	100-277 VAC	4000K (neutral white)	Tempered Glass	23°
FLE276MN2NG	11,000	109	101	100-277 VAC	4000K (neutral white)	Tempered Glass	140° x 115°
FLE267MN2NG	11,000	109	101	100-277 VAC	4000K (neutral white)	Tempered Glass	115° x 140°
FLE266MN2NG	10,750	109	99	100-277 VAC	4000K (neutral white)	Tempered Glass	115°
FLE255MN2NG	10,500	109	96	100-277 VAC	4000K (neutral white)	Tempered Glass	93°
FLE244MN2NG	10,000	109	92	100-277 VAC	4000K (neutral white)	Tempered Glass	52°
FLE222MN2NG	10,250	109	94	100-277 VAC	4000K (neutral white)	Tempered Glass	23°

All values typical unless otherwise stated (tolerance +/- 10%).

Part numbers listed in the table above are powder coated gray. For bronze powder, coat replace the 10th character with Z. FLE244MN2NG becomes FLE244MN2ZG.



Field angle =  $93^{\circ}$ 

Field angle =  $52^{\circ}$ 

Field angle =  $23^{\circ}$ 

DISCLAIMER. All product information provided is, to the best of Dialight's knowledge, accurate as of the date of publication. When ordering, refer to <u>www.dialight.com</u> for current versions of: (a) relevant product documentation (including the relevant product data sheets); (b) Dialight terms and conditions of sale; and, (c) the relevant product warranty. To the extent that any contract is deemed formed between Dialight products and/or an end-user, versions of documents available at <u>www.dialight.com</u> as at the date of sale shall be the versions incorporated therein. In the event of any discrepancy between this document or information provided at <u>www.dialight.com</u>, the latter shall prevail.

### Australia

108 Howe Street Osborne Park, WA 6017 Tel: +61 (0) 8 9244 7600 Fax: +61 (0) 8 9244 7601 info@dialight.com.au

#### Southeast Asia

33 Ubi Avenue 3 #07-72 Vertex (Tower A) Singapore 408868 Tel: +65 6578 7157 Fax: +65 6578 7150 enquiry@dialight.com.sg

WARNING / DISCLAIMERS: Installation & secondary retention. The use of this product without proper installation (including secondary retention / netting) and periodic inspections, could cause severe injury or death. Dialight recommends that all installations should use secondary retention / netting (appropriate to the installation environment) as applicable. Dialight products are intended for ultimate purchase, installation and operation by knowledgeable persons trained in the functional assessment, installation, use and maintenance of such products and all customers (including but not limited to end customers) are responsible for assessing the suitability of Dialight products for any given installation requirement. It is the exclusive responsibility of the contractor, installer and/or end-user to: (a) determine the suitability of the product for its intended application; and, (b) ensure that the product is safely installed (with secondary retention / netting as appropriate) and in compliance with all applicable laws and regulations. Product specifications & warranties. All product information provided is, to the best of Dialight's knowledge, accurate as of the date of publication. All values and performance data herein are design or typical values when measured under laboratory conditions. The information herein is subject to change without notice. The products / software detailed herein are subject to applicable warrantes and conditions of use/purchase. Unless agreed otherwise in writing by an authorized representative of Dialight. Dialight does not represent that its products are fit for any particular purpose and accepts no liability for the installation and/or unauthorised use of its products. When ordering, refer to www.dialight.com for current versions of: (a) determine (including relevant product data sheets); (b) Dialight terms and conditions of use/purchase. Unless agreed otherwise of ose of its products. When ordering, refer to www.dialight.com for current versions of cervere product data sheets); (b

www.dialight.com | Dialight\_LED\_DuroSite\_Floodlight\_SpecSheet\_Australia\_CE\_May2021