



WHY LIGHTING MATTERS in Industrial Facilities





ALI HALL

TECHNOLOGY DIFFERENTIATION

When choosing an LED Lighting partner, consider how their products are engineered, constructed and tested prior to making your decision. Most Dialight products are engineered to a **10 year warranty** and were designed with harsh environments in mind.

CUSTOM POWER SUPPLIES

Long-life potted drivers with optimized thermal dissipation for protection against environmental contaminants and vibration related failures.

LOW MAINTENANCE MECHANICAL DESIGN

Sealed and optimized to reduce or eliminate the need for maintenance over the life of the fixture. Easy to install and retrofit to existing infrastructure.

LATEST LEDS AND ADVANCED OPTICS

Highly efficient, crisp, low-glare illumination. Lighting where you need it, not where you don't.

INTELLIGENT CONTROLS

Flexibility to group, dim and schedule lights around the unique needs of a facility to maximize energy savings. Plus, seamless integration with existing factory automation.



Hazardous Locations Ratings

Fixed and portable fixtures for installation and use in hazardous (classified) locations Class I, Divisions 1 and 2, Groups A, B, C, and D; Class II, Division 1, Groups E, F, and G; Class II, Division 2, Groups F and G; and Class III, Divisions 1 and 2, in accordance with the National Electrical Code, NFPA 70

Classes

The classes define the general nature of hazardous material in the surrounding atmosphere.

Class	Hazardous Material in Surrounding Atmosphere
Class I	Hazardous because flammable gases or vapors are present in the air in quantities sufficient to produce explosive or ignitable mixtures
Class II	Hazardous because combustible or conductive dusts are present
Class III	Hazardous because ignitable fibers or flying's are present, but not likely to be in suspension in sufficient quantities to produce ignitable mixtures. Typical wood chips, cotton, flax and nylon. Group classifications are not applied to this class

Divisions

The division defines the probability of hazardous material being present in an ignitable concentration in the surrounding atmosphere.

Division	Presence of Hazardous Material
Division 1	The substance referred to by class is present during normal conditions
Division 2	The substance referred to by class is present only in abnormal conditions, such as a container failure or system breakdown

Groups

The group defines the hazardous material in the surrounding atmosphere.

Group	Hazardous Material in Surrounding Atmosphere	W. W. W.
Group A	Acetylene	
Group B	Hydrogen, fuel and combustible process gases containing more than 30% hydrogen by volume or gases of equivalent hazard such as butadiene, ethylene, oxide, propylene oxide and acrolein	
Group C	Carbon monoxide, ether, hydrogen sulfide, morphline, cyclopropane, ethyl and ethylene or gases of equivalent hazard	
Group D	Gasoline, acetone, ammonia, benzene, butane, cyclopropane, ethanol, hexane, methanol, methane, vinyl chloride, natural gas, naphtha, propane or gases of equivalent hazard	
Group E	Combustible metal dusts, including aluminum, magnesium and their commercial alloys or other combustible dusts whose particle size, abrasiveness and conductivity present similar hazards in connection with electrical equipment	ALC: N
Group F	Carbonaceous dusts, carbon black, coal black, charcoal, coal or coke dusts that have more than 8% total entrapped volatiles or dusts that have been sesitized by other material so they present an explosion hazard	A. T. C. C.
Group G	Flour dust, grain dust, flour, starch, sugar, wood, plastic and chemicals	

Reference

 $http://www.engineeringtoolbox.com/hazardous-areas-classification-d_347.html$



Table of Contents

ProSite LED Lighting ProSite LED Floodlight	14-23
Reliant™ LED Lighting	
Reliant [™] LED High Bay	24-27
Vigilant® LED Lighting	
Vigilant® Ultra-Efficient LED High Bay & Low Bay	28-33
Vigilant® LED High Bay & Low Bay	34-47
Vigilant® LED High Output High Bay - Low Profile	48-51
Vigilant® LED Area Light	52-61
Vigilant® LED Linear - Low Profile	62-63
Vigilant® LED Linear - Top Conduit	64-65
DuroSite® LED Lighting	
DuroSite® LED Area Light	66-73
DuroSite® LED Linear - Low Profile	74-75
DuroSite® LED Linear - Top Conduit	76-77
DuroSite® LED Linear - Battery Backup	78-79
DuroSite® LED RTO Area Light	80-81
SafeSite® LED Lighting	
SafeSite® Ultra-Efficient LED High Bay & Low Bay	82-87
SafeSite® LED High Bay & Low Bay	88-103
SafeSite® LED Area Light	104-121
SafeSite® LED Linear - Low Profile SafeSite® LED Linear - Top Conduit	122-125 126-129
SafeSite® LED Linear - Top Conduit SafeSite® LED Linear - Battery Backup	130-131
SafeSite® LED Linear - Class I, Div. 1	132-133
SafeSite® LED Linear - Battery Backup - Class I, Div. 1	134-135
SafeSite® LED RTO Area Light	136-137
StreetSense® LED Lighting	
StreetSense® LED Street Light	138-139
Obstruction LED Lighting	
FAA Approved Obstruction Lighting Solutions	140-141

ProSite LED Lighting Fixture

for Industrial Applications



LED Floodlight

Wattage Range: 81-499W

Lumen Output: 12,500-65,000lm

Lumens per Watt: Up to 165

Input Voltage: 120-277 VAC / 120-250 VDC

347-480 VAC

Reliant™ LED Lighting Fixture

for Industrial Applications



LED High Bay

Wattage Range: 183-487W

Lumen Output: 18,000-72,000lm

Lumens per Watt: 129-160

Input Voltage: 100-277 VAC

347-480 VAC

Vigilant® LED Lighting Fixtures

for Industrial Applications



LED High Bay

Wattage Range: 80-186W

Lumen Output Range: 11,000-43,000lm
Lumens per Watt: Up to 200lm/W
Input Voltage: 100-277 VAC

120-250 VDC

347/480 VAC

DISCLAIMER. All product information provided is, to the best of Dialight's knowledge, accurate as of the date of publication. When ordering, refer to www.dialight.com for current versions of: (a) relevant product data sheets); (b) Dialight terms and conditions of sale; and, (c) the relevant product warranty. To the extent that any contract is deemed formed between Dialight and the purchaser of Dialight products and/or an end-user, versions of documents available at www.dialight.com as at the date of sale shall be the versions incorporated therein. In the event of any discrepancy between this document or information provided at www.dialight.com, the latter shall prevail.

Vigilant® LED Lighting Fixtures

for Industrial Applications



LED High Bay - Passive Power Supply

Wattage Range: 73-206W

Lumen Output: 9,750-27,000lm

Lumens per Watt: 101-131

Input Voltage: 347 VAC or 480 VAC



LED Low Bay

Wattage Range: 42-154W

Lumen Output:4,000-16,500lmLumens per Watt:Up to 148lm/WInput Voltage:100-277 VAC

120-250 VDC 347/480 VAC



LED High Output High Bay - Low Profile

Wattage Range: 300-506W

Lumen Output: Up to 72,000lm

Lumens per Watt: Up to 155 lm/W

Input Voltage: 120-277 VAC, 347/480 VAC



LED Area Light

Wattage Range: 24W-66W

Lumen Output Range: 2,800-9,000lm

Lumens per Watt: 106-143

Input Voltage: 100-277 VAC, 120-250 VDC

DISCLAIMER. All product information provided is, to the best of Dialight's knowledge, accurate as of the date of publication. When ordering, refer to www.dialight.com for current versions of: (a) relevant product documentation (including the relevant product data sheets); (b) Dialight terms and conditions of sale; and, (c) the relevant product warranty. To the extent that any contract is deemed formed between Dialight and the purchaser of Dialight products and/or an end-user, versions of documents available at www.dialight.com as at the date of sale shall be the versions incorporated therein. In the event of any discrepancy between this document or information provided at www.dialight.com, the latter shall prevail.

DuroSite® LED Lighting Fixtures

for Industrial Applications



LED Area Light

Wattage Range: 21W-85W Lumen Output Range: 2,200-7,500lm

Lumens per Watt: 75-111

Input Voltage: 347/480 VAC



LED Linear - Low Profile

Wattage Range: 29W/60W

Lumen Output Range: 3,300-7,900lm

Lumens per Watt: 112-133

Input Voltage: 100-277 VAC



LED Linear - Top Conduit

Wattage Range: 29W/60W

Lumen Output Range: 3,300-7,900lm

Lumens per Watt: 112-133

Input Voltage: 100-277 VAC



LED Linear - Battery Backup

Wattage Range: 85W

Lumen Output Range: 7,000lm

Lumens per Watt: 82

Input Voltage: 120-277 VAC

DISCLAIMER. All product information provided is, to the best of Dialight's knowledge, accurate as of the date of publication. When ordering, refer to www.dialight.com for current versions of: (a) relevant product data sheets); (b) Dialight terms and conditions of sale; and, (c) the relevant product warranty. To the extent that any contract is deemed formed between Dialight and the purchaser of Dialight products and/or an end-user, versions of documents available at www.dialight.com as at the date of sale shall be the versions incorporated therein. In the event of any discrepancy between this document or information provided at www.dialight.com, the latter shall prevail.

DuroSite® LED Lighting Fixtures

for Industrial Applications



LED RTO Area Light

Wattage Range: 8W

Lumen Output Range: 470-800lm Lumens per Watt: 59-100

Input Voltage: 100-277 VAC

24-48 VDC

SafeSite® LED Lighting Fixtures

for Hazardous Applications



LED High Bay

Wattage Range: 80-186W

Lumen Output Range: 11,000-41,300lm
Lumens per Watt: Up to 200lm/W

Input Voltage: 100-277 VAC, 120-250 VDC

347-480 VAC



LED High Bay - Passive Power Supply

Wattage Range: 73-206W

Lumen Output: 11,250-27,000lm

Lumens per Watt: 123-154

Input Voltage: 347 VAC or 480 VAC



LED Low Bay

Wattage Range: 42-154W

Lumen Output:4,000-16,800lmLumens per Watt:Up to 148lm/WInput Voltage:100-277 VAC

120-250 VDC 347/480 VAC

DISCLAIMER. All product information provided is, to the best of Dialight's knowledge, accurate as of the date of publication. When ordering, refer to www.dialight.com for current versions of: (a) relevant product documentation (including the relevant product data sheets); (b) Dialight terms and conditions of sale; and, (c) the relevant product warranty. To the extent that any contract is deemed formed between Dialight and the purchaser of Dialight products and/or an end-user, versions of documents available at www.dialight.com as at the date of sale shall be the versions incorporated therein. In the event of any discrepancy between this document or information provided at www.dialight.com, the latter shall prevail.

SafeSite® LED Lighting Fixtures

for Hazardous Applications



LED Area Light

Wattage Range: 21-85W

Lumen Output Range: 2,200-9,000lm

Lumens per Watt: 75-145

Input Voltage: 100-277 VAC, 120-250 VDC

120-277 VAC - Battery backup

347-480 VAC 24-48 VDC



LED Linear - Low Profile

Wattage Range: 29W/60W

Lumen Output Range: 3,300-7,900lm

Lumens per Watt: 112-133

Input Voltage: 100-277 VAC



LED Linear - Top Conduit

Wattage Range: 29W/60W

Lumen Output Range: 3,300-7,900lm

Lumens per Watt: 112-133

Input Voltage: 100-277 VAC

DISCLAIMER. All product information provided is, to the best of Dialight's knowledge, accurate as of the date of publication. When ordering, refer to www.dialight.com for current versions of: (a) relevant product data sheets); (b) Dialight terms and conditions of sale; and, (c) the relevant product warranty. To the extent that any contract is deemed formed between Dialight and the purchaser of Dialight products and/or an end-user, versions of documents available at www.dialight.com as at the date of sale shall be the versions incorporated therein. In the event of any discrepancy between this document or information provided at www.dialight.com, the latter shall prevail.

SafeSite® LED Lighting Fixtures

for Hazardous Applications



LED Linear - Battery Backup

Wattage Range: 85W
Lumen Output Range: 7,000lm

Lumens per Watt: 82

Input Voltage: 120-277 VAC



LED Linear - Class I, Div. 1

Wattage Range: 34-100W

Lumen Output Range: 3,600-7,250lm

Lumens per Watt: 72-106

Input Voltage: 100-277 VAC

347-480 VAC



LED Linear - Battery Backup

Wattage Range: 85W

Lumen Output Range: 7,250lm

Lumens per Watt: 85

Input Voltage: 120-277 VAC



LED RTO Area Light

Wattage Range: 8W

Lumen Output Range: 470-800lm

Lumens per Watt: 59-100

Input Voltage: 100-277 VAC

24-48 VDC

DISCLAIMER. All product information provided is, to the best of Dialight's knowledge, accurate as of the date of publication. When ordering, refer to www.dialight.com for current versions of: (a) relevant product documentation (including the relevant product data sheets); (b) Dialight terms and conditions of sale; and, (c) the relevant product warranty. To the extent that any contract is deemed formed between Dialight and the purchaser of Dialight products and/or an end-user, versions of documents available at www.dialight.com as at the date of sale shall be the versions incorporated therein. In the event of any discrepancy between this document or information provided at www.dialight.com, the latter shall prevail.

StreetSense® LED Lighting Fixtures

for Infrastructure Solutions



LED Street Light

Wattage Range: 62-228W

Lumen Output Range: 6,400-23,400lm

Lumens per Watt: 96-110

Input Voltage: 100-277 VAC

347-480 VAC

Obstruction LED Lighting Solutions

FAA Approved Obstruction Lighting Solutions



Vigilant LED Based L-856 / L-864

High Intensity (White/Red) Strobe

Effective Intensity: White Day - 270,000 cd

White Twilight - 20,000 cd White Night - 2,000 cd Red Night - 2,000 cd

Wattage: White Day - 160W

White Twilight - 30W White Night - 23W Red Night - 30W

Input Voltage: 208-277 VAC



Vigilant LED Based L-865 / L-864 (+IR)

Medium Intensity (White/Red) Strobe - Infrared (IR) available

Effective Intensity: White Day - 20,000 cd

White Night - 2,000 cd Red Night - 2,000 cd

Wattage: White Day - 36W (system = 75W)

White Night - 4W (system = 10W) Red Night - 12W (system = 25W)

Input Voltage: 120-240 VAC or +/- 48 VDC

DISCLAIMER. All product information provided is, to the best of Dialight's knowledge, accurate as of the date of publication. When ordering, refer to www.dialight.com for current versions of: (a) relevant product data sheets); (b) Dialight terms and conditions of sale; and, (c) the relevant product warranty. To the extent that any contract is deemed formed between Dialight and the purchaser of Dialight products and/or an end-user, versions of documents available at www.dialight.com as at the date of sale shall be the versions incorporated therein. In the event of any discrepancy between this document or information provided at www.dialight.com, the latter shall prevail.

Obstruction LED Lighting Solutions

FAA Approved Obstruction Lighting Solutions



Vigilant LED Based L-864 (+IR)

Medium Intensity (Red) Beacon - Infrared (IR) available

Effective Intensity: 2,000 cd

Wattage: 3.3W (16.7% duty circle) - Standard Model

7.0W (16.7% duty circle) - IR model

20 flashes per minute with 0.5 sec. on time

Input Voltage: 120-240 VAC or 24-48 VDC



Vigilant LED Based L-810 (+IR)

Low Intensity (Red) RTO Side Light - Infrared (IR) available

Effective Intensity: 32.5 cd
Wattage Range: 9.0-1.5W

Input Voltage: 12-48 VDC / 120-240 VAC / 277 VAC



Vigilant LED Based L-810 (+IR)

Low Intensity (Red) RTO Side Light - Infrared (IR) available

Effective Intensity: 32.5 cd Wattage Range: 24-13W

Input Voltage: 12-48 VDC / 120 VAC / 230 VAC

DISCLAIMER. All product information provided is, to the best of Dialight's knowledge, accurate as of the date of publication. When ordering, refer to www.dialight.com for current versions of: (a) relevant product documentation (including the relevant product data sheets); (b) Dialight terms and conditions of sale; and, (c) the relevant product warranty. To the extent that any contract is deemed formed between Dialight and the purchaser of Dialight products and/or an end-user, versions of documents available at www.dialight.com as at the date of sale shall be the versions incorporated therein. In the event of any discrepancy between this document or information provided at www.dialight.com, the latter shall prevail.

ProSite LED Floodlight - UL / CSA

F1 Models



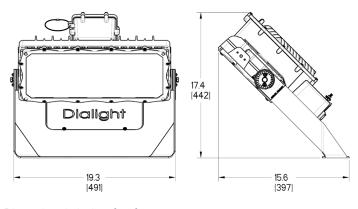




Certifications & Ratings

- 10 year warranty
- UL 1598/A / CSA C22.2 No. 250.0
- UL 844 / CSA C22.2 No. 137 / NOM
 - Class I, Division 2 (Groups A, B, C, D)
 - Class I, Zone 2 (Groups IIC)
 - Class II, Division 2 (Groups E, F, G)
 - Zone 22
 - Class III
 - CIID1 Pending*
- IP66/67, NEMA 4X
- ABS
- IK10 (integrated PC optic/lens/lens cover), IK08 (glass lens cover)
- L70 > 150,000 hours @ 25°C ambient
- DLC/DLC Premium selected models

Angled Bracket



Dimensions in inches [mm]

Mechanical Information:

Fixture weight: 24 - 30 lbs

Shipping weight: ~32 lbs

EPA (sq. ft): 2.00

Mounting:316 stainless steel straight bracket(all with 7.5° tilting increments)316 stainless steel angled bracket

Slipfitter bracket

Cable entry: 2 x ¾" NPT

Electrical Specifications:

Operating voltage: 120-277VAC / 120-250VDC

347-480 VAC

Operating temp: $-40^{\circ}\text{F to } +149^{\circ}\text{F } (-40^{\circ}\text{C to } +65^{\circ}\text{C})$

EMC: CISPR 15

FCC 47CFR 15 IEC 61000-3-3 IEC 61547 IEC 61000-3-2

Transient protection: 6KV/3KA combination wave, as per IEEE

C62.41, line-line and line-ground. 10kV/5kA for non-hazardous models

THD: < 20% **Power Factor:** > 0.9

Dimming: Wireless dimming controls

via Dialight IntelliLED (optional),

DALI 2.0 compatible/ 0-10 VDC (standard)

Construction:

Optional:

Housing: A360 Die-cast aluminum

Hardware: 316 stainless steel

Finish: Superior epoxy and polyester

dual coat finish

Lens: Integrated PC Optic/Lens,

Glass Lens Cover, PC Lens Cover

Photometric Information:

CCT: 70 (80 optional)

CCT: 5000K (cool white)
4000K (neutral white)

2700K (warm white) - 80 CRI

Beam pattern: NEMA 4 NEMA 6

NEMA 7x6 Asymmetric

IES files: Available at www.dialight.com

All values typical unless otherwise stated (tolerance +/- 10%)

Temperatu	ire Ratings
mbient Temperature T-Code: T4	Ambient Temperature T-Code: T4A
40°F to +149°F (-40°C to +65°C)	-40°F to +131°F (-40°C to +55°C)

WARNING - INSTALLATION & SECONDARY RETENTION. Use of any Dialight products without proper installation (including secondary retention / netting) and periodic inspections could cause severe injury or death. Dialight recommends that all installations should use secondary retention / netting (appropriate to the installation environment) where applicable. It is the exclusive responsibility of the contractor, installer and/or end-user to: (a) determine the suitability of the product for its intended application; and, (b) ensure that the product is safely installed (with secondary retention / netting where appropriate) and in compliance with all applicable laws and regulations. To the extent permissible under applicable laws, Dialight disclaims all liability for personal injury and/or other damage resulting from any dislodgment or other dislocation of its products.

Ar

^{*}Values based on preliminary data awaiting validation or certification.

ProSite LED Floodlight - UL / CSA

F1 Models



Project	Information	Specif	ications	
Part Number:				
Project:				
·	1	-		
Fixture Type:	Date:			
Ordering Information				
F1		men Controls/ Mounting Options Hardwar	e Termination Finish None	
Product Series	CCT & CRI	Controls/Dimming	Termination	
F1 ProSite Floodlight F1 Model	B Cool White 5000K - 70 CRI	D 0-10V / DALI	U 6mm² Terminal Block - Screw Down*	
	L Neutral White 4000K - 70 CRI	J Dialight IntelliLED	V 4mm ² Terminal Block - Push Down	
	W Warm White 2700K - 80 CRI	Wireless Controls 2.4GHz S Receptacle with Shorting Cap	*The 6mm² terminals are only for the incoming power connections. The 6mm² terminals are single	
Certification	*Amber options available	(non-hazardous only)	pole and cannot be used for 'through' wiring. The 6mm² terminals are not available for 347-480V models.	
D UL 844	_		Houels.	
U UL 1598 / CSA	Operating Voltage		Finish	
	2 120-277VAC / 120-250VDC	Mounting Ontions	G Gray (RAL 7040)	
	5 347-480 VAC	Mounting Options	Z Bronze (RAL 7022)	
Lens	8 120-277VAC / 120-250VDC	E 316 SS Angled Bracket F 316 SS Straight Bracket	Z BIOTIZO (TITE TOZZ)	
N Integrated PC Optic/Lens Only	10kV surge (non-hazardous only)	S Slipfitter (1-1/4" - 2-3/8" OD)*		
4 PC Lens Cover	9 347-480 VAC 10kV surge (non-hazardous only)	*For Slipfitter mounting UL844 models are only		
7 Glass Lens Cover		rated up to CID2 (A, B, C & D)		
	_		None	
	Lumen Type	Handrian	N No Options	
	B 12,000 Lumens	Hardware	·	
Beam Distribution	C 18,000 Lumens	N No Option		
4 NEMA 4	E 24,000 Lumens			
6 NEMA 6	F 30,000 Lumens			
7 NEMA 7x6				

*For Asymmetric beam distribution either a PC or Glass lens cover must be included

Asymmetric*

DISCLAIMER. All product information provided is, to the best of Dialight's knowledge, accurate as of the date of publication. When ordering, refer to www.dialight.com for current versions of: (a) relevant product data sheets); (b) Dialight terms and conditions of sale; and, (c) the relevant product warranty. To the extent that any contract is deemed formed between Dialight and the purchaser of Dialight products and/or an end-user, versions of documents available at www.dialight.com as at the date of sale shall be the versions incorporated therein. In the event of any discrepancy between this document or information provided at www.dialight.com, the latter shall prevail.

ProSite LED Floodlight - UL / CSA



Industrial - UL 1598 / CSA									
Part Number	Fixture Lumens	Wattage	lm/W	Voltage	сст	Lens	Beam Distribution		
12,000lm Models									
F1U-N7B2-BDEN-VGN	13,200	81	163	120-277VAC / 120-250VDC	5000k (cool white)	Integrated PC	NEMA 7x6		
F1U-N6B2-BDEN-VGN	13,200	81	163	120-277VAC / 120-250VDC	5000k (cool white)	Integrated PC	NEMA 6		
F1U-N4B2-BDEN-VGN	13,200	81	163	120-277VAC / 120-250VDC	5000k (cool white)	Integrated PC	NEMA 4		
F1U-N7B5-BDEN-VGN	13,200	84	158	347-480VAC	5000k (cool white)	Integrated PC	NEMA 7x6		
F1U-N6B5-BDEN-VGN	13,200	84	158	347-480VAC	5000k (cool white)	Integrated PC	NEMA 6		
F1U-N4B5-BDEN-VGN	13,200	84	158	347-480VAC	5000k (cool white)	Integrated PC	NEMA 4		
				18,000lm Models					
F1U-N7B2-CDEN-VGN	19,100	124	154	120-277VAC / 120-250VDC	5000k (cool white)	Integrated PC	NEMA 7x6		
F1U-N6B2-CDEN-VGN	19,100	124	154	120-277VAC / 120-250VDC	5000k (cool white)	Integrated PC	NEMA 6		
F1U-N4B2-CDEN-VGN	19,100	124	154	120-277VAC / 120-250VDC	5000k (cool white)	Integrated PC	NEMA 4		
F1U-N7B5-CDEN-VGN	19,100	128	149	347-480VAC	5000k (cool white)	Integrated PC	NEMA 7x6		
F1U-N6B5-CDEN-VGN	19,100	128	149	347-480VAC	5000k (cool white)	Integrated PC	NEMA 6		
F1U-N4B5-CDEN-VGN	19,100	128	149	347-480VAC	5000k (cool white)	Integrated PC	NEMA 4		
				24,000lm Models					
F1U-N7B2-EDEN-VGN	25,000	175	143	120-277VAC / 120-250VDC	5000k (cool white)	Integrated PC	NEMA 7x6		
F1U-N6B2-EDEN-VGN	25,000	175	143	120-277VAC / 120-250VDC	5000k (cool white)	Integrated PC	NEMA 6		
F1U-N4B2-EDEN-VGN	25,000	175	143	120-277VAC / 120-250VDC	5000k (cool white)	Integrated PC	NEMA 4		
F1U-N7B5-EDEN-VGN	25,000	179	140	347-480VAC	5000k (cool white)	Integrated PC	NEMA 7x6		
F1U-N6B5-EDEN-VGN	25,000	179	140	347-480VAC	5000k (cool white)	Integrated PC	NEMA 6		
F1U-N4B5-EDEN-VGN	25,000	179	140	347-480VAC	5000k (cool white)	Integrated PC	NEMA 4		
				30,000lm Models					
F1U-N7B2-FDEN-VGN	31,600	234	135	120-277VAC / 120-250VDC	5000k (cool white)	Integrated PC	NEMA 7x6		
F1U-N6B2-FDEN-VGN	31,600	234	135	120-277VAC / 120-250VDC	5000k (cool white)	Integrated PC	NEMA 6		
F1U-N4B2-FDEN-VGN	31,600	234	135	120-277VAC / 120-250VDC	5000k (cool white)	Integrated PC	NEMA 4		
F1U-N7B5-FDEN-VGN	31,600	237	133	347-480VAC	5000k (cool white)	Integrated PC	NEMA 7x6		
F1U-N6B5-FDEN-VGN	31,600	237	133	347-480VAC	5000k (cool white)	Integrated PC	NEMA 6		
F1U-N4B5-FDEN-VGN	31,600	237	133	347-480VAC	5000k (cool white)	Integrated PC	NEMA 4		

All values typical unless otherwise stated (tolerance +/- 10%).

See ordering information chart for additional options.

Part numbers listed in **bold** are typically available in stock.

CCT - For 4000K 70 CRI change 6th character to 'L', for 2700K 80 CRI change 6th character to 'W'. Amber options available.

Lens - For glass lens cover change 4th character to '7', for PC lens cover change 4th character to a '4'.

Surge Protection - For 120-277 VAC / 120-250 VDC 10kV surge protection change 7th character to '8', for 347-480VAC 10kV surge protection change 7th character to '9'. PE Cell - For NEMA PE Cell Receptacle with shorting cap change 9th character to 'S'.

Mounting Bracket - Angled Bracket supplied as standard - for straight bracket change 10th character to 'F', for slip fitter change 10th character to 'S'.

WARNING - INSTALLATION & SECONDARY RETENTION. Use of any Dialight products without proper installation (including secondary retention / netting) and periodic inspections could cause severe injury or death. Dialight recommends that all installations should use secondary retention / netting (appropriate to the installation environment) where applicable. It is the exclusive responsibility of the contractor, installer and/or end-user to: (a) determine the suitability of the product for its intended application; and, (b) ensure that the product is safely installed (with secondary retention / netting where appropriate) and in compliance with all applicable laws and regulations. To the extent permissible under applicable laws, Dialight disclaims all liability for personal injury and/or other damage resulting from any dislodgment or other dislocation of its products.

16

ProSite LED Floodlight - UL / CSA



Hazardous - UL 844 CID2, CIID2, CIII										
Part Number	Fixture Lumens	Wattage	lm/W	Voltage	ССТ	Lens	Beam Distribution			
12,000lm Models										
F1D-77B2-BDEN-VGN	12,500	81	154	120-277VAC / 120-250VDC	5000k (cool white)	Glass	NEMA 7x6			
F1D-76B2-BDEN-VGN	12,500	81	154	120-277VAC / 120-250VDC	5000k (cool white)	Glass	NEMA 6			
F1D-74B2-BDEN-VGN	12,500	81	154	120-277VAC / 120-250VDC	5000k (cool white)	Glass	NEMA 4			
F1D-77B5-BDEN-VGN	12,500	84	150	347-480VAC	5000k (cool white)	Glass	NEMA 7x6			
F1D-76B5-BDEN-VGN	12,500	84	150	347-480VAC	5000k (cool white)	Glass	NEMA 6			
F1D-74B5-BDEN-VGN	12,500	84	150	347-480VAC	5000k (cool white)	Glass	NEMA 4			
				18,000lm Models						
F1D-77B2-CDEN-VGN	18,000	124	145	120-277VAC / 120-250VDC	5000k (cool white)	Glass	NEMA 7x6			
F1D-76B2-CDEN-VGN	18,000	124	145	120-277VAC / 120-250VDC	5000k (cool white)	Glass	NEMA 6			
F1D-74B2-CDEN-VGN	18,000	124	145	120-277VAC / 120-250VDC	5000k (cool white)	Glass	NEMA 4			
F1D-77B5-CDEN-VGN	18,000	128	141	347-480VAC	5000k (cool white)	Glass	NEMA 7x6			
F1D-76B5-CDEN-VGN	18,000	128	141	347-480VAC	5000k (cool white)	Glass	NEMA 6			
F1D-74B5-CDEN-VGN	18,000	128	141	347-480VAC	5000k (cool white)	Glass	NEMA 4			
				24,000lm Models						
F1D-77B2-EDEN-VGN	23,600	175	135	120-277VAC / 120-250VDC	5000k (cool white)	Glass	NEMA 7x6			
F1D-76B2-EDEN-VGN	23,600	175	135	120-277VAC / 120-250VDC	5000k (cool white)	Glass	NEMA 6			
F1D-74B2-EDEN-VGN	23,600	175	135	120-277VAC / 120-250VDC	5000k (cool white)	Glass	NEMA 4			
F1D-77B5-EDEN-VGN	23,600	179	132	347-480VAC	5000k (cool white)	Glass	NEMA 7x6			
F1D-76B5-EDEN-VGN	23,600	179	132	347-480VAC	5000k (cool white)	Glass	NEMA 6			
F1D-74B5-EDEN-VGN	23,600	179	132	347-480VAC	5000k (cool white)	Glass	NEMA 4			
				30,000lm Models						
F1D-77B2-FDEN-VGN	29,900	234	128	120-277VAC / 120-250VDC	5000k (cool white)	Glass	NEMA 7x6			
F1D-76B2-FDEN-VGN	29,900	234	128	120-277VAC / 120-250VDC	5000k (cool white)	Glass	NEMA 6			
F1D-74B2-FDEN-VGN	29,900	234	128	120-277VAC / 120-250VDC	5000k (cool white)	Glass	NEMA 4			
F1D-77B5-FDEN-VGN	29,900	237	126	347-480VAC	5000k (cool white)	Glass	NEMA 7x6			
F1D-76B5-FDEN-VGN	29,900	237	126	347-480VAC	5000k (cool white)	Glass	NEMA 6			
F1D-74B5-FDEN-VGN	29,900	237	126	347-480VAC	5000k (cool white)	Glass	NEMA 4			

All values typical unless otherwise stated (tolerance +/- 10%).

See ordering information chart for additional options.

Part numbers listed in **bold** are typically available in stock.

CCT - For 4000K 70 CRI change 6th character to 'L', for 2700K 80 CRI change 6th character to 'W'.

Lens - For PC lens cover change 4th character to a '4' (CID2, CIII only).

Mounting Bracket - Angled Bracket supplied as standard - for straight bracket change 10th character to 'F', for slip fitter change 10th character to 'S'.

DISCLAIMER. All product information provided is, to the best of Dialight's knowledge, accurate as of the date of publication. When ordering, refer to www.dialight.com for current versions of: (a) relevant product data sheets); (b) Dialight terms and conditions of sale; and, (c) the relevant product warranty. To the extent that any contract is deemed formed between Dialight and the purchaser of Dialight products and/or an end-user, versions of documents available at www.dialight.com as at the date of sale shall be the versions incorporated therein. In the event of any discrepancy between this document or information provided at www.dialight.com, the latter shall prevail.

ProSite LED Floodlight - UL / CSA

F2 Models





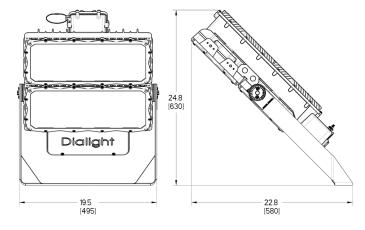


Patent Pending

Certifications & Ratings

- 10 year warranty
- UL 1598/A / CSA C22.2 No. 250.0
- UL 844 / CSA C22.2 No. 137 / NOM
 - Class I, Division 2 (Groups A, B, C, D)
 - Class I, Zone 2 (Groups IIC)
 - Class II, Division 2 (Groups E, F, G)
 - Zone 22
 - Class III
 - CIID1 Pending*
- IP66/67, NEMA 4X
- ABS
- IK10 (integrated PC optic/lens/lens cover), IK08 (glass lens cover)
- L70 > 150,000 hours @ 25°C ambient
- DLC/DLC Premium selected models

Angled Bracket



Dimensions in inches [mm]

Mechanical Information:

Fixture weight: 43 - 54 lbs

Shipping weight: ~56 lbs

EPA (sq. ft): 3.33

Mounting: 316 stainless steel straight bracket (all with 7.5° tilting increments) 316 stainless steel angled bracket

Cable entry: 2 x ¾" NPT

Electrical Specifications:

Operating voltage: 120-277VAC / 120-250VDC

347-480 VAC

Operating temp: $-40^{\circ}\text{F to } +149^{\circ}\text{F } (-40^{\circ}\text{C to } +65^{\circ}\text{C})$

-40°F to +131°F (-40°C to +55°C) - 60klm

EMC: CISPR 15

FCC 47CFR 15 IEC 61000-3-3 IEC 61547 IEC 61000-3-2

Transient protection: 6KV/3KA combination wave, as per IEEE

C62.41, line-line and line-ground. 10kV/5kA for non-hazardous models

THD: < 20% **Power Factor:** > 0.9

Dimming: Wireless dimming controls via Dialight

IntelliLED (up to 36k only), DALI 2.0 compatible (up to 36k only) / 0-10VDC

Construction:

Optional:

Housing: A360 Die-cast aluminum

Hardware: 316 stainless steel

Finish: Superior epoxy and polyester

dual coat finish

Lens: Integrated PC Optic/Lens,

Glass Lens Cover, PC Lens Cover

Photometric Information:

CRI: 70 (80 optional)

CCT: 5000K (cool white) 4000K (neutral white)

2700K (warm white) - 80 CRI

Beam pattern: NEMA 4 NEMA 6

NEMA 6 NEMA 7x6 Asymmetric

IES files: Available at www.dialight.com

All values typical unless otherwise stated (tolerance +/- 10%)

Temperature Ratings							
Ambient Temperature T-Code: T4 Ambient Temperature T-Code: T4							
-40°F to +149°F (-40°C to +65°C)	-40°F to +131°F (-40°C to +55°C)						

WARNING - INSTALLATION & SECONDARY RETENTION. Use of any Dialight products without proper installation (including secondary retention / netting) and periodic inspections could cause severe injury or death. Dialight recommends that all installations should use secondary retention / netting (appropriate to the installation environment) where applicable. It is the exclusive responsibility of the contractor, installer and/or end-user to: (a) determine the suitability of the product for its intended application; and, (b) ensure that the product is safely installed (with secondary retention / netting where appropriate) and in compliance with all applicable laws and regulations. To the extent permissible under applicable laws, Dialight disclaims all liability for personal injury and/or other damage resulting from any dislodgment or other dislocation of its products.

^{*}Values based on preliminary data awaiting validation or certification.

ProSite LED Floodlight - UL / CSA

F2 Models

*For Asymmetric beam distribution either a PC or Glass lens cover must be included



Project	Information	Specifi	ications		
Part Number:					
Project:					
-					
Fixture Type:	Date:				
Ordering Information					
F2 Product Series Cert. Lens	Beam CCT & Oper. Lum Dist. CRI Voltage Tyr		- N - N - N - N - N - N - N - N - N - N		
Product Series	CCT & CRI	Controls/Dimming	Termination		
F2 ProSite Floodlight F2 Model	B Cool White 5000K - 70 CRI	D 0-10V / DALI as standard(DALI available up to 36klm models)	U 6mm² Terminal Block - Screw Down*		
	L Neutral White 4000K - 70 CRI	J Dialight IntelliLED	V 4mm² Terminal Block - Push Down		
	W Warm White 2700K - 80 CRI	Wireless Controls 2.4GHz (Available up to 36klm models)	*The 6mm² terminals are only for the incoming power connections. The 6mm² terminals are single		
Certification	*Amber options available	S Receptacle with Shorting Cap	pole and cannot be used for 'through' wiring. The 6mm² terminals are not available for 347-480V models.		
D UL 844	_	(non-hazardous only)			
U UL 1598 / CSA	_				
	Operating Voltage		Finish		
Lens	2 120-277VAC / 120-250VDC	Mounting Options	G Gray (RAL 7040)		
N Integrated PC Optic/Lens Only	5 347-480 VAC	E 316 SS Angled Bracket	Z Bronze (RAL 7022)		
4 PC Lens Cover	- 8 120-277VAC / 120-250VDC 10kV surge (non-hazardous only)	F 316 SS Straight Bracket			
7 Glass Lens Cover	9 347-480 VAC 10kV surge (non-hazardous only)				
Beam Distribution 4 NEMA 4	Lumen Type	Hardware N No Option	Ratteny		
6 NEMA 6	F 30,000 Lumens		N. No Options		
7 NEMA 7x6	H 36,000 Lumens		N No Options		
	40.0001				

DISCLAIMER. All product information provided is, to the best of Dialight's knowledge, accurate as of the date of publication. When ordering, refer to www.dialight.com for current versions of: (a) relevant product data sheets); (b) Dialight terms and conditions of sale; and, (c) the relevant product warranty. To the extent that any contract is deemed formed between Dialight and the purchaser of Dialight products and/or an end-user, versions of documents available at www.dialight.com as at the date of sale shall be the versions incorporated therein. In the event of any discrepancy between this document or information provided at www.dialight.com, the latter shall prevail.

60,000 Lumens

ProSite LED Floodlight - UL / CSA



Industrial - UL 1598 / CSA									
Part Number	Fixture Lumens	Wattage	lm/W	Voltage	ССТ	Lens	Beam Distribution		
36,000lm Models									
F2U-N7B2-HDEN-VGN	37,500	234	160	120-277VAC / 120-250VDC	5000k (cool white)	Integrated PC	NEMA 7x6		
F2U-N6B2-HDEN-VGN	37,500	234	160	120-277VAC / 120-250VDC	5000k (cool white)	Integrated PC	NEMA 6		
F2U-N4B2-HDEN-VGN	37,500	234	160	120-277VAC / 120-250VDC	5000k (cool white)	Integrated PC	NEMA 4		
F2U-N7B5-HDEN-VGN	37,500	241	155	347-480VAC	5000k (cool white)	Integrated PC	NEMA 7x6		
F2U-N6B5-HDEN-VGN	37,500	241	155	347-480VAC	5000k (cool white)	Integrated PC	NEMA 6		
F2U-N4B5-HDEN-VGN	37,500	241	155	347-480VAC	5000k (cool white)	Integrated PC	NEMA 4		
				48,000lm Models					
F2U-N7B8-LDEN-VGN	51,000	346	147	120-277VAC / 120-250VDC	5000k (cool white)	Integrated PC	NEMA 7x6		
F2U-N6B8-LDEN-VGN	51,000	346	147	120-277VAC / 120-250VDC	5000k (cool white)	Integrated PC	NEMA 6		
F2U-N4B8-LDEN-VGN	51,000	346	147	120-277VAC / 120-250VDC	5000k (cool white)	Integrated PC	NEMA 4		
F2U-N7B9-LDEN-VGN	51,000	357	143	347-480VAC	5000k (cool white)	Integrated PC	NEMA 7x6		
F2U-N6B9-LDEN-VGN	51,000	357	143	347-480VAC	5000k (cool white)	Integrated PC	NEMA 6		
F2U-N4B9-LDEN-VGN	51,000	357	143	347-480VAC	5000k (cool white)	Integrated PC	NEMA 4		
				60,000lm Models					
F2U-N7B8-NDEN-VGN	65,000	484	134	120-277VAC / 120-250VDC	5000k (cool white)	Integrated PC	NEMA 7x6		
F2U-N6B8-NDEN-VGN	65,000	484	134	120-277VAC / 120-250VDC	5000k (cool white)	Integrated PC	NEMA 6		
F2U-N4B8-NDEN-VGN	65,000	484	134	120-277VAC / 120-250VDC	5000k (cool white)	Integrated PC	NEMA 4		
F2U-7FB8-NDEN-VGN	60,100	484	124	120-277VAC / 120-250VDC	5000k (cool white)	Glass	Asymmetric		
F2U-N7B9-NDEN-VGN	65,000	499	130	347-480VAC	5000k (cool white)	Integrated PC	NEMA 7x6		
F2U-N6B9-NDEN-VGN	65,000	499	130	347-480VAC	5000k (cool white)	Integrated PC	NEMA 6		
F2U-N4B9-NDEN-VGN	65,000	499	130	347-480VAC	5000k (cool white)	Integrated PC	NEMA 4		
F2U-7FB9-NDEN-VGN	60,100	499	120	347-480VAC	5000k (cool white)	Glass	Asymmetric		

All values typical unless otherwise stated (tolerance +/- 10%).

See ordering information chart for additional options.

Part numbers listed in **bold** are typically available in stock. CCT - For 4000K 70 CRI change 6th character to 'L', for 2700K 80 CRI change 6th character to 'W'. Amber options available. Lens - For glass lens cover change 4th character to '7', for PC lens cover change 4th character to a '4'.

Surge Protection - For 120-277VAC/120-250VDC 10kV surge protection change 7th character to '8', for 347-480VAC 10kV surge protection change 7th character to '9'.

PE Cell - For NEMA PE Cell Receptacle with shorting cap change 9th character to 'S'.

Mounting Bracket - Angled Bracket supplied as standard - for straight bracket change 10th character to 'F'.

WARNING - INSTALLATION & SECONDARY RETENTION. Use of any Dialight products without proper installation (including secondary retention / netting) and periodic inspections could cause severe injury or death. Dialight recommends that all installations should use secondary retention / netting (appropriate to the installation environment) where applicable. It is the exclusive responsibility of the contractor, installer and/or end-user to: (a) determine the suitability of the product for its intended application; and, (b) ensure that the product is safely installed (with secondary retention / netting where appropriate) and in compliance with all applicable laws and regulations. To the extent permissible under applicable laws, Dialight disclaims all liability for personal injury and/or other damage resulting from any dislodgment or other dislocation of its products.

20

ProSite LED Floodlight - UL / CSA



Hazardous - UL 844 CID2, CIID2, CIII									
Part Number	Fixture Lumens	Wattage	lm/W	Voltage	ССТ	Lens	Beam Distribution		
36,000lm Models									
F2D-77B2-HDEN-VGN	35,400	234	151	120-277VAC / 120-250VDC	5000k (cool white)	Glass	NEMA 7x6		
F2D-76B2-HDEN-VGN	35,400	234	151	120-277VAC / 120-250VDC	5000k (cool white)	Glass	NEMA 6		
F2D-74B2-HDEN-VGN	35,400	234	151	120-277VAC / 120-250VDC	5000k (cool white)	Glass	NEMA 4		
F2D-77B5-HDEN-VGN	35,400	241	147	347-480VAC	5000k (cool white)	Glass	NEMA 7x6		
F2D-76B5-HDEN-VGN	35,400	241	147	347-480VAC	5000k (cool white)	Glass	NEMA 6		
F2D-74B5-HDEN-VGN	35,400	241	147	347-480VAC	5000k (cool white)	Glass	NEMA 4		
				48,000lm Models					
F2D-77B2-LDEN-VGN	48,200	346	139	120-277VAC / 120-250VDC	5000k (cool white)	Glass	NEMA 7x6		
F2D-76B2-LDEN-VGN	48,200	346	139	120-277VAC / 120-250VDC	5000k (cool white)	Glass	NEMA 6		
F2D-74B2-LDEN-VGN	48,200	346	139	120-277VAC / 120-250VDC	5000k (cool white)	Glass	NEMA 4		
F2D-77B5-LDEN-VGN	48,200	357	135	347-480VAC	5000k (cool white)	Glass	NEMA 7x6		
F2D-76B5-LDEN-VGN	48,200	357	135	347-480VAC	5000k (cool white)	Glass	NEMA 6		
F2D-74B5-LDEN-VGN	48,200	357	135	347-480VAC	5000k (cool white)	Glass	NEMA 4		
				60,000lm Models					
F2D-77B2-NDEN-VGN	61,400	484	127	120-277VAC / 120-250VDC	5000k (cool white)	Glass	NEMA 7x6		
F2D-76B2-NDEN-VGN	61,400	484	127	120-277VAC / 120-250VDC	5000k (cool white)	Glass	NEMA 6		
F2D-74B2-NDEN-VGN	61,400	484	127	120-277VAC / 120-250VDC	5000k (cool white)	Glass	NEMA 4		
F2D-7FB2-NDEN-VGN	60,100	484	124	120-277VAC / 120-250VDC	5000k (cool white)	Glass	Asymmetric		
F2D-77B5-NDEN-VGN	61,400	499	123	347-480VAC	5000k (cool white)	Glass	NEMA 7x6		
F2D-76B5-NDEN-VGN	61,400	499	123	347-480VAC	5000k (cool white)	Glass	NEMA 6		
F2D-74B5-NDEN-VGN	61,400	499	123	347-480VAC	5000k (cool white)	Glass	NEMA 4		
F2D-7FB5-NDEN-VGN	60,100	499	120	347-480VAC	5000k (cool white)	Glass	Asymmetric		

All values typical unless otherwise stated (tolerance +/- 10%).

See ordering information chart for additional options.

 ${\tt CCT-For}~4000{\tt K}~70~{\tt CRI}~{\tt change}~6{\tt th}~{\tt character}~{\tt to}~{\tt 'L'},~{\tt for}~2700{\tt K}~80~{\tt CRI}~{\tt change}~6{\tt th}~{\tt character}~{\tt to}~{\tt 'W'}.$

Lens - For PC lens cover change 4th character to a '4' (CID2, CIII only).

Mounting Bracket - Angled Bracket supplied as standard - for straight bracket change 10th character to 'F'.

DISCLAIMER. All product information provided is, to the best of Dialight's knowledge, accurate as of the date of publication. When ordering, refer to www.dialight.com for current versions of: (a) relevant product documentation (including the relevant product data sheets); (b) Dialight terms and conditions of sale; and, (c) the relevant product warranty. To the extent that any contract is deemed formed between Dialight and the purchaser of Dialight products and/or an end-user, versions of documents available at www.dialight.com as at the date of sale shall be the versions incorporated therein. In the event of any discrepancy between this document or information provided at www.dialight.com, the latter shall prevail.

Accessories

ProSite LED Floodlight - UL / CSA

Mounting Accessories - Gray



FLX-1TPT-20LG

- Tenon pole topper, 2-3/8" mount
- Kit includes: Tenon topper, pole set screws, and mounting hardware



FLX-1RAB-20LG

- Right angle mounting bracket for 2-3/8" light mount
- Kit includes: Right angle bracket



FLX-2LBH-20LG

- Bull horn for 2 lights, 2-3/8" mount, 21" spacing
- Kit includes: Bull horn, pole set screws

Mounting Accessories - Bronze



FLX-1TPT-20DB

- Tenon pole topper, 2-3/8" mount
- Kit includes: Tenon topper, pole set screws, and mounting hardware



FLX-1RAB-20DB

- Right angle mounting bracket for 2-3/8" light mount
- Kit includes: Right angle bracket



FLX-2LBH-20DB

- Bull horn for 2 lights, 2-3/8" mount, 21" spacing
- Kit includes: Bull horn, pole set screws



FLX-3LBH-20DB

- Bull horn for 3 lights, 2-3/8" mount, 21" spacing
- Kit includes: Bull horn, pole set screws



FLX-3RPA-20DB FLX-4RPA-20DB

- Reducer for 3" or 4" OD round pole top to 2-3/8" light mount
- Kit includes: Reducer pole set screws



FLX-4SPA-20DB FLX-5SPA-20DB FLX-6SPA-20DB

- Internal tenon adapter for 4", 5" or 6" square pole top to 2-3/8" light mount
- Kit includes: Adapter

Mounting accessories shown above are painted steel construction.

Accessories



F1NVISOR

• F1 visor NEMA optics



F2NVISOR

F2 visor NEMA optics



F2AVISOR

F2 visor asymmetric optics



H6XCAB72

- 72" stainless steel safety rope
- Kit includes: (1) cable **H6XCAB60**²
- 60" stainless steel safety rope
- Kit includes: (1) cable



F1SPIKES F2SPIKES

• Bird spikes



FLWG

- Wire guard
- Kit includes (1) assembly

DISCLAIMER. All product information provided is, to the best of Dialight's knowledge, accurate as of the date of publication. When ordering, refer to www.dialight.com for current versions of: (a) relevant product data sheets); (b) Dialight terms and conditions of sale; and, (c) the relevant product warranty. To the extent that any contract is deemed formed between Dialight and the purchaser of Dialight products and/or an end-user, versions of documents available at www.dialight.com as at the date of sale shall be the versions incorporated therein. In the event of any discrepancy between this document or information provided at www.dialight.com, the latter shall prevail.

¹Brackets and adapters require the tenon pole topper (FLX-1TPT-20DB/LG) to mount floodlight. Tenon pole topper sold separately.

²F1 models require 1 cable per unit. F2 models require 2 cables per unit.

Accessories & Beam Distribution

ProSite LED Floodlight - UL / CSA

Replacements



SLPC01R

- Photocell, 105-305 VAC SLPC02R
- Photocell, 312-382 VAC SLPC03R
- Photocell, 432-528 VAC



FLWIRELESS

Wireless controls card



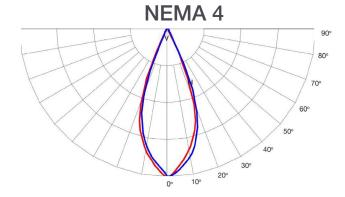
FLGLASSLG

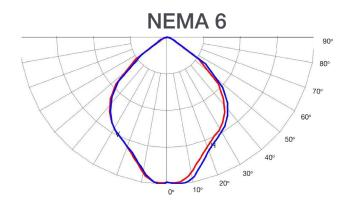
- Glass lens, grey FLGLASSLZ
- Glass lens, bronze FLPCLG
- Polycarb lens, grey **FLPCLZ**
- Polycarb lens, bronze
- Kit includes (1) assembly

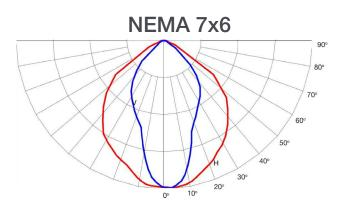


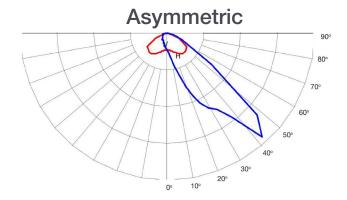
FL10KV277

- 10kV surge protection 100-277V
- FL10KV480
- 10kV surge protection 347-480V









DISCLAIMER. All product information provided is, to the best of Dialight's knowledge, accurate as of the date of publication. When ordering, refer to www.dialight.com for current versions of: (a) relevant product data sheets); (b) Dialight terms and conditions of sale; and, (c) the relevant product warranty. To the extent that any contract is deemed formed between Dialight and the purchaser of Dialight products and/or an end-user, versions of documents available at www.dialight.com as at the date of sale shall be the versions incorporated therein. In the event of any discrepancy between this document or information provided at www.dialight.com, the latter shall prevail.

Reliant™ LED High Bay

100-277 VAC, 347-480 VAC

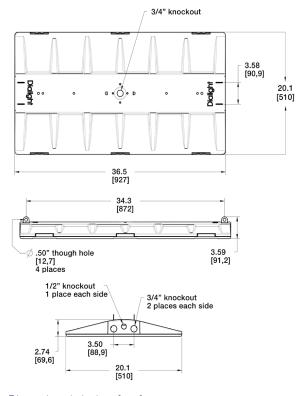


Certifications & Ratings

- UL 1598
- UL 8750
- CSA C22.2 No. 250.0
- Damp location
- L90 rated for >100,000 hours @ 25°C
- DLC Standard & Premium
- Title 24 compliant

Features & Benefits

- 10 year warranty
- Up to 160 lm/W
- 10% up-light accessory available (most models)
- Modular configuration
- Field replaceable parts available
- Controls enabled



Dimensions in inches [mm]

Mechanical Information:

Fixture weight:

Single unit: 18 lb* (polycarbonate, 120 VAC version)
Tandem unit: 41 lb* (polycarbonate, 120 VAC version)

*Base models only - does not include add on accessories (surge, battery backup, sensor) - estimated additional 3 lb

Mounting:

Mounting: Cable/chain

Pendant mount kit available (see mounting

accessories section on page 17)

Mounting tabs: 2 per side

Cable entries: 3/4" knockout - 2 per side, 1 top

1/2" knockout - 1 per side

Wiring: 8" of flying leads within wiring cavity

Materials:

Housing: Halogen free polycarbonate

Lens: Tempered glass, polycarbonate or acrylic

Mounting tabs: 304 stainless steel

Fixture color: Grey

Consult factory for additional color options

Electrical Specifications:

Operating voltage: 100-277 VAC

347-480 VAC

Operating temperature: -40°F to +131°F (-40°C to +55°C)

Battery backup*: +50°F to +95°F (10°C to +35°C)

*Battery backup model ONLY available with 100-277 VAC models

Total system power

consumption: See table

EMC: FCC Title 47, Subpart B, Section 15,

Class A

Transient protection:

100-277 VAC: 6kV (10kV optional)

347-480 VAC: 10kV

THD: <20%

Power factor: >0.9

Variable dimming: 0-10 VDC

Dimming range: 100%-5%

Photometric Information:

CRI: 80

Consult factory for more options available

CCT: 5000K (cool white)

4000K (neutral white)

Consult factory for more options available

All values typical unless otherwise stated (tolerance +/- 10%)

WARNING - INSTALLATION & SECONDARY RETENTION. Use of any Dialight products without proper installation (including secondary retention / netting) and periodic inspections could cause severe injury or death. Dialight recommends that all installations should use secondary retention / netting (appropriate to the installation environment) where applicable. It is the exclusive responsibility of the contractor, installer and/or end-user to: (a) determine the suitability of the product for its intended application; and, (b) ensure that the product is safely installed (with secondary retention / netting where appropriate) and in compliance with all applicable laws and regulations. To the extent permissible under applicable laws, Dialight disclaims all liability for personal injury and/or other damage resulting from any dislodgment or other dislocation of its products.

Reliant™ LED High Bay - 100-277 VAC, 347-480 VAC



Most Popular Variants (consult factory for other options)									
Part Number	Form Factor	Fixture Lumens	Wattage	lm/W	Lens	Beam Distribution	Controls		
100-277 VAC Models									
RHU-5MC2-CDCN-NGN	Single	16,200	123	132	Diffused Polycarbonate	Medium	Dimming		
RHU-5MC2-CGCN-NGN	Single	16,200	123	132	Diffused Polycarbonate	Medium	Occupancy Sensor		
RHU-7MC2-CDCN-NGN	Single	18,000	123	146	Tempered Glass	Medium	Dimming		
RHU-7MC2-CGCN-NGN	Single	18,000	123	146	Tempered Glass	Medium	Occupancy Sensor		
RHU-5MC2-EDCN-NGN	Single	21,100	163	129	Diffused Polycarbonate	Medium	Dimming		
RHU-7MC2-EDCN-NGN	Single	23,520	163	144	Tempered Glass	Medium	Dimming		
RHU-5MC2-FDCN-NGN	Single	26,400	199	133	Diffused Polycarbonate	Medium	Dimming		
RHU-7AC2-FDCN-NGN	Single	29,400	199	148	Tempered Glass	Aisle	Dimming		
RHU-7MC2-FDCN-NGN	Single	29,400	199	148	Tempered Glass	Medium	Dimming		
RHU-7MC2-FGCN-NGN	Single	29,400	199	148	Tempered Glass	Medium	Occupancy Sensor		
RHU-5MC2-HDCN-NGN	Single	31,500	239	132	Diffused Polycarbonate	Medium	Dimming		
RHU-7MC2-HDCN-NGN	Single	34,500	239	144	Tempered Glass	Medium	Dimming		
RHU-7MC2-LDEN-NGN	Tandem Side By Side	47,000	325	145	Tempered Glass	Medium	Dimming		
RHU-7MC2-LDDN-NGN	Tandem End To End	47,000	325	145	Tempered Glass	Medium	Dimming		
RHU-7MC2-NDEN-NGN	Tandem Side By Side	58,800	398	148	Tempered Glass	Medium	Dimming		
RHU-7MC2-NDDN-NGN	Tandem End To End	58,800	398	148	Tempered Glass	Medium	Dimming		
RHU-7MC2-RDEN-NGN	Tandem Side By Side	69,000	478	144	Tempered Glass	Medium	Dimming		
		100-277	VAC Batte	ry Backup	Models				
RHU-7MC2-CDCN-NGF	Single	18,000	123	146	Tempered Glass	Medium	Dimming		
RHU-7MC2-FDCN-NGF	Single	29,400	199	148	Tempered Glass	Medium	Dimming		
		ı	347-480 VA	C Models	*	Y			
RHU-5MC9-CDCN-NGN	Single	16,200	125	130	Diffused Polycarbonate	Medium	Dimming		
RHU-7MC9-EDCN-NGN	Single	23,500	166	142	Tempered Glass	Medium	Dimming		
RHU-5MC9-FDCN-NGN	Single	26,400	203	130	Diffused Polycarbonate	Medium	Dimming		
RHU-7MC9-FDCN-NGN	Single	29,400	203	145	Tempered Glass	Medium	Dimming		
RHU-7MC9-HDCN-NGN	Single	34,550	244	142	Tempered Glass	Medium	Dimming		
RHU-7MC9-LDEN-NGN	Tandem Side By Side	47,000	331	142	Tempered Glass	Medium	Dimming		
RHU-7MC9-NDEN-NGN	Tandem Side By Side	58,800	406	145	Tempered Glass	Medium	Dimming		
RHU-7MC9-RDEN-NGN	Tandem Side By Side	69,100	487	142	Tempered Glass	Medium	Dimming		
RHU-7MC9-RDDN-NGN	Tandem End To End	69,100	487	142	Tempered Glass	Medium	Dimming		

All values typical unless otherwise stated (tolerance +/- 10%)

DISCLAIMER. All product information provided is, to the best of Dialight's knowledge, accurate as of the date of publication. When ordering, refer to www.dialight.com for current versions of: (a) relevant product documentation (including the relevant product data sheets); (b) Dialight terms and conditions of sale; and, (c) the relevant product warranty. To the extent that any contract is deemed formed between Dialight and the purchaser of Dialight products and/or an end-user, versions of documents available at www.dialight.com as at the date of sale shall be the versions incorporated therein. In the event of any discrepancy between this document or information provided at www.dialight.com, the latter shall prevail.

^{*480} VAC models NOT available with Battery Backup

Reliant™ LED High Bay - 100-277 VAC, 347-480 VAC



Project: Fixture Type: Date: Project:	Project	Information	Specific	cations
Product Code Product Code Product Code RH Reliant High Bay A Asia Distribution with 10% Up-light (Factory Installed) Up-light (Facto	Part Number:			
Product Code	Project:			
Product Code	Floject.			
Product Code	Fixture Type:	Date:		
Product Cert. Lans Beam Coff & Oper Lumen Controls Configuration HW Access. Finish Battery	Ordering Information			
Product Code Beam Distribution Lumen Type Hardware Accessories RH Reliant M High Bay A Aisle M Medium Beam Distribution with 10% Up-Light (Factory Installed) Up	RH - U			- N - G -
Product Code Beam Distribution Lumen Type Hardware Accessories RH Reliant M High Bay A Aisle M Medium Beam Distribution with 10% Up-Light (Factory Installed) Up				
Product Code Beam Distribution Lumen Type Hardware Accessories RH Reliant™ High Bay A Aisle C 18,000 Lumens N No Cord M Medium E 23,500 Lumens 2 6' 18-3 STOOW Power Cord P Aisle Distribution with 10% Up-Light (Factory Installed) F 29,400 Lumens 3 12' 18-3 STOOW Power Cord U UL 1598, CSA *Field installable up-light accessory available L 47,000 Lumens Electrical Accessories U UL 1598, CSA *Field installable up-light accessory available L 47,000 Lumens Electrical Accessories U UL 1598, CSA *Cottactl Cottactl N 58,800 Lumens N No Option Electrical Accessories N No Option Polycarbonate Clear N Neutral White 4000K - 80 CRI D Dimming (0-10V) G Gray 4 Polycarbonate - Diffused Polycarbonate - Diffused Operating Voltage D Dimming (0-10V) G Gray 7 Tempered Glass - Clear Operating Voltage Electrical Accessories Electrical Accessories 8 100-277 VAC, 6kV Surge Protection G Cocupancy Sensor, Bluetooth FSP-3xt J IntelliLED™ Wireless Controls Finish 7 Tempered Glass - Clear Operating Voltage Configu	Cert	The second secon		Finish Battery
RH Reliant™ High Bay	Code Material	Dist. CHI Voltage Typ	pe - Access.	Access.
M Medium	Product Code	Beam Distribution	Lumen Type	Hardware Accessories
P	RH Reliant™ High Bay	A Aisle	C 18,000 Lumens	N No Cord
Up-Light (Factory Installed)		M Medium	E 23,500 Lumens	2 6' 18-3 STOOW Power Cord
Certification Q Medium Distribution with 10% Up-Light (Factory Installed) Tandem Models L 47,000 Lumens L 47,000 Lumens N 58,800 Lumens N No Option R 69,100 Lumens CCT & CRI C Cool White 5000K - 80 CRI N Neutral White 4000K - 80 CRI Polycarbonate - Clear Polycarbonate - Diffused Tempered Glass - Clear Operating Voltage 2 100-277 VAC, 6kV Surge Protection 8 100-277 VAC, 10kV Surge Protection 9 347-480 VAC, 10kV Surge Protection 9 347-480 VAC, 10kV Surge Protection 9 347-480 VAC, 10kV Surge Protection Pried installable up-light accessory available L 47,000 Lumens N No Option N No Option Finish Controls Finish G Gray F Standard Battery Backup - 5W 120-277 VAC Fixtures ONLY G Single D Tandem End to End N No Option			F 29,400 Lumens	3 12' 18-3 STOOW Power Cord
Certification Up-Light (Factory Installed) Tandem Models U UL 1598, CSA *Field installable up-light accessory available L 47,000 Lumens Electrical Accessories N 58,800 Lumens N No Option R 69,100 Lumens N No Option 2 Acrylic - Clear N Neutral White 4000K - 80 CRI Controls Finish 4 Polycarbonate - Clear N Neutral White 4000K - 80 CRI D Dimming (0-10V) G Gray 5 Polycarbonate - Diffused J IntelliLED™ Wireless Controls 7 Tempered Glass - Clear Operating Voltage Battery 2 100-277 VAC, 6kV Surge Protection 6kV Surge Protection Configuration F Standard Battery Backup - 5W 120-277 VAC Fixtures ONLY 10kV Surge Protection Q Single Battery Backup - 10W 120-277 VAC Fixtures ONLY N No Option			H 34,600 Lumens	
Cott Section Note	Certification		Tandem Models	
CCT & CRI C Cool White 5000K - 80 CRI A Acrylic - Clear Polycarbonate - Clear Polycarbonate - Diffused Tempered Glass - Clear 1 100-277 VAC, 6kV Surge Protection 1 10kV Surge Protection 1 347-480 VAC, 10kV Surge Protection 2 347-480 VAC, 10kV Surge Protection 1 2 69,100 Lumens Controls Controls Finish Controls Finish Controls Finish Controls Finish Controls Finish D Dimming (0-10V) G Gray Finish D Dimming (0-10V) F Standard Battery Backup - 5W 120-277 VAC Fixtures ONLY F Standard Battery Backup - 5W 120-277 VAC Fixtures ONLY Tandem End to End N No Option	U UL 1598, CSA	* Field installable up-light accessory available	L 47,000 Lumens	Electrical Accessories
Lens MaterialCCT & CRI2 Acrylic - ClearN Neutral White 4000K - 80 CRID Dimming (0-10V)G Gray4 Polycarbonate - ClearG Occupancy Sensor, Bluetooth FSP-3x15 Polycarbonate - DiffusedJ IntelliLED™ Wireless Controls7 Tempered Glass - Clear2 100-277 VAC, 6kV Surge ProtectionBattery8 100-277 VAC, 10kV Surge ProtectionConfigurationF Standard Battery Backup - 5W 120-277 VAC Fixtures ONLY9 347-480 VAC 10kV Surge ProtectionC SingleBattery Backup - 10W 120-277 VAC Fixtures ONLYD Tandem End to EndN No Option		_	N 58,800 Lumens	N No Option
Lens Material C Cool White 5000K - 80 CRI N Neutral White 4000K - 80 CRI D Dimming (0-10V) G Gray G Occupancy Sensor, Bluetooth FSP-3x1 J IntelliLED™ Wireless Controls Pattery Tempered Glass - Clear Operating Voltage 2 100-277 VAC, 6kV Surge Protection 8 100-277 VAC, 10kV Surge Protection 8 100-277 VAC, 10kV Surge Protection 9 347-480 VAC 10kV Surge Protection D Tandem End to End Pinish Controls Finish D Dimming (0-10V) G Gray F Standard Battery Backup - 5W 120-277 VAC Fixtures ONLY N No Option			R 69,100 Lumens	
2 Acrylic - Clear 4 Polycarbonate - Clear 5 Polycarbonate - Diffused 7 Tempered Glass - Clear 2 100-277 VAC, 6kV Surge Protection 8 100-277 VAC, 10kV Surge Protection 9 347-480 VAC, 10kV Surge Protection 9 347-480 VAC, 10kV Surge Protection Polycarbonate - Clear Configuration C Single D Dimming (0-10V) G Gray G Occupancy Sensor, Bluetooth FSP-3x1 J IntelliLED™ Wireless Controls Finish G Gray Finish C Gray Finish C Gray F Standard Battery 120-277 VAC Fixtures ONLY 120-277 VAC Fixtures ONLY N No Option		CCT & CRI		
D Dimming (0-10V) G Gray 4 Polycarbonate - Clear 5 Polycarbonate - Diffused 7 Tempered Glass - Clear 2 100-277 VAC, 6kV Surge Protection 8 100-277 VAC, 6kV Surge Protection 8 100-277 VAC, 10kV Surge Protection 9 347-480 VAC 10kV Surge Protection 9 347-480 VAC 10kV Surge Protection 9 10kV Surge Protection D Tandem End to End Occupancy Sensor, Bluetooth FSP-3x1 J IntelliLED™ Wireless Controls Battery F Standard Battery Backup - 5W 120-277 VAC Fixtures ONLY G Battery Backup - 10W 120-277 VAC Fixtures ONLY N No Option	Lens Material	C Cool White 5000K - 80 CRI	Controls	Finish
5 Polycarbonate - Diffused 7 Tempered Glass - Clear 2 100-277 VAC, 6kV Surge Protection 8 100-277 VAC, 10kV Surge Protection 9 347-480 VAC 10kV Surge Protection 0 Tandem End to End	2 Acrylic - Clear	N Neutral White 4000K - 80 CRI	D Dimming (0-10V)	G Gray
7 Tempered Glass - Clear 2 100-277 VAC, 6kV Surge Protection 8 100-277 VAC, 10kV Surge Protection 9 347-480 VAC 10kV Surge Protection D Tandem End to End Pattery Battery F Standard Battery Backup - 5W 120-277 VAC Fixtures ONLY G Battery Backup - 10W 120-277 VAC Fixtures ONLY N No Option	4 Polycarbonate - Clear		G Occupancy Sensor, Bluetooth FSP-3x1	
2 100-277 VAC, 6kV Surge Protection 8 100-277 VAC, 10kV Surge Protection 9 347-480 VAC 10kV Surge Protection 9 Tandem End to End 10kV Surge Protection 10kV Surge	5 Polycarbonate - Diffused		J IntelliLED™ Wireless Controls	
100-277 VAC, 6kV Surge Protection F Standard Battery Backup - 5W 120-277 VAC Fixtures ONLY 120-277 V	7 Tempered Glass - Clear	Operating Voltage		Battana
8 100-277 VAC, 10kV Surge Protection Configuration 120-277 VAC Fixtures ONLY 9 347-480 VAC 10kV Surge Protection C Single G Battery Backup - 10W 120-277 VAC Fixtures ONLY 10kV Surge Protection D Tandem End to End N No Option		•		
10kV Surge Protection 9 347-480 VAC 10kV Surge Protection C Single C Single G Battery Backup - 10W 120-277 VAC Fixtures ONLY N No Option			Configuration	
9 347-480 VAC 10kV Surge Protection D Tandem End to End N No Option		10kV Surge Protection		
in the Option				
E landon side by side				N No Option

DISCLAIMER. All product information provided is, to the best of Dialight's knowledge, accurate as of the date of publication. When ordering, refer to www.dialight.com for current versions of: (a) relevant product documentation (including the relevant product data sheets); (b) Dialight terms and conditions of sale; and, (c) the relevant product warranty. To the extent that any contract is deemed formed between Dialight and the purchaser of Dialight products and/or an end-user, versions of documents available at www.dialight.com as at the date of sale shall be the versions incorporated therein. In the event of any discrepancy between this document or information provided at www.dialight.com, the latter shall prevail.

1) Lumen type based on using a glass lens, medium optic, cool white, 80 CRI. See tables for lumens when changing options.

2) For Lumen types L, N, R, use Mounting Option D - Tandem End to End or E - Tandem Side by Side.

3) Hardware accessories not available on battery back-up models.

Mounting Accessories



RH-MCAB-5 (6' option) RH-MCAB-10 (10' option) RH-MCAB-15 (16' option) RH-MCAB-20 (22' option)

- · Wire rope hanging kit
- Includes electro-galvanized 2mm steel looped end wires (2x), wire locking devices (2x) & v-hangers (2x)



RH-CHAIN-3 (3' option) RH-CHAIN-4 (4' option) RH-CHAIN-6 (6' option)

- · Jack chain hanging kit
- Includes #12 steel chains (2x), s-hooks (4x), and v-hangers (2x)
- For use with single configured models only



RH-PENDANT-BRKT

- 34" NPT pendant mount kit
- Includes low copper A360 aluminum die cast adapter and hardware
- For use with single configured models only



RH-YCAB-5 (6' option) RH-YCAB-10 (10' option) RH-YCAB-20 (22' option)

- · Wire rope hanging kit
- Includes electro-galvanized 2mm steel y-hook wires (2x) and wire locking devices (2x)




RH-VHANGER

304 stainless steel v-hangers (2x)



HBXCAB48

• 48" long stainless steel safety securing wire rope (2x)



RH-TANBRKT-SBS

- · Side-by-side tandem kit
- Includes 304 stainless steel brackets, hardware, and wire harnesses



RH-TANBRKT-E2E

- · End-to-end tandem kit
- Includes 304 stainless steel brackets, hardware, and wire harnesses

Additional Accessories

For use as replacement parts or for field customized projects.



RH-WIRELESS-1

- IntelliLED wireless control kit
- 2x required for tandem models



RH-WS-OCC-301

- WattStopper FSP-301 PIR occupancy sensor kit
- Bluetooth adjustable via Legrand app
- Time delay: 5 min-30 min.; default 15 minute
- Maximum coverage 100' diameter from 40' height
- For use wth 36K+Uplight and 72K+Uplight models only



RH-UPL-CWC (CW) RH-UPL-NWC (NW)

- Direct up-lighting kit set of 2
- For use with 30K, 36K, 60K, 72K models



RH-UPL-CWB (CW) RH-UPL-NWB (NW)

- Direct up-lighting kit set of 2
- · For use with 18k, 24k, 48K models



RH-10KV-277

- 100-277 VAC Littelfuse LSP10 surge protection kit RH-10KV-480
- 347-480 VAC Littelfuse LSP10 surge protection kit



RH-EBU-800

- 5W battery backup kit (~800 lumens)
- Fulham FHSCP-UNV-10P-L-SD driver

Battery Backup Accessories (100-277 VAC Models ONLY)

Fulham FHSBATL3-1.5-SD battery pack

RH-EBU-1500

- 10W battery backup kit (~1,500 lumens)
- Fulham FHSCP-UNV-10P-L-SD driver
- Fulham FHSBATL3-3-SD battery pack

NOT for use with 480V fixtures Factory installed power cord is not available with Battery Back-up option



DISCLAIMER. All product information provided is, to the best of Dialight's knowledge, accurate as of the date of publication. When ordering, refer to www.dialight.com for current versions of: (a) relevant product documentation (including the relevant product data sheets); (b) Dialight terms and conditions of sale; and, (c) the relevant product warranty. To the extent that any contract is deemed formed between Dialight and the purchaser of Dialight products and/or an end-user, versions of documents available at www.dialight.com as at the date of sale shall be the versions incorporated therein. In the event of any discrepancy between this document or information provided at www.dialight.com, the latter shall prevail.

Vigilant® Ultra-Efficient LED High Bay - UL / CSA

Technical Information

Corded Model



Mechanical Information:

Fixture weight:

18 lbs (8.16kg)

Shipping weight:

24 lbs (10.8kg)

Mounting:

3/4" NPT - top Various Kits

Power Cord:

10' 18 AWG STOOW / SOOW

Patent pending

Integrated Wiring Box Model



Mechanical Information:

Fixture weight:

20 lbs (9 kg)

Shipping weight:

26 lbs (12 kg)

Mounting:

3/4" NPT or Hook

Wiring Box Cable Entries:

(2x) 3/4" NPT



Certifications & Ratings:

10 year warranty

UL 1598/A CSA C22.2 No. 250.0-08

UL 8750 NEMA 4X

IP66/67 L70 rated for >150,000 hours

Variable Dimming:

Variable Dimming Control: 0-10 VDC

Dimming Range: 10 VDC = 100% light output

0 VDC = <10% light output

Electrical Specifications:

Operating Voltage: 100-277 VAC, 120-250 VDC

347-480 VAC

Total system power

consumption: See table

Operating Temp: -40°F to +149°F (-40°C to+65°C)

Harmonics: IEC 61000-3-2 Class C

Noise requirement /EMC: FCC Title 47, Subpart B, Section

15, class A device. RF Immunity;

10V/m, 80MHz-1GHz

Transient protection: 100-277 VAC models tested to

withstand up to 8kV/4kA per IEEE

C62.41.

347-480 VAC models

tested to withstand up to 6kV/3kA

per IEEE C62.41

THD: <20%

Power Factor: >0.9

Fusing: Internal

Construction:

Housing: Copper free aluminum

Finish: Superior dual coat finish

Sealed polyester topcoat

Chemical-resistant epoxy primer

Lens: See table

Photometric Information:

CRI: 80, 70

CCT: 5000K (cool white)

4000K (neutral white)

All values typical unless otherwise stated (tolerance +/- 10%)

WARNING - INSTALLATION & SECONDARY RETENTION. Use of any Dialight products without proper installation (including secondary retention / netting) and periodic inspections could cause severe injury or death. Dialight recommends that all installations should use secondary retention / netting (appropriate to the installation environment) where applicable. It is the exclusive responsibility of the contractor, installer and/or end-user to: (a) determine the suitability of the product for its intended application; and, (b) ensure that the product is safely installed (with secondary retention / netting where appropriate) and in compliance with all applicable laws and regulations. To the extent permissible under applicable laws, Dialight disclaims all liability for personal injury and/or other damage resulting from any dislodgment or other dislocation of its products.

Specifications

Power

Cable

Elect.

Access.

Coatings

No Option

Mounting

Options

Vigilant® Ultra-Efficient LED High Bay - UL / CSA

Ordering Information

Project Information

Lens

Material

Beam

CCT &

Part Number:				
Project:				
Fixture Type:	Date:			
Ordering Informat	ion			
V - U]] - 🔲 - 🔲 -	 - N -	G - N

Oper.

Voltage Voltage

Lumen

Type

Controls

Product Code	CCT & CRI	Controls	Electrical Accessories*
V Vigilant® Ultra-Efficient	B Cool White 5000K - 70 CRI	D Continuous Dimming	N No Plug
	C Cool White 5000K - 80 CRI	J IntelliLED Wireless	*Cord & plug options available upon request
Junction Box	L Neutral White 4000K - 70 CRI	N No Option	
C Wiring Box	N Neutral White 4000K - 80 CRI	Q Microwave Occupancy Sensor 40'2	
E No Junction Box	_		
	Operating Voltage		Coatings
Certification	2 100-277 VAC / 120-250 VDC	_	
U UL 1598/A, CSA, NOM	5 347-480 VAC	Mounting Options	G Gray (RAL 7040)
		H Hook	
Lens Material	_ Lumen Type ¹	N 3/4" NPT	
4 Polycarbonate - Clear	- A 12,100 Lumens	P Secondary Retention Bracket	
7 Tempered Glass - Clear	- B 15,000 Lumens	_	
L Polycarbonate Dome - Diffused	C 19,100 Lumens	_	Option
		_	N No Option
Beam Distribution	E 26,300 Lumens	Power Cable	
E Aisle	F 30,900 Lumens	N No Cord (Wiring Box only)	_
M Medium	H 35,700 Lumens	W 10' [3 meter] Power Cable	_
IVI IVIGUIUITI	 J 41,300 Lumens 	AA LO TO LUCTOLI LOMOL CADIO	

Notes

High Efficacy Round

Product

Code

Junction


Cert.

- 1) Lumen type based on using a glass lens, round optic, 70 CRI. See page 14 for output of other options.
- 2) Occupancy Sensor models are dry locations only and are IP6X rated with a -20°C to +65°C ambient temperature range.

DISCLAIMER. All product information provided is, to the best of Dialight's knowledge, accurate as of the date of publication. When ordering, refer to www.dialight.com for current versions of: (a) relevant product documentation (including the relevant product data sheets); (b) Dialight terms and conditions of sale; and, (c) the relevant product warranty. To the extent that any contract is deemed formed between Dialight and the purchaser of Dialight products and/or an end-user, versions of documents available at www.dialight.com as at the date of sale shall be the versions incorporated therein. In the event of any discrepancy between this document or information provided at www.dialight.com, the latter shall prevail.

Vigilant® Ultra-Efficient LED High Bay - UL / CSA

Ordering Information - Corded Model



		(Corded N	Model - 3/4" Co	onduit - 100-277 V	AC / 120-250 VDC			
Part Number	Lumens	Wattage	lm/W	CCT, CRI	Lens	Beam Distribution	Hardware Options	Wiring	
VEU-7NC2-JNNW-NGN	38,200	230	166	CW, 80CRI	Glass	Narrow	Pendant 3/4" NPT	10' Power Cable	
VEU-7MC2-JNNW-NGN	37,400	230	163	CW, 80CRI	Glass	Medium	Pendant 3/4" NPT	10' Power Cable	
VEU-7MC2-HNNW-NGN	32,300	195	166	CW, 80CRI	Glass	Medium	Pendant 3/4" NPT	10' Power Cable	
VEU-7MC2-FNNW-NGN	28,000	165	170	CW, 80CRI	Glass	Medium	Pendant 3/4" NPT	10' Power Cable	
VEU-7MC2-ENNW-NGN	23,800	140	170	CW, 80CRI	Glass	Medium	Pendant 3/4" NPT	10' Power Cable	
Corded Model - 3/4" Conduit - 347-480 VAC									
VEU-7NC5-JNNW-NGN	38,200	230	166	CW, 80CRI	Glass	Narrow	Pendant 3/4" NPT	10' Power Cable	
VEU-7MC5-JNNW-NGN	37,400	230	163	CW, 80CRI	Glass	Medium	Pendant 3/4" NPT	10' Power Cable	
VEU-7MC5-HNNW-NGN	32,300	195	166	CW, 80CRI	Glass	Medium	Pendant 3/4" NPT	10' Power Cable	
VEU-7MC5-FNNW-NGN	28,000	165	170	CW, 80CRI	Glass	Medium	Pendant 3/4" NPT	10' Power Cabl	
VEU-7MC5-ENNW-NGN	23,800	140	170	CW, 80CRI	Glass	Medium	Pendant 3/4" NPT	10' Power Cabl	
		Inte	grated W	iring Box Mod	lel - Hook - 100-27	7 VAC / 120-250 VD	С		
VCU-7NC2-JDHN-NGN	38,200	230	166	CW, 80CRI	Glass	Narrow	Hook	Wiring Box	
VCU-7MC2-JDHN-NGN	37,400	230	163	CW, 80CRI	Glass	Medium	Hook	Wiring Box	
VCU-7MC2-HDHN-NGN	32,300	195	166	CW, 80CRI	Glass	Medium	Hook	Wiring Box	
VCU-7MC2-FDHN-NGN	28,000	165	170	CW, 80CRI	Glass	Medium	Hook	Wiring Box	
VCU-7MC2-EDHN-NGN	23,800	140	170	CW, 80CRI	Glass	Medium	Hook	Wiring Box	
			Integ	rated Wiring B	Box Model - Hook -	347-480 VAC			
VCU-7NC5-JDHN-NGN	38,200	230	166	CW, 80CRI	Glass	Narrow	Hook	Wiring Box	
VCU-7MC5-JDHN-NGN	37,400	230	163	CW, 80CRI	Glass	Medium	Hook	Wiring Box	
VCU-7MC5-HDHN-NGN	32,300	195	166	CW, 80CRI	Glass	Medium	Hook	Wiring Box	
VCU-7MC5-FDHN-NGN	28,000	165	170	CW, 80CRI	Glass	Medium	Hook	Wiring Box	
VCU-7MC5-EDHN-NGN	23,800	140	170	CW, 80CRI	Glass	Medium	Hook	Wiring Box	

All values typical unless otherwise stated (tolerance +/- 10%)

WARNING - INSTALLATION & SECONDARY RETENTION. Use of any Dialight products without proper installation (including secondary retention / netting) and periodic inspections could cause severe injury or death. Dialight recommends that all installations should use secondary retention / netting (appropriate to the installation environment) where applicable. It is the exclusive responsibility of the contractor, installer and/or end-user to: (a) determine the suitability of the product for its intended application; and, (b) ensure that the product is safely installed (with secondary retention / netting where appropriate) and in compliance with all applicable laws and regulations. To the extent permissible under applicable laws, Dialight disclaims all liability for personal injury and/or other damage resulting from any dislodgment or other dislocation of its products.

Vigilant® Ultra-Efficient LED Low Bay - UL / CSA

Technical Information

Corded Model



Mechanical Information:

Fixture weight:

18 lbs (8.16kg)

Shipping weight:

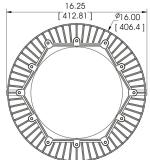
24 lbs (10.8kg)

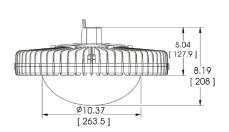
Mounting:

3/4" NPT - top Various Kits

Power Cord:

10' 18 AWG STOOW/SOOW





Integrated Wiring Box Model



Mechanical Information:

Fixture weight:

20 lbs (9 kg)

Shipping weight:

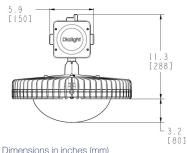
26 lbs (12 kg)

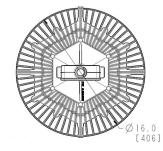
Mounting:

3/4" NPT or Hook Various Kits

Wiring Box Cable Entries:

(2x) 3/4" NPT





Certifications & Ratings:

10 year warranty

UL 1598/A CSA C22.2 No. 250.0-08

UL 8750 NEMA 4X

IP66/67 L70 rated for >150,000 hours

Variable Dimming:

Variable Dimming Control: 0-10 VDC

Dimming Range: 10 VDC = 100% light output

0 VDC = <10% light output

Occupancy Sensor:

Mounting Height: Up to 40ft Ingress Protection: IP6X

Electrical Specifications:

Operating Voltage: 100-277 VAC (120-250 VDC)

347-480 VAC

Total system power

consumption: See table

Operating Temp: -40°F to +149°F (-40°C to+65°C)

Harmonics: IEC 61000-3-2 Class C

Noise requirement /EMC: FCC Title 47, Subpart B, Section

15, class A device. RF Immunity;

10V/m, 80MHz-1GHz

Transient protection: 100-277 VAC models tested to

withstand up to 8kV/4kA per IEEE

C62.41

347-480VAC models tested to withstand up to 6kV/3kA per IEEE

C62.41

THD: 6k-18k lm models: <20%

Power Factor: >0.9

Fusing: Internal

Construction:

Housing: Copper free aluminum

Finish: Superior dual coat finish

Sealed polyester topcoat Chemical-resistant epoxy primer

Опотпоа тозізіані ороху ріппо

Lens: See table

Photometric Information:

CRI: 80

CCT: 5000K (cool white)

4000K (neutral white)

All values typical unless otherwise stated (tolerance +/- 10%)

DISCLAIMER. All product information provided is, to the best of Dialight's knowledge, accurate as of the date of publication. When ordering, refer to www.dialight.com for current versions of: (a) relevant product documentation (including the relevant product data sheets); (b) Dialight terms and conditions of sale; and, (c) the relevant product warranty. To the extent that any contract is deemed formed between Dialight and the purchaser of Dialight products and/or an end-user, versions of documents available at www.dialight.com as at the date of sale shall be the versions incorporated therein. In the event of any discrepancy between this document or information provided at www.dialight.com, the latter shall prevail.

Vigilant® Ultra-Efficient LED Low Bay - UL / CSA

Ordering Information

Proje	ct Informati	on	Specifications
Part Number:			
Project:			
Fixture Type:		Date:	

Ordering Information

V	- U	- U - U	- -	·	- -			- N	- G -	N
Product Code	Junction Gert.	Lens Beam CCT & Material Dist. CRI	Oper. Voltage	Lumen Type	Controls	Mounting Options	Power Cable	Elect. Access.	Coatings	No Option
Produc	t Code	Beam Distribution		Lumen Ty	pe ¹		Pow	ver Cable		
V Vigila	ant® Ultra-Efficient	U Ultra Wide		6 6,100	Lumens		N	No Cord (Wi	iring Box only)	
				9 9,000	Lumens		W	10' [3 meter]	Power Cable	
				B 13,40	00 Lumens					
Junctio	on Box			C 16,60	00 Lumens					
C Wi	ring Box									
E No	Junction Box						Elec	trical Acces	sories [*]	
		CCT & CRI		Controls			N N	No Plug		
		C Cool White 5000K - 80 C	 RI	D Contin	uous Dimming		- *Cc	ord & plug op	tions available	upon reques
Certific	ation	N Neutral White 4000K - 80		J IntelliLE	ED Wireless Co	ntrols	_			
U UL	1598/A			N No Op	otion		_			
			-	Q Microv	wave Occ Sens	or 40' ³	- Coa	tings		
							G	Gray (RAL 70)40)	
Lens M	aterial									
2 Acr	ylic - Clear (dry location only	y) ²		Mounting	Options					
3 Acr	ylic - Diffused (dry location	Only) ² Operating Voltage	-	H Hook			-			
4 Pol	ycarbonate - Clear	2 100-277 VAC / 120-250 V	DC -		LO (All NIDT		Opti			
5 Pol	ycarbonate - Diffused	5 347-480 VAC	-		ınt 3/4" NPT		_ N	No Option		
L Pol	ycarbonate Dome - Diffused	<u> </u>			nt 3/4" NPT wit ion Tabs	h Safety				
				R Safety	Retention Tabs	with Hook				

Notes

- 1) Lumen type based on using a polycarbonate done lens. See page 14 for output of other options.
- 2) Acrylic lens are dry location only.
- 3) Occupancy Sensor models are dry locations only and are IP6X rated with a -20°C to +65°C ambient temperature range.

WARNING - INSTALLATION & SECONDARY RETENTION. Use of any Dialight products without proper installation (including secondary retention / netting) and periodic inspections could cause severe injury or death. Dialight recommends that all installations should use secondary retention / netting (appropriate to the installation environment) where applicable. It is the exclusive responsibility of the contractor, installer and/or end-user to: (a) determine the suitability of the product for its intended application; and, (b) ensure that the product is safely installed (with secondary retention / netting where appropriate) and in compliance with all applicable laws and regulations. To the extent permissible under applicable laws, Dialight disclaims all liability for personal injury and/or other damage resulting from any dislodgment or other dislocation of its products.

Vigilant® Ultra-Efficient LED Low Bay - UL / CSA

Ordering Information - Corded Model & Integrated Wiring Box Model

	Corded Model - 3/4" Conduit - 100-277 VAC / 120-250 VDC									
Part Number	Lumens	Wattage	lm/W	CCT, CRI	Lens	Beam Distribution	Hardware Options	Wiring		
VEU-LUC2-CNNW-NGN	16,700	115	145	CW, 80CRI	Polycarbonate Dome - Diffused	Ultra Wide	Pendant 3/4" NPT	10' Power Cable		
VEU-LUC2-BNNW-NGN	13,400	90	149	CW, 80CRI	Polycarbonate Dome - Diffused	Ultra Wide	Pendant 3/4" NPT	10' Power Cable		
VEU-LUC2-9NNW-NGN	9,000	60	150	CW, 80CRI	Polycarbonate Dome - Diffused	Ultra Wide	Pendant 3/4" NPT	10' Power Cable		
VEU-LUC2-6NNW-NGN	6,100	43	142	CW, 80CRI	Polycarbonate Dome - Diffused	Ultra Wide	Pendant 3/4" NPT	10' Power Cable		
	Corded Model - 3/4" Conduit - 347-480 VAC									
VEU-LUC5-CNNW-NGN	16,700	115	145	CW, 80CRI	Polycarbonate Dome - Diffused	Ultra Wide	Pendant 3/4" NPT	10' Power Cable		
VEU-LUC5-BNNW-NGN	13,400	90	149	CW, 80CRI	Polycarbonate Dome - Diffused	Ultra Wide	Pendant 3/4" NPT	10' Power Cable		
VEU-LUC5-9NNW-NGN	9,000	60	150	CW, 80CRI	Polycarbonate Dome - Diffused	Ultra Wide	Pendant 3/4" NPT	10' Power Cable		
		Integ	grated W	iring Box Mo	del - Hook - 100-277 VAC	/ 120-250 VDC				
VCU-LUC2-CDHN-NGN	16,700	115	145	CW, 80CRI	Polycarbonate Dome - Diffused	Ultra Wide	Hook	Wiring Box		
VCU-LUC2-BDHN-NGN	13,400	90	149	CW, 80CRI	Polycarbonate Dome - Diffused	Ultra Wide	Hook	Wiring Box		
VCU-LUC2-9DHN-NGN	9,000	60	150	CW, 80CRI	Polycarbonate Dome - Diffused	Ultra Wide	Hook	Wiring Box		
VCU-LUC2-6DHN-NGN	6,100	43	142	CW, 80CRI	Polycarbonate Dome - Diffused	Ultra Wide	Hook	Wiring Box		
			Integ	rated Wiring	Box Model - Hook - 347-4	80 VAC				
VCU-LUC5-CDHN-NGN	16,700	115	145	CW, 80CRI	Polycarbonate Dome - Diffused	Ultra Wide	Hook	Wiring Box		
VCU-LUC5-BDHN-NGN	13,400	90	149	CW, 80CRI	Polycarbonate Dome - Diffused	Ultra Wide	Hook	Wiring Box		
VCU-LUC5-9DHN-NGN	9,000	60	150	CW, 80CRI	Polycarbonate Dome - Diffused	Ultra Wide	Hook	Wiring Box		

All values typical unless otherwise stated (tolerance +/- 10%)

DISCLAIMER. All product information provided is, to the best of Dialight's knowledge, accurate as of the date of publication. When ordering, refer to www.dialight.com for current versions of: (a) relevant product documentation (including the relevant product data sheets); (b) Dialight terms and conditions of sale; and, (c) the relevant product warranty. To the extent that any contract is deemed formed between Dialight and the purchaser of Dialight products and/or an end-user, versions of documents available at www.dialight.com as at the date of sale shall be the versions incorporated therein. In the event of any discrepancy between this document or information provided at www.dialight.com, the latter shall prevail.

Vigilant® LED High Bay - UL / CSA

Corded Model & Integrated Wiring Box Model

Corded Model



Mechanical Information:

Fixture weight:

18 lbs (8.16kg)

Shipping weight:

24 lbs (10.8kg)

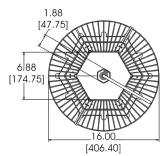
Mounting:

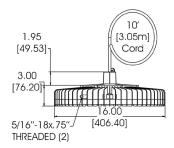
3/4" NPT - top Various Kits

Power Cord:

10' 18 AWG STOOW/SOOW

Patent pending





Integrated Wiring Box Model



Mechanical Information:

Fixture weight:

20 lbs (9 kg)

Shipping weight:

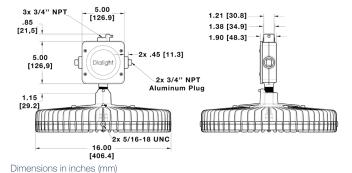
26 lbs (12 kg)

Mounting:

3/4" NPT or Hook

Wiring Box Cable Entries:

(2x) 3/4" NPT



Certifications & Ratings:

10 year warranty

UL 1598/A CSA C22.2 No. 250.0-08

UL 8750 NEMA 4X

IP66/67 L70 rated for >150,000 hours

Variable Dimming:

Variable Dimming Control: 0-10 VDC

Dimming Range: 10 VDC = 100% light output

0 VDC = <10% light output

Occupancy Sensor:

Mounting Height: Up to 40ft Ingress Protection: IP66

Electrical Specifications:

Operating Voltage: 100-277 VAC, 120-250 VDC

347-480 VAC

Total system power

consumption: See table

Operating Temp: -40°F to +149°F (-40°C to+65°C)

Harmonics: IEC 61000-3-2 Class C

Noise requirement /EMC: FCC Title 47, Subpart B, Section

15, class A device. RF Immunity;

10V/m, 80MHz-1GHz

Transient protection: 100-277 VAC models tested to

withstand up to 8kV/4kA per IEEE

C62.41.

347-480 VAC models

tested to withstand up to 6kV/3kA

per IEEE C62.41

THD: <20%

Power Factor: >0.9

Fusing: Internal

Construction:

Housing: Copper free aluminum

Finish: Superior dual coat finish
Sealed polyester topcoat

Chemical-resistant epoxy primer

Lens: See table

Photometric Information:

CRI: 80

CCT: 5000K (cool white)

4000K (neutral white)

All values typical unless otherwise stated (tolerance +/- 10%)

WARNING - INSTALLATION & SECONDARY RETENTION. Use of any Dialight products without proper installation (including secondary retention / netting) and periodic inspections could cause severe injury or death. Dialight recommends that all installations should use secondary retention / netting (appropriate to the installation environment) where applicable. It is the exclusive responsibility of the contractor, installer and/or end-user to: (a) determine the suitability of the product for its intended application; and, (b) ensure that the product is safely installed (with secondary retention / netting where appropriate) and in compliance with all applicable laws and regulations. To the extent permissible under applicable laws, Dialight disclaims all liability for personal injury and/or other damage resulting from any dislodgment or other dislocation of its products.

Vigilant® LED High Bay - UL / CSA

Corded & Integrated Wiring Box





Project	Information	Speci	fications
Part Number:			
Project:		T	
 	1	-	
Fixture Type:	Date:		
Ordering Information			
Product Code Cert. Lens Material	Beam CCT & Oper. Dist. CRI Voltage	Lumen Type Controls Mounting Pow. Cabl	
Product Code	Beam Distribution	Lumen Type	Power Cable
HC High Bay Integrated Pendant	E Oval	A 11,600 Lumens	N No Cord (HC only)
Wiring Box	M Medium	B 14,900 Lumens	W 10' [3 meter] Power Cable (HE only)
HE High Bay 3/4" NPT	N Narrow	C 19,800 Lumens	
	W Wide	E 27,500 Lumens	
			Electrical Accessories
Certification	-		N No Plug
U UL 1598/A, CSA	CCT & CRI	Controls	
	C Cool White 5000K - 80 CRI	D Dimming (0-10V)	
	N Neutral White 4000K - 80 CRI	N No Dimming (HE only)	
Lens Material		M Occupancy Sensor (HC only)	Coatings
2 Acrylic - Clear (dry location only)	-		G Gray (RAL 7040)
4 Polycarbonate - Clear	Operating Voltage	_	
7 Glass - Clear	2 100-277 VAC / 120-250 VDC	Mounting Options	
L Polycarbonate Dome - Diffused	5 347-480 VAC	H Hook	0.11
R Power Wash Glass, Clear	-	N Pendant 3/4" NPT	Option
	-	P Pendant 3/4" NPT with Safety Retention Tabs	N No Option
		R Safety Retention Tabs with Hook	
Notes			
1) Lumen type based on using a glass	lens. See tables for lumens when changing	g lenses.	
2) When ordering occupancy sensor, u	use prefix HC.		
3) When ordering option HC, Controls	= (D) Dimming or (M) Occupancy Sensor.		

DISCLAIMER. All product information provided is, to the best of Dialight's knowledge, accurate as of the date of publication. When ordering, refer to www.dialight.com for current versions of: (a) relevant product documentation (including the relevant product data sheets); (b) Dialight terms and conditions of sale; and, (c) the relevant product warranty. To the extent that any contract is deemed formed between Dialight and the purchaser of Dialight products and/or an end-user, versions of documents available at www.dialight.com as at the date of sale shall be the versions incorporated therein. In the event of any discrepancy between this document or information provided at www.dialight.com, the latter shall prevail.

Vigilant® LED High Bay - Corded Model



			Corded	Model -	3/4" Conduit - 100-277 VAC	C / 120-250 VI	oc	
Part Number	Lumens	Wattage	lm/W	ССТ	Lens	Beam Distribution	Hardware Options	Wiring
HEU-7MC2-ENNW-NGN	27,500	185	149	CW	Glass - Clear	Medium	Pendant 3/4" NPT	10' Power Cab
HEU-7MC2-ENPW-NGN	27,500	185	149	CW	Glass - Clear	Medium	Pendant 3/4" NPT with Safety Tabs	10' Power Cab
HEU-7MC2-EDNW-NGN	27,500	185	149	CW	Glass - Clear	Medium	Pendant 3/4" NPT	10' Power Cab
HEU-4MC2-ENNW-NGN	27,200	185	147	CW	Polycarbonate - Clear	Medium	Pendant 3/4" NPT	10' Power Cab
HEU-2MC2-ENNW-NGN	27,200	185	147	CW	Acrylic - Clear	Medium	Pendant 3/4" NPT	10' Power Cab
HEU-LMC2-ENNW-NGN	27,000	185	146	CW	Polycarbonate Dome - Diffused	Medium	Pendant 3/4" NPT	10' Power Cab
HEU-2WC2-ENNW-NGN	27,000	185	146	CW	Acrylic - Clear	Wide	Pendant 3/4" NPT	10' Power Cal
HEU-7MC2-CNNW-NGN	19,800	130	152	CW	Glass - Clear	Medium	Pendant 3/4" NPT	10' Power Cal
HEU-7MC2-CNPW-NGN	19,800	130	152	CW	Glass - Clear	Medium	Pendant 3/4" NPT with Safety Tabs	10' Power Cal
HEU-7MC2-CDNW-NGN	19,800	130	152	CW	Glass - Clear	Medium	Pendant 3/4" NPT	10' Power Cal
HEU-4MC2-CNNW-NGN	19,600	130	151	CW	Polycarbonate - Clear	Medium	Pendant 3/4" NPT	10' Power Ca
HEU-LMC2-CNNW-NGN	19,400	130	149	CW	Polycarbonate Dome - Diffused	Medium	Pendant 3/4" NPT	10' Power Ca
HEU-7MN2-CNNW-NGN	19,400	130	149	NW	Glass - Clear	Medium	Pendant 3/4" NPT	10' Power Ca
HEU-7MC2-BNNW-NGN	14,900	100	149	CW	Glass - Clear	Medium	Pendant 3/4" NPT	10' Power Ca
HEU-4MC2-BNNW-NGN	14,800	100	148	CW	Polycarbonate - Clear	Medium	Pendant 3/4" NPT	10' Power Ca
HEU-LMC2-BNPW-NGN	14,600	100	146	CW	Polycarbonate Dome - Diffused	Medium	Pendant 3/4" NPT with Safety Tabs	10' Power Ca
HEU-LMC2-BNNW-NGN	14,600	100	146	CW	Polycarbonate Dome - Diffused	Medium	Pendant 3/4" NPT	10' Power Ca
HEU-7MC2-ANNW-NGN	11,600	80	145	CW	Glass - Clear	Medium	Pendant 3/4" NPT	10' Power Ca
HEU-4MC2-ANNW-NGN	11,500	80	144	CW	Polycarbonate - Clear	Medium	Pendant 3/4" NPT	10' Power Ca
HEU-2MC2-ANNW-NGN	11,500	80	144	CW	Acrylic - Clear	Medium	Pendant 3/4" NPT	10' Power Ca
HEU-LMC2-ANNW-NGN	11,400	80	143	CW	Polycarbonate Dome - Diffused	Medium	Pendant 3/4" NPT	10' Power Ca
				Corded I	Model - 3/4" Conduit - 347-	480 VAC		
HEU-7MC5-EDNW-NGN	27,500	185	149	CW	Glass - Clear	Medium	Pendant 3/4" NPT	10' Power Ca
HEU-7MC5-ENNW-NGN	27,500	185	149	CW	Glass - Clear	Medium	Pendant 3/4" NPT	10' Power Ca
HEU-7MC5-ENPW-NGN	27,500	185	149	CW	Glass - Clear	Medium	Pendant 3/4" NPT with Safety Tabs	10' Power Ca
HEU-4MC5-ENPW-NGN	27,200	185	147	CW	Polycarbonate - Clear	Medium	Pendant 3/4" NPT with Safety Tabs	10' Power Ca
HEU-7WC5-ENPW-NGN	27,200	185	147	CW	Glass - Clear	Wide	Pendant 3/4" NPT with Safety Tabs	10' Power Ca
HEU-7EC5-ENNW-NGN	25,900	185	140	CW	Glass - Clear	Oval	Pendant 3/4" NPT	10' Power Ca
HCU-4EC5-EMNW-NGN	25,600	185	138	CW	Polycarbonate - Clear	Oval	Pendant 3/4" NPT	10' Power Ca
HEU-7MC5-CDNW-NGN	19,800	130	152	CW	Glass - Clear	Medium	Pendant 3/4" NPT	10' Power Ca
HEU-7MC5-CNHW-NGN	19,800	130	152	CW	Glass - Clear	Medium	Hook	10' Power Ca
HEU-7MC5-CNNW-NGN	19,800	130	152	CW	Glass - Clear	Medium	Pendant 3/4" NPT	10' Power Ca
HEU-LMC5-CNNW-NGN	19,400	130	149	CW	Polycarbonate Dome - Diffused	Medium	Pendant 3/4" NPT	10' Power Ca
HEU-7MC5-BNNW-NGN	14,900	100	149	CW	Glass - Clear	Medium	Pendant 3/4" NPT	10' Power Ca
HEU-7MC5-ADNW-NGN	11,600	80	145	CW	Glass - Clear	Medium	Pendant 3/4" NPT	10' Power Ca
HEU-7MC5-ANNW-NGN	11,600	80	145	CW	Glass - Clear	Medium	Pendant 3/4" NPT	10' Power Ca
HEU-4MC5-ADNW-NGN	11,500	80	144	CW	Polycarbonate - Clear	Medium	Pendant 3/4" NPT	10' Power Ca
HEU-LMC5-ANNW-NGN	11,400	80	143	CW	Polycarbonate Dome - Diffused	Medium	Pendant 3/4" NPT	10' Power Ca

All values typical unless otherwise stated (tolerance +/- 10%)

DISCLAIMER. All product information provided is, to the best of Dialight's knowledge, accurate as of the date of publication. When ordering, refer to www.dialight.com for current versions of: (a) relevant product documentation (including the relevant product data sheets); (b) Dialight terms and conditions of sale; and, (c) the relevant product warranty. To the extent that any contract is deemed formed between Dialight and the purchaser of Dialight products and/or an end-user, versions of documents available at www.dialight.com as at the date of sale shall be the versions incorporated therein. In the event of any discrepancy between this document or information provided at www.dialight.com, the latter shall prevail.

36

⁰⁻¹⁰V dimming option available for products in the above table. Replace the ninth character <u>N</u> with <u>D</u>. Ex: HEU-7MC2-E<u>N</u>NW-NGN becomes HEU-7MC2-E<u>D</u>NW-NGN. Acrylic lens is dry location only.

Vigilant® LED High Bay - Integrated Wiring Box Model



	lı	ntegrated \	Wiring Bo	ox Model	- 3/4" Conduit - 100-277 VA	C / 120-250 VD	OC	
Part Number	Lumens	Wattage	lm/W	ССТ	Lens	Beam Distribution	Hardware Options	Wiring
HCU-7MC2-EDNN-NGN	27,500	185	149	CW	Glass - Clear	Medium	Wiring Box	Wiring Box
HCU-7MC2-EMNN-NGN	27,500	185	149	CW	Glass - Clear	Medium	Wiring Box	Wiring Box
HCU-LMC2-EMNN-NGN	27,000	185	146	CW	Polycarbonate Dome - Diffused	Medium	Wiring Box	Wiring Box
HCU-LMC2-EDNN-NGN	27,000	185	146	CW	Polycarbonate Dome - Diffused	Medium	Wiring Box	Wiring Box
HCU-7MC2-CDNN-NGN	19,800	130	152	CW	Glass - Clear	Medium	Wiring Box	Wiring Box
HCU-7MC2-CMNN-NGN	19,800	130	152	CW	Glass - Clear	Medium	Wiring Box	Wiring Box
HCU-LMC2-CDNN-NGN	19,400	130	149	CW	Polycarbonate Dome - Diffused	Medium	Wiring Box	Wiring Box
HCU-LMC2-CMNN-NGN	19,400	130	149	CW	Polycarbonate Dome - Diffused	Medium	Wiring Box	Wiring Box
HCU-7MC2-BDNN-NGN	14,900	100	149	CW	Glass - Clear	Medium	Wiring Box	Wiring Box
HCU-7MC2-BMNN-NGN	14,900	100	149	CW	Glass - Clear	Medium	Wiring Box	Wiring Box
HCU-LMC2-BDNN-NGN	14,600	100	146	CW	Polycarbonate Dome - Diffused	Medium	Wiring Box	Wiring Box
HCU-LMC2-BMNN-NGN	14,600	100	146	CW	Polycarbonate Dome - Diffused	Medium	Wiring Box	Wiring Box
HCU-7MC2-ADNN-NGN	11,600	80	145	CW	Glass - Clear	Medium	Wiring Box	Wiring Box
HCU-7MC2-AMNN-NGN	11,600	80	145	CW	Glass - Clear	Medium	Wiring Box	Wiring Box
HCU-LMC2-ADNN-NGN	11,400	80	143	CW	Polycarbonate Dome - Diffused	Medium	Wiring Box	Wiring Box
HCU-LMC2-AMNN-NGN	11,400	80	143	CW	Polycarbonate Dome - Diffused	Medium	Wiring Box	Wiring Box

All values typical unless otherwise stated (tolerance +/- 10%)

DISCLAIMER. All product information provided is, to the best of Dialight's knowledge, accurate as of the date of publication. When ordering, refer to www.dialight.com for current versions of: (a) relevant product documentation (including the relevant product data sheets); (b) Dialight terms and conditions of sale; and, (c) the relevant product warranty. To the extent that any contract is deemed formed between Dialight and the purchaser of Dialight products and/or an end-user, versions of documents available at www.dialight.com as at the date of sale shall be the versions incorporated therein. In the event of any discrepancy between this document or information provided at www.dialight.com, the latter shall prevail.

Vigilant® LED High Bay - UL / CSA

Passive Power Supply Model - 347 & 480 VAC



Mechanical Information:

Fixture weight:

40 lbs (18 kg)

Shipping weight:

45 lbs (20 kg)

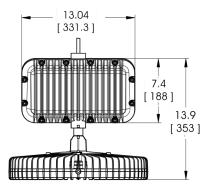
Mounting:

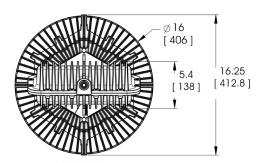
3/4" NPT - top Various Kits

Power cord:

10" 18 AWG STOOW/SOOW

Patent pending





Dimensions in inches (mm)

Certifications & Ratings:

10 year warranty

UL 1598/A CSA C22.2 No. 250.0-08

UL 8750 NEMA 4X

IP66 L70 rated for >150,000 hours

Electrical Specifications:

Operating Voltage: 347 or 480 VAC

Total system power

consumption: See table

Operating Temp: -40°F to +149°F (-40°C to+65°C)

Harmonics: IEC 61000-3-2 Class C

Noise requirement /EMC: FCC Title 47, Subpart B, Section

15, class A device. RF Immunity;

10V/m, 80MHz-1GHz

Transient protection: Protection devices capable of

handling up to 10kV. Tested for 10kV/2 ohm combination wave, as per IEEE C62.41, line-line and

line ground

THD: <20%

Fusing: Internal

Construction:

Housing: Copper free aluminum

Finish: Superior dual coat finish

Sealed polyester topcoat
Chemical-resistant epoxy primer

Lens: See table

Photometric Information:

CRI: 80

CCT: 5000K (cool white)

4000K (neutral white)

All values typical unless otherwise stated (tolerance +/- 10%)

WARNING - INSTALLATION & SECONDARY RETENTION. Use of any Dialight products without proper installation (including secondary retention / netting) and periodic inspections could cause severe injury or death. Dialight recommends that all installations should use secondary retention / netting (appropriate to the installation environment) where applicable. It is the exclusive responsibility of the contractor, installer and/or end-user to: (a) determine the suitability of the product for its intended application; and, (b) ensure that the product is safely installed (with secondary retention / netting where appropriate) and in compliance with all applicable laws and regulations. To the extent permissible under applicable laws, Dialight disclaims all liability for personal injury and/or other damage resulting from any dislodgment or other dislocation of its products.

Vigilant® LED High Bay - UL / CSA

Passive Power Supply Model - 347 & 480 VAC

1) Lumen type based on using a glass lens. See tables for lumens when changing lenses.



Project I	nformation	Speci	fications
Part Number:			
Project:		- <u> </u>	
Fixture Type:	Date:		
	I		
Ordering Information			
HE - U	M -	N - W	<u>/</u>
Product Cert. Lens Code Material		umen Controls Mounting Pow Type Controls Options Cabl	
Code iviaterial	Dist. On Voltage	ype Options Cabi	ie Access.
Product Code	Beam Distribution	Lumen Type	Power Cable
HE High Bay	M Medium	A 11,300 Lumens	W 10' (3 meter) Power Cable
		B 14,300 Lumens	
		C 18,000 Lumens	_
		E 27,000 Lumens	_
Certification	CCT & CRI		Electrical Accessories
U UL 1598/A, CSA		Controls	N No Plug
	C Cool White 5000K - 80 CRI	N No Option	
	N Neutral White 4000K - 80 CRI	. ————————————————————————————————————	
			Coatings
Lens Material		Mounting Options	G Gray (RAL 7040)
7 Glass - Clear		H Hook	
L Polycarbonate Dome - Diffused	Operating Voltage	N Pendant 3/4" NPT	
R Power Wash Glass, Clear	P 480 VAC Passive	P Pendant 3/4" NPT with Safety	
	Q 347 VAC Passive	Retention Tabs	Option
		R Safety Retention Tabs with Hook	N No Option

DISCLAIMER. All product information provided is, to the best of Dialight's knowledge, accurate as of the date of publication. When ordering, refer to www.dialight.com for current versions of: (a) relevant product documentation (including the relevant product data sheets); (b) Dialight terms and conditions of sale; and, (c) the relevant product warranty. To the extent that any contract is deemed formed between Dialight and the purchaser of Dialight products and/or an end-user, versions of documents available at www.dialight.com as at the date of sale shall be the versions incorporated therein. In the event of any discrepancy between this document or information provided at www.dialight.com, the latter shall prevail.

Vigilant® LED High Bay - Passive Power Supply Model



			Pass	ive Powe	r Supply Model - 347	VAC		
Part Number	Lumens	Wattage	lm/W	ССТ	Lens	Beam Distribution	Hardware Options	Wiring
HEU-7MCQ-ENNW-NGN	27,000	206	131	CW	Glass - Clear	Medium	Pendant 3/4" NPT	10' Power Cable
HEU-7MCQ-CNNW-NGN	18,000	136	132	CW	Glass - Clear	Medium	Pendant 3/4" NPT	10' Power Cable
HEU-7MCQ-BNNW-NGN	14,300	100	143	CW	Glass - Clear	Medium	Pendant 3/4" NPT	10' Power Cable
HEU-7MCQ-ANNW-NGN	11,300	81	140	CW	Glass - Clear	Medium	Pendant 3/4" NPT	10' Power Cable
			Pass	ive Powe	r Supply Model - 480	VAC		
HEU-7MCP-ENNW-NGN	27,000	206	131	CW	Glass - Clear	Medium	Pendant 3/4" NPT	10' Power Cable
HEU-7MCP-CNNW-NGN	18,000	129	140	CW	Glass - Clear	Medium	Pendant 3/4" NPT	10' Power Cable
HEU-7MCP-BNNW-NGN	14,300	116	123	CW	Glass - Clear	Medium	Pendant 3/4" NPT	10' Power Cable
HEU-7MCP-ANNW-NGN	11,300	73	155	CW	Glass - Clear	Medium	Pendant 3/4" NPT	10' Power Cable

All values typical unless otherwise stated (tolerance +/- 10%)

DISCLAIMER. All product information provided is, to the best of Dialight's knowledge, accurate as of the date of publication. When ordering, refer to www.dialight.com for current versions of: (a) relevant product documentation (including the relevant product data sheets); (b) Dialight terms and conditions of sale; and, (c) the relevant product warranty. To the extent that any contract is deemed formed between Dialight and the purchaser of Dialight products and/or an end-user, versions of documents available at www.dialight.com as at the date of sale shall be the versions incorporated therein. In the event of any discrepancy between this document or information provided at www.dialight.com, the latter shall prevail.

Vigilant® LED Low Bay - UL / CSA

Corded Model & Integrated Wiring Box Model

Corded Model



Mechanical Information:

Fixture weight:

18 lbs (8.16kg)

Shipping weight:

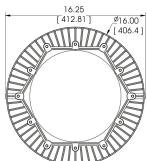
24 lbs (10.8kg)

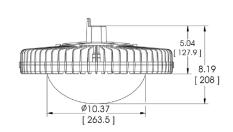
Mounting:

3/4" NPT - top Various Kits

Power Cord:

10' 18 AWG STOOW/SOOW





Integrated Wiring Box Model



Mechanical Information:

Fixture weight:

20 lbs (9 kg)

Shipping weight:

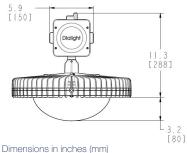
26 lbs (12 kg)

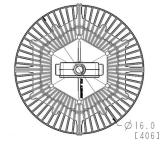
Mounting:

3/4" NPT or Hook Various Kits

Wiring Box Cable Entries:

(2x) 3/4" NPT





Certifications & Ratings:

10 year warranty

UL 1598/A CSA C22.2 No. 250.0-08

UL 8750 NEMA 4X

IP66/67 L70 rated for >150,000 hours

Variable Dimming:

Variable Dimming Control: 0-10 VDC

Dimming Range: 10 VDC = 100% light output

0 VDC = <10% light output

Occupancy Sensor:

Mounting Height: Up to 40ft Ingress Protection: IP66

Electrical Specifications:

Operating Voltage: 100-277 VAC (120-250 VDC)

347-480 VAC

Total system power

consumption: See table

Operating Temp: -40°F to +149°F (-40°C to+65°C)

Harmonics: IEC 61000-3-2 Class C

Noise requirement /EMC: FCC Title 47, Subpart B, Section

15, class A device. RF Immunity;

10V/m, 80MHz-1GHz

Transient protection: 100-277 VAC models tested to

withstand up to 8kV/4kA per IEEE

62.41

347-480VAC models tested to withstand up to 6kV/3kA per IEEE

262 41

THD: 6k-18k lm models: <20%

4k lm models: <30%

Power Factor: >0.9
Fusing: Internal

Construction:

Housing: Copper free aluminum

Finish: Superior dual coat finish

Sealed polyester topcoat Chemical-resistant epoxy primer

Lens: See table

Photometric Information:

CRI: 80

CCT: 5000K (cool white)

4000K (neutral white)

All values typical unless otherwise stated (tolerance +/- 10%)

WARNING - INSTALLATION & SECONDARY RETENTION. Use of any Dialight products without proper installation (including secondary retention / netting) and periodic inspections could cause severe injury or death. Dialight recommends that all installations should use secondary retention / netting (appropriate to the installation environment) where applicable. It is the exclusive responsibility of the contractor, installer and/or end-user to: (a) determine the suitability of the product for its intended application; and, (b) ensure that the product is safely installed (with secondary retention / netting where appropriate with all applicable laws and regulations. To the extent permissible under applicable laws, Dialight disclaims all liability for personal injury and/or other damage resulting from any dislodgment or other dislocation of its products.

Vigilant® LED Low Bay - UL / CSA

Corded & Integrated Wiring Box





1 10,001 1	Information	Specifications				
Part Number:						
Project:						
Fixture Type:	Date:					
Tixture Type.	Date.					
Ordering Information						
U	U		- N - G - N			
Product Cert. Lens Code Material	Beam CCT & Oper. Lume Dist. CRI Voltage Type		Elect. Coatings No Option Access.			
Product Code	Beam Distribution	Lumen Type	Power Cable			
LC Low Bay Integrated Wiring Box	U Ultra Wide	4 3,900 Lumens (100-277V only)	N No Cord (LC only)			
LE Low Bay		6 6,400 Lumens (100-277V only)	W 10' [3 meter] Power Cable (LE only)			
	-	9 9,200 Lumens				
		B 13,200 Lumens				
Certification		C 17,200 Lumens	Electrical Accessories			
U UL 1598/A			N No Plug			
	CCT & CRI	Controls				
	C Cool White 5000K - 80 CRI					
	N Neutral White 4000K - 80 CRI	D Dimming (0-10V)				
Lens Material	-	M Occupancy Sensor (LC only) N No Option (LE only)	Coatings			
2 Acrylic - Clear (dry location only)	-	NO Option (LE only)	G Gray (RAL 7040)			
3 Acrylic - Diffused (dry location only)						
4 Polycarbonate - Clear		Mounting Options				
5 Polycarbonate - Diffused	Operating Voltage	H Hook	Option			
L Polycarbonate Dome - Diffused	2 100-277 VAC / 120-250 VDC	N Pendant 3/4" NPT	N No Option			
	5 347-480 VAC	P Pendant 3/4" NPT with Safety Retention Tabs	·			
		R Safety Retention Tabs with Hook				
Notes						
	carbonate dome lens. See tables for lumens wh	en changing lenses.				
Acrylic lens dry location only.						
3) When ordering occupancy sensor, u	use prefix LC.					

DISCLAIMER. All product information provided is, to the best of Dialight's knowledge, accurate as of the date of publication. When ordering, refer to www.dialight.com for current versions of: (a) relevant product documentation (including the relevant product data sheets); (b) Dialight terms and conditions of sale; and, (c) the relevant product warranty. To the extent that any contract is deemed formed between Dialight and the purchaser of Dialight products and/or an end-user, versions of documents available at www.dialight.com as at the date of sale shall be the versions incorporated therein. In the event of any discrepancy between this document or information provided at www.dialight.com, the latter shall prevail.

Vigilant® LED Low Bay - Corded Model



			Cordeo	l Model - 3	/4" Conduit - 100-277 VAC /	120-250 VDC		
Part Number	Lumens	Wattage	lm/W	ССТ	Lens	Beam Distribution	Hardware Options	Power Cable
LEU-LUC2-9NNW-NGN	9,200	78	118	CW	Polycarbonate Dome - Diffused	Ultra Wide	Pendant 3/4" NPT	10' Power Cable
LEU-LUC2-9NPW-NGN	9,200	78	118	CW	Polycarbonate Dome - Diffused	Ultra Wide	Pendant 3/4" NPT with Safety Tabs	10' Power Cable
LEU-LUC2-6NNW-NGN	6,400	50	128	CW	Polycarbonate Dome - Diffused	Ultra Wide	Pendant 3/4" NPT	10' Power Cable
LEU-LUC2-4NNW-NGN	3,900	38	103	CW	Polycarbonate Dome - Diffused	Ultra Wide	Pendant 3/4" NPT	10' Power Cable
				Corded M	odel - 3/4" Conduit - 347-480	VAC		
LEU-LUC5-9NNW-NGN	9,200	78	118	CW	Polycarbonate Dome - Diffused	Ultra Wide	Pendant 3/4" NPT	10' Power Cable
LEU-LUC5-9DNW-NGN	9,200	78	118	CW	Polycarbonate Dome - Diffused	Ultra Wide	Pendant 3/4" NPT	10' Power Cable

All values typical unless otherwise stated (tolerance +/- 10%)

0-10V dimming option available for products in the above table. Replace the ninth character N with D. Ex: LEU-LUC2-9NNW-NGN becomes LEU-LUC2-9DNW-NGN.

Ordering Information

Vigilant® LED Low Bay - Integrated Wiring Box Model



	Integrated Wiring Box Model - 100-277 VAC / 120-250 VDC												
Part Number	Part Number Lumens Wattage Im/W CCT Lens Beam Distribution Hardware Option						Hardware Options	Power Cable					
LCU-LUC2-9DNW-NGN	9,200	78	118	CW	Polycarbonate Dome - Diffused	Ultra Wide	Wiring Box	Wiring Box					
LCU-LUC2-6MNW-NGN	6,400	50	128	CW	Polycarbonate Dome - Diffused	Ultra Wide	Wiring Box	Wiring Box					
LCU-LUC2-4MNW-NGN	3,900	38	103	CW	Polycarbonate Dome - Diffused	Ultra Wide	Wiring Box	Wiring Box					

All values typical unless otherwise stated (tolerance +/- 10%)

Specification sheets with additional options available, with extended lead times, are available on page 10

DISCLAIMER. All product information provided is, to the best of Dialight's knowledge, accurate as of the date of publication. When ordering, refer to www.dialight.com for current versions of: (a) relevant product data sheets); (b) Dialight terms and conditions of sale; and, (c) the relevant product warranty. To the extent that any contract is deemed formed between Dialight and the purchaser of Dialight products and/or an end-user, versions of documents available at www.dialight.com as at the date of sale shall be the versions incorporated therein. In the event of any discrepancy between this document or information provided at www.dialight.com, the latter shall prevail.

Vigilant® LED High Bay

Lumen Tables

		,	Vigilant High Bay 100-277 VA	C, 120-250 VDC and 3	47-480 VAC	
Output	Wattage	Lens	Lens Material	Lumens 5000K CCT	Lumens 4000K CCT	Lumens 2700K CCT
	185	7, R	Glass	27,500	26,900	23,400
	185	2, T	Acrylic	27,200	26,600	23,100
	185	4, V	Polycarbonate	27,200	26,600	23,100
E	185	3, U	Acrylic Diffused	27,000	26,400	23,000
	185	5, W	Polycarbonate Diffused	27,000	26,400	23,000
	185	L, Z	Polycarbonate Dome Diffused	26,700	26,100	22,700
	185	8, S	Glass Diffused	25,400	24,900	21,600
	130	7 D	Glass	19,800	10.400	16,800
		7, R		<u>'</u>	19,400	· · · · · · · · · · · · · · · · · · ·
	130	2, T	Acrylic	19,600	19,200	16,700
C	130	4, V	Polycarbonate	19,600	19,200	16,700
	130	3, U	Acrylic Diffused	19,400	19,000	16,500
		5, W	Polycarbonate Diffused	19,400	19,000	16,500
	130	L, Z	Polycarbonate Dome Diffused	19,200	18,800	16,300
	130	8, S	Glass Diffused	18,300	17,900	15,600
	100	7, R	Glass	14,900	14,600	12,700
	100	2, T	Acrylic	14,800	14,500	12,600
	100	4, V	Polycarbonate	14,800	14,500	12,600
В	100	3, U	Acrylic Diffused	14,600	14,300	12,400
	100	5, W	Polycarbonate Diffused	14,600	14,300	12,400
	100	L, Z	Polycarbonate Dome Diffused	14,500	14,200	12,300
	100	8, S	Glass Diffused	13,700	13,400	11,600
	00	7 D	Olasa	11.000	11 400	0.000
	80	7, R	Glass	11,600	11,400	9,900
	80	2, T	Acrylic	11,500	11,300	9,800
	80	4, V	Polycarbonate	11,500	11,300	9,800
A	80	3, U	Acrylic Diffused	11,400	11,200	9,700
	80	5, W	Polycarbonate Diffused	11,400	11,200	9,700
	80	L, Z	Polycarbonate Dome Diffused	11,300	11,100	9,600
	80	8, S	Glass Diffused	10,700	10,500	9,100

				Passive Power	Supply		
Output	Wattage 347 VAC	Wattage 480 VAC	Lens	Lens Material	Lumens 5000K CCT	Lumens 4000K CCT	Lumens 2700K CCT
	206	206	7, R	Glass	27,000	26,400	23,000
E	206	206	L, Z	Polycarbonate Dome Diffused	25,000	24,500	21,300
	206	206	8, S	Glass Diffused	23,800	23,300	20,200
	136	129	7, R	Glass	18,000	17,600	15,300
С	136	129	L, Z	Polycarbonate Dome Diffused	16,800	16,400	14,300
	136	129	8, S	Glass Diffused	15,800	15,500	13,400
	100	116	7, R	Glass	14,300	14,000	12,200
В	100	116	L, Z	Polycarbonate Dome Diffused	13,300	13,000	11,300
	100	116	8, S	Glass Diffused	12,500	12,200	10,600
	81	73	7, R	Glass	11,300	11,100	9,600
A	81	73	L, Z	Polycarbonate Dome Diffused	10,300	10,100	8,800
	81	73	8, S	Glass Diffused	9,800	9,600	8,300

DISCLAIMER. All product information provided is, to the best of Dialight's knowledge, accurate as of the date of publication. When ordering, refer to www.dialight.com for current versions of: (a) relevant product data sheets); (b) Dialight terms and conditions of sale; and, (c) the relevant product warranty. To the extent that any contract is deemed formed between Dialight and the purchaser of Dialight products and/or an end-user, versions of documents available at www.dialight.com as at the date of sale shall be the versions incorporated therein. In the event of any discrepancy between this document or information provided at www.dialight.com, the latter shall prevail.

Vigilant® LED Low Bay

Lumen Tables

		Vigila	ant Low Bay 100-277 VAC, 12	20-250 VDC and 347-	480 VAC	
Output	Wattage	Lens	Lens Material	Lumens 5000K CCT	Lumens 4000K CCT	Lumens 2700K CCT
	150	2, T	Acrylic	17,500	17,100	14,900
	150	4, V	PC	17,400	17,000	14,800
С	150	L, Z	Poly Dome	17,200	16,800	14,600
	150	5, W	Polycarbonate Diffused	17,300	16,900	14,700
	150	3, U	Acrylic Diffused	17,300	16,900	14,700
	112	2, T	Acrylic	13,400	13,100	11,400
	112	4, V	PC	13,300	13,000	11,300
В	112	L, Z	Poly Dome	13,200	12,900	11,200
	112	5, W	Polycarbonate Diffused	13,200	12,900	11,200
	112	3, U	Acrylic Diffused	13,200	12,900	11,200
	78	2, T	Acrylic	9,400	9,200	8,000
	78	4, V	PC	9,300	9,100	7,900
9	78	L, Z	Poly Dome	9,200	9,000	7,800
	78	5, W	Polycarbonate Diffused	9,300	9,100	7,900
	78	3, U	Acrylic Diffused	9,300	9,100	7,900
	50	2, T	Acrylic	6,500	6,400	5,500
	50	4, V	PC	6,400	6,300	5,400
6	50	L, Z	Poly Dome	6,400	6,300	5,400
	50	5, W	Polycarbonate Diffused	6,400	6,300	5,400
	50	3, U	Acrylic Diffused	6,400	6,300	5,400
	0.0		. "	4.000	0.000	0.400
	38	2, T	Acrylic	4,000	3,900	3,400
	38	4, V	PC	4,000	3,900	3,400
4	38	L, Z	Poly Dome	3,900	3,800	3,300
	38	5, W	Polycarbonate Diffused	3,900	3,800	3,300
	38	3, U	Acrylic Diffused	3,900	3,800	3,300

DISCLAIMER. All product information provided is, to the best of Dialight's knowledge, accurate as of the date of publication. When ordering, refer to www.dialight.com for current versions of: (a) relevant product documentation (including the relevant product data sheets); (b) Dialight terms and conditions of sale; and, (c) the relevant product warranty. To the extent that any contract is deemed formed between Dialight and the purchaser of Dialight products and/or an end-user, versions of documents available at www.dialight.com as at the date of sale shall be the versions incorporated therein. In the event of any discrepancy between this document or information provided at www.dialight.com, the latter shall prevail.

Vigilant® LED High Bay / Low Bay 100-277 VAC

Mounting Accessories



HBXW3-SSL-316 HBXW3-SSL-304

Stainless steel bracket



HBXCAB48

• 48" long stainless steel safety rope (for use with safety bracket)



HBXH

Hook



HBXW3-SSL-304FT

304 stainless steel forward throw bracket

HBXW3-SSL-316FT

316 Stainless steel forward throw bracket



HBXCBOCCFSPG HBXCBOCCFSPK

(Counter Balance Occ)

- Powder Coated Steel
- Stainless Steel



HBXL

Loop



HBXW2

Swivel bracket and cable gland

HBXW3

Swivel bracket



HBXSB316

• Stainless Steel (4x)



HBXCG

• Cable gland



HBXCU

Ceiling / wall mount



LBXLENP

• Polycarbonate dome lens replacement



HBXDUALBRCKT

Dual bracket



HBXLENGC

· Clear tempered glass

HBXLENPC

· Polycarbonate lens, clear

HBXLENAC

· Acrylic lens, clear



HBXREF16

Acrylic reflector



HBXFLAG-Y HBXFLAG-O

- Yellow Aluminum
- Orange Aluminum
- Comes with 10 indicator flags



HBXLENPD

· Polycarbonate lens, diffused

HBXLENAD

· Acrylic lens, diffused

HBXLENGD

· Diffused tempered glass



HBXDC

21° slope dust cover

HBXDC45

• 45° slope dust cover

HBXDC60

60° slope dust cover



HBXFSIRREMOTE

Remote for occupancy sensor

Notes

1) HBXLENGC Not applicable for Low Bay (Ultra Wide)

DISCLAIMER. All product information provided is, to the best of Dialight's knowledge, accurate as of the date of publication. When ordering, refer to www.dialight.com for current versions of: (a) relevant product data sheets); (b) Dialight terms and conditions of sale; and, (c) the relevant product warranty. To the extent that any contract is deemed formed between Dialight and the purchaser of Dialight products and/or an end-user, versions of documents available at www.dialight.com as at the date of sale shall be the versions incorporated therein. In the event of any discrepancy between this document or information provided at www.dialight.com, the latter shall prevail.

Vigilant® LED High Bay 347V & 480V Passive - UL / CSA



HLXW2

 Stainless steel swivel bracket and cable gland

HLXW3

 Stainless steel swivel bracket



HBXW3-SSL-316FT HBXW3-SSL-304FT

 Stainless steel forward throw bracket



HBXH

Hook



HBXCU

• Ceiling / wall mount



HBXCG

• Cable gland



HBXL

Loop



HBXSB

• Stainless Steel (4x)



HBXCAB48

• 48" long stainless steel safety rope (for use with safety bracket)



HBXFLAG-Y HBXFLAG-O

- Yellow Aluminum
- Orange Aluminum



HBXREF16

· Acrylic reflector



HBXLENGC

• Clear tempered glass

LBXLENP

• Polycarbonate dome lens

DISCLAIMER. All product information provided is, to the best of Dialight's knowledge, accurate as of the date of publication. When ordering, refer to www.dialight.com for current versions of: (a) relevant product documentation (including the relevant product data sheets); (b) Dialight terms and conditions of sale; and, (c) the relevant product warranty. To the extent that any contract is deemed formed between Dialight and the purchaser of Dialight products and/or an end-user, versions of documents available at www.dialight.com as at the date of sale shall be the versions incorporated therein. In the event of any discrepancy between this document or information provided at www.dialight.com, the latter shall prevail.

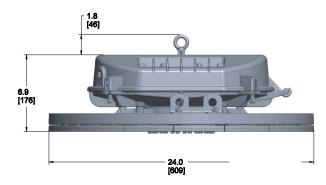
Vigilant® LED High Output High Bay - Low Profile

Standard Models



Certifications & Ratings

- 10 year warranty
- UL 1598/A (wet locations)
- CSA C22.2 No. 250 (wet locations)
- IP66/67
- IK10 (polycarbonate) / IK06 (glass)
- L70 > 150,000 hours
- DLC Premium on most models
- Factory installed secondary retention bracket, optional safety cable accessory available



Dimensions in inches [mm]

Mechanical Information:

Weight (120-277 VAC): 48 lbs (21.8 kg)

 Weight (347/480 VAC):
 49 lbs (22.2 kg)

 Shipping weight:
 62 lbs (28.1 kg)

 Mounting:
 (1) ¾" NPT Hook

 Entries:
 (1) ¾" NPT – top (2) ¾" NPT – sides

Variable Dimming Option:

Variable Dimming Cable: Two conductor cable

Power Cable: Three conductor cable

Variable Dimming Control: 0-10 VDC

Dimming Range: 10 VDC = 100% light output

0 VDC = off

Electrical Specifications:

Operating Voltage: 120-277 VAC, 50/60Hz

347 VAC, 50/60Hz 480 VAC, 50/60Hz

Total system power

consumption: See table

Operating Temp: -40°F to +149°F (-40°C to +65°C)

Harmonics: IEC 61000-3-2 Class C

Noise requirement /EMC: FCC Title 47, Subpart B, Section 15,

class A device. RF Immunity; 10V/m, 80MHz-1GHz

Transient protection: 6kV/3kA combination wave, as per IEEE

C62.41, line-line and line-ground

THD: < 20% Power Factor: > 0.9

Construction:

Housing: Copper free aluminum

Finish: Superior dual coat finish

Sealed polyester topcoatChemical-resistant epoxy primer

Lens Options: Glass, Acrylic or Polycarbonate

Photometric Information:

CRI: 80

CCT: 5000K (cool white)

4000K (neutral white)

All values typical unless otherwise stated (tolerance +/- 10%)

WARNING - INSTALLATION & SECONDARY RETENTION. Use of any Dialight products without proper installation (including secondary retention / netting) and periodic inspections could cause severe injury or death. Dialight recommends that all installations should use secondary retention / netting (appropriate to the installation environment) where applicable. It is the exclusive responsibility of the contractor, installed rand/or end-user to: (a) determine the suitability of the product for its intended application; and, (b) ensure that the product is safely installed (with secondary retention / netting where appropriate) and in compliance with all applicable laws and regulations. To the extent permissible under applicable laws, Dialight disclaims all liability for personal injury and/or other damage resulting from any dislodgment or other dislocation of its products.

Vigilant® LED High Output High Bay - Low Profile

120-277 VAC, 347 or 480 VAC Models

Narrow



Projec	t Information	Speci	fications		
Part Number:					
Project:					
Fixture Type:	Date:				
Ordering Information	ı				
H7 - U		- D	- N - G - N		
Product Cert. Lens Code Material	Beam CCT & Oper. Lum Dist. CRI Voltage Typ		s Plugs Finish Battery		
Product Code	CCT & CRI	Controls	Plugs		
H7 Vigilant High Output High Bay	C Cool White 5000K - 80 CRI	D Dimming (0-10V)	N No Option*		
Certification	N Neutral White 4000K - 80 CRI		* For available cable and plug options contact your local Dialight representative		
U UL 1598, UL 1598/A					
32 1000, 32 1000,71	Operating Voltage				
	2 120-277 VAC	Mounting Options			
	3 208 VAC (w/ fuseblock)	H Hook	Finish		
Lens Material	B 347 VAC (w/ fuseblock)	N No Option*	G Gray (RAL 7040)		
2 Acrylic - Clear	D 480 VAC (w/ fuseblock)	* 3 - ¾" threaded entries; 1 pendant and 2			
4 Polycarbonate - Clear		through-feed perimeter are standard			
7 Glass - Clear					
	Lumen Type				
	K 46,000 Lumens				
Beam Distribution	N 61,200 Lumens	Cables			
M Medium	R 70,500 Lumens	Cables	Battery		
N Narrow	Based on cool white and glass lens. See Technical	N No Cable (Standard)	N. N. Ortion		

WARNING - INSTALLATION & SECONDARY RETENTION. Use of any Dialight products without proper installation (including secondary retention / netting) and periodic inspections could cause severe injury or death. Dialight recommends that all installations should use secondary retention / netting (appropriate to the installation environment) where applicable. It is the exclusive responsibility of the contractor, installer and/or end-user to: (a) determine the suitability of the product for its intended application; and, (b) ensure that the product is safely installed (with secondary retention / netting where appropriate) and in compliance with all applicable laws and regulations. To the extent permissible under applicable laws, Dialight disclaims all liability for personal injury and/or other damage resulting from any dislodgment or other dislocation of its products.

Specification Sheet for additional options.

W 10' (3 meter) Power Cable

N No Option

Vigilant® LED High Output High Bay - Low Profile - Standard Models



Part Number	Fixture Lumen	Watt	lm/W	Voltage	ССТ	CRI	Lens	Beam Distribution	Controls
			Standar	d Models - 120-2	77 VAC Models				
H7U-7NC2-RDNN-NGN	70,500	485	145	120-277 VAC	5000K (cool white)	80	Glass	Narrow	Dimming
H7U-4NC2-RDNN-NGN	65,700	485	135	120-277 VAC	5000K (cool white)	80	Polycarbonate	Narrow	Dimming
H7U-2NC2-RDNN-NGN	66,800	485	138	120-277 VAC	5000K (cool white)	80	Acrylic	Narrow	Dimming
H7U-7MC2-RDNN-NGN	70,500	485	145	120-277 VAC	5000K (cool white)	80	Glass	Medium	Dimming
H7U-4MC2-RDNN-NGN	65,700	485	135	120-277 VAC	5000K (cool white)	80	Polycarbonate	Medium	Dimming
H7U-2MC2-RDNN-NGN	66,800	485	138	120-277 VAC	5000K (cool white)	80	Acrylic	Medium	Dimming
H7U-7NC2-NDNN-NGN	61,200	418	146	120-277 VAC	5000K (cool white)	80	Glass	Narrow	Dimming
H7U-4NC2-NDNN-NGN	57,100	418	137	120-277 VAC	5000K (cool white)	80	Polycarbonate	Narrow	Dimming
H7U-2NC2-NDNN-NGN	58,000	418	139	120-277 VAC	5000K (cool white)	80	Acrylic	Narrow	Dimming
H7U-7MC2-NDNN-NGN	61,200	418	146	120-277 VAC	5000K (cool white)	80	Glass	Medium	Dimming
H7U-4MC2-NDNN-NGN	57,100	418	137	120-277 VAC	5000K (cool white)	80	Polycarbonate	Medium	Dimming
H7U-2MC2-NDNN-NGN	58,000	418	139	120-277 VAC	5000K (cool white)	80	Acrylic	Medium	Dimming
H7U-7NC2-KDNN-NGN	46,000	300	153	120-277 VAC	5000K (cool white)	80	Glass	Narrow	Dimming
H7U-4NC2-KDNN-NGN	42,900	300	143	120-277 VAC	5000K (cool white)	80	Polycarbonate	Narrow	Dimming
H7U-2NC2-KDNN-NGN	43,600	300	145	120-277 VAC	5000K (cool white)	80	Acrylic	Narrow	Dimming
H7U-7MC2-KDNN-NGN	46,000	300	153	120-277 VAC	5000K (cool white)	80	Glass	Medium	Dimming
H7U-4MC2-KDNN-NGN	42,900	300	143	120-277 VAC	5000K (cool white)	80	Polycarbonate	Medium	Dimming
H7U-2MC2-KDNN-NGN	43,600	300	145	120-277 VAC	5000K (cool white)	80	Acrylic	Medium	Dimming
			Standa	ard Models - 347	VAC Models				
H7U-7NCB-RDNN-NGN	70,500	494	143	347 VAC	5000K (cool white)	80	Glass	Narrow	Dimming
H7U-4NCB-RDNN-NGN	65,700	494	133	347 VAC	5000K (cool white)	80	Polycarbonate	Narrow	Dimming
H7U-2NCB-RDNN-NGN	66,800	494	135	347 VAC	5000K (cool white)	80	Acrylic	Narrow	Dimming
H7U-7MCB-RDNN-NGN	70,500	494	143	347 VAC	5000K (cool white)	80	Glass	Medium	Dimming
H7U-4MCB-RDNN-NGN	65,700	494	133	347 VAC	5000K (cool white)	80	Polycarbonate	Medium	Dimming
H7U-2MCB-RDNN-NGN	66,800	494	135	347 VAC	5000K (cool white)	80	Acrylic	Medium	Dimming
H7U-7NCB-NDNN-NGN	61,200	427	143	347 VAC	5000K (cool white)	80	Glass	Narrow	Dimming
H7U-4NCB-NDNN-NGN	57,100	427	134	347 VAC	5000K (cool white)	80	Polycarbonate	Narrow	Dimming
H7U-2NCB-NDNN-NGN	58,000	427	136	347 VAC	5000K (cool white)	80	Acrylic	Narrow	Dimming
H7U-7MCB-NDNN-NGN	61,200	427	143	347 VAC	5000K (cool white)	80	Glass	Medium	Dimming
H7U-4MCB-NDNN-NGN	57,100	427	134	347 VAC	5000K (cool white)	80	Polycarbonate	Medium	Dimming
H7U-2MCB-NDNN-NGN	58,000	427	136	347 VAC	5000K (cool white)	80	Acrylic	Medium	Dimming
H7U-7NCB-KDNN-NGN	46,000	308	149	347 VAC	5000K (cool white)	80	Glass	Narrow	Dimming
H7U-4NCB-KDNN-NGN	42,900	308	139	347 VAC	5000K (cool white)	80	Polycarbonate	Narrow	Dimming
H7U-2NCB-KDNN-NGN	43,600	308	142	347 VAC	5000K (cool white)	80	Acrylic	Narrow	Dimming
H7U-7MCB-KDNN-NGN	46,000	308	149	347 VAC	5000K (cool white)	80	Glass	Medium	Dimming
H7U-4MCB-KDNN-NGN	42,900	308	139	347 VAC	5000K (cool white)	80	Polycarbonate	Medium	Dimming
H7U-2MCB-KDNN-NGN	43,600	308	142	347 VAC	5000K (cool white)	80	Acrylic	Medium	Dimming

All values typical unless otherwise stated (tolerance +/- 10%).

DISCLAIMER. All product information provided is, to the best of Dialight's knowledge, accurate as of the date of publication. When ordering, refer to www.dialight.com for current versions of: (a) relevant product documentation (including the relevant product data sheets); (b) Dialight terms and conditions of sale; and, (c) the relevant product warranty. To the extent that any contract is deemed formed between Dialight and the purchaser of Dialight products and/or an end-user, versions of documents available at www.dialight.com as at the date of sale shall be the versions incorporated therein. In the event of any discrepancy between this document or information provided at www.dialight.com, the latter shall prevail.

Neutral white color temperature is available for products in the above table. Replace the sixth character \underline{C} with $\underline{\underline{N}}$, Ex: H7U-7M $\underline{\underline{C}}$ 2-RDNN-NGN becomes H7U-7M $\underline{\underline{N}}$ 2-RDNN-NGN.

Vigilant® LED High Output High Bay - Low Profile - Standard Models



Part Number	Fixture Lumen	Watt	lm/W	Voltage	ССТ	CRI	Lens	Beam Distribution	Controls
			Standar	d Models - 48	30 VAC Models				
H7U-7NCD-RDNN-NGN	70,500	494	143	480 VAC	5000K (cool white)	80	Glass	Narrow	Dimming
H7U-4NCD-RDNN-NGN	65,700	494	133	480 VAC	5000K (cool white)	80	Polycarbonate	Narrow	Dimming
H7U-2NCD-RDNN-NGN	66,800	494	135	480 VAC	5000K (cool white)	80	Acrylic	Narrow	Dimming
H7U-7MCD-RDNN-NGN	70,500	494	143	480 VAC	5000K (cool white)	80	Glass	Medium	Dimming
H7U-4MCD-RDNN-NGN	65,700	494	133	480 VAC	5000K (cool white)	80	Polycarbonate	Medium	Dimming
H7U-2MCD-RDNN-NGN	66,800	494	135	480 VAC	5000K (cool white)	80	Acrylic	Medium	Dimming
H7U-7NCD-NDNN-NGN	61,200	427	143	480 VAC	5000K (cool white)	80	Glass	Narrow	Dimming
H7U-4NCD-NDNN-NGN	57,100	427	134	480 VAC	5000K (cool white)	80	Polycarbonate	Narrow	Dimming
H7U-2NCD-NDNN-NGN	58,000	427	136	480 VAC	5000K (cool white)	80	Acrylic	Narrow	Dimming
H7U-7MCD-NDNN-NGN	61,200	427	143	480 VAC	5000K (cool white)	80	Glass	Medium	Dimming
H7U-4MCD-NDNN-NGN	57,100	427	134	480 VAC	5000K (cool white)	80	Polycarbonate	Medium	Dimming
H7U-2MCD-NDNN-NGN	58,000	427	136	480 VAC	5000K (cool white)	80	Acrylic	Medium	Dimming
H7U-7NCD-KDNN-NGN	46,000	308	149	480 VAC	5000K (cool white)	80	Glass	Narrow	Dimming
H7U-4NCD-KDNN-NGN	42,900	308	139	480 VAC	5000K (cool white)	80	Polycarbonate	Narrow	Dimming
H7U-2NCD-KDNN-NGN	43,600	308	142	480 VAC	5000K (cool white)	80	Acrylic	Narrow	Dimming
H7U-7MCD-KDNN-NGN	46,000	308	149	480 VAC	5000K (cool white)	80	Glass	Medium	Dimming
H7U-4MCD-KDNN-NGN	42,900	308	139	480 VAC	5000K (cool white)	80	Polycarbonate	Medium	Dimming
H7U-2MCD-KDNN-NGN	43,600	308	142	480 VAC	5000K (cool white)	80	Acrylic	Medium	Dimming

All values typical unless otherwise stated (tolerance +/- 10%).

Neutral white color temperature is available for products in the above table. Replace the sixth character <u>C</u> with <u>N</u>. Ex: H7U-7M<u>C</u>D-RDNN-NGN becomes H7U-7M<u>N</u>D-RDNN-NGN.

Mounting Accessories



H6XCAB72

• 72" stainless steel safety rope

H6XCAB60

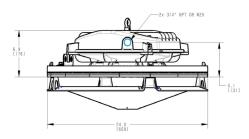
• 60" stainless steel safety rope





H6XDIFFUSER

- Diffuser
- Patent pending



DISCLAIMER. All product information provided is, to the best of Dialight's knowledge, accurate as of the date of publication. When ordering, refer to www.dialight.com for current versions of: (a) relevant product data sheets); (b) Dialight terms and conditions of sale; and, (c) the relevant product warranty. To the extent that any contract is deemed formed between Dialight and the purchaser of Dialight products and/or an end-user, versions of documents available at www.dialight.com as at the date of sale shall be the versions incorporated therein. In the event of any discrepancy between this document or information provided at www.dialight.com, the latter shall prevail.

100-277 VAC. 120-250 VDC

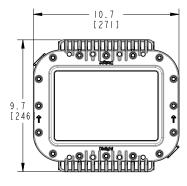


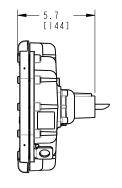
Certifications & Ratings*

- 10 year warranty
- L70 > 150,000 hours @ 65°C
- UI 1598/A
- CSA C22.2 No. 250

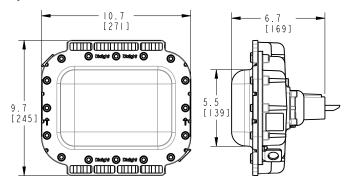
- NOM
- IP66 / 67 / 69
- NEMA 4X
- Factory sealed

Tempered Glass Lens





Polycarbonate Lens



Dimensions in inches [mm]

Mechanical Information:

Fixture weight: 10 lb (4.5 kg) - Polycarbonate lens

12 lb (5.5 kg) - Tempered glass lens

with stainless steel bracket: 13 lb (5.9 kg) - Polycarbonate lens

15 lb (6.8 kg) - Tempered glass lens

Shipping weight: Add 2 lb (0.91 kg) to weights above

Impact rating: IK10 - Polycarbonate lens

IK07 - Tempered glass lens

Cabling: 10' STOOW 1.02 mm 18 AWG

Electrical Specifications:

Operating voltage: 100-277 VAC 50/60Hz, 120-250 VDC

Operating temperature: -40°F to +149°F (-40°C to +65°C)

EMC: FCC Title 47, Subpart B, Section 15,

> Class A device CISPR-15

RF Immunity 20V/m 80MHz-1GHz.

Transient protection: 6 kV, 2 Ohm line-line and line-ground

Harmonics: IEC 61000-3-2, Class C

THD: < 20% Power factor: > 0.9

Construction:

Housing: Copper-free aluminum

Finish: Superior dual coat finish

- Sealed polyester topcoat

- Epoxy primer

Hard-coated polycarbonate Lens:

Tempered glass

Photometric Information:

CRI: 80

CCT: 5000K (cool white)

4000K (neutral white)

Optics:

180° forward throw for 45° mounting

Wide for 0° mounting

All values typical unless otherwise stated (tolerance +/- 10%)

WARNING - INSTALLATION & SECONDARY RETENTION. Use of any Dialight products without proper installation (including secondary retention / netting) and periodic inspections could cause severe injury or death. Dialight recommends that all installations should use secondary retention / netting (appropriate to the installation environment) where applicable. It is the exclusive responsibility of the contractor, installer and/or end-user to: (a) determine the suitability of the product for its intended application; and, (b) ensure that the product is safely installed (with secondary retention / netting where appropriate) and in compliance with all applicable laws and regulations. To the extent permissible under applicable laws, Dialight disclaims all liability for personal injury and/or other damage resulting from any dislodgment or other dislocation of its products.

100-277 VAC, 120-250 VDC with Universal Mounting Adapter

Universal Mounting Adapter



Wall & Ceiling Mount

45° Wall Mount

45° Stanchion Mount







Ceiling Mount

Conveyor Mount

90° Stanchion Mount





Certifications & Ratings*

- 10 year warranty
- L70 > 150,000h @ 65°C
- UL 1598/A
- CSA C22.2 No. 250
- NOM

ETL listed

- IP66 / 67
- NEMA 4X
- Factory sealed

Mechanical Information:

Fixture weight:

UMA models: 12 lb (5.5 kg) - Polycarbonate lens 15 lb (6.8 kg) - Tempered glass lens Wall mount models: 15 lb (6.8 kg) - Polycarbonate lens 18 lb (8.2 kg) - Tempered glass lens 45° wall mount models: 14 lb (6.4 kg) - Polycarbonate lens 17 lb (7.7 kg) - Tempered glass lens 15 lb (6.8 kg) - Polycarbonate lens 45° stanchion mount: 18 lb (8.2 kg) - Tempered glass lens 14 lb (6.4 kg) - Polycarbonate lens Ceiling mount: 7 lb (7.7 kg) - Tempered glass lens 90° stanchion mount: 16 lb (7.2 kg) - Polycarbonate lens 19 lb (8.6 kg) - Tempered glass lens

Shipping weight: Add 2 lb (0.91 kg) to weights above

Impact rating: IK10 - Polycarbonate lens IK07 - Tempered glass lens

Cabling: 14" leads 1.02 mm 18 AWG

Electrical Specifications:

Operating voltage: 100-277 VAC 50/60 Hz, 120-250 VDC

Operating temperature: -40°F to +149°F (-40°C to +65°C)

EMC: FCC Title 47, Subpart B, Section 15,

Class A device CISPR-15

RF Immunity 20V/m 80MHz-1GHz.

Transient protection: 6 kV, 2 Ohm line-line and line-ground

Harmonics: IEC 61000-3-2, Class C

THD: < 20% **Power factor:** > 0.9

Construction:

Housing: Copper-free aluminum **Finish:** Superior dual coat finis

Superior dual coat finish - Sealed polyester topcoat

- Epoxy primer

Lens: Hard-coated polycarbonate

Tempered glass

Photometric Information:

CRI: 80

CCT: 5000K (cool white)

4000K (neutral white)

Optics: 360°

180° forward throw for 45° mounting

Wide for 0° mounting

All values typical unless otherwise stated (tolerance +/- 10%)

WARNING - INSTALLATION & SECONDARY RETENTION. Use of any Dialight products without proper installation (including secondary retention / netting) and periodic inspections could cause severe injury or death. Dialight recommends that all installations should use secondary retention / netting (appropriate to the installation environment) where applicable. It is the exclusive responsibility of the contractor, installer and/or end-user to: (a) determine the suitability of the product for its intended application; and, (b) ensure that the product is safely installed (with secondary retention / netting where appropriate) and in compliance with all applicable laws and regulations. To the extent permissible under applicable laws, Dialight disclaims all liability for personal injury and/or other damage resulting from any dislodgment or other dislocation of its products.

Project Information

3) When ordering Mounting Options "UMA" or "Retro-fit": Hardware Accessories = N

5) Lumen outputs shown are for Tempered Glass lens, 360° optic. For additional options please see page 21.

100-277 VAC, 120-250 VDC





Specifications



Part Number:			
Project:			
Fixture Type:	Date:		
Ordering Information			
AL - U	2		- N - G - N
Product Cert. Lens Material	Beam CCT & Oper. Lum Dist. CRI Voltage Typ		Elect. Coatings Battery Access.
Product Code	CCT & CRI	Mounting Options	Hardware Accessories
AL Area Light	C Cool White 5000K - 80 CRI	Retro-fit Adapter	N For Mounting Options -
	N Neutral White 4000K - 80 CRI	Universal Mounting Adapter (UMA)	A, C, F, G, H, K, M, S, U, V, W, Y (individual wire leads are terminated in adapter housing)
Certification	On and the self-self-self-self-self-self-self-self-	B Swivel Bracket, Locking 0°- 90° 316 Stainless Steel	W 10 ft (3 meter) Power Cable for Mounting Options - B, N
U UL 1598/A CSA 22.2 No. 250.0	Operating Voltage	N 3/4" NPT Pendant	
	2 100-277 VAC, 120-250 VDC	A Appleton Mercmaster III	
		C Crouse-Hinds - Champ	Electrical Accessories
	Lumen Type	G GE Filtr-Gard	N No Option
Lens Material		H Thomas & Betts Hazlux	
5 Polycarbonate - Diffused	3 3,100 Lumens	K Killark Certilite & Certilite V	
7 Tempered Glass - Clear	4 4,200 Lumens 6 5,700 Lumens	M Appleton Mercmaster II	
	·	P Holophane Petrolux II and III	Coatings
	7 7,300 Lumens 9 9,000 Lumens	F Ceiling Mount	G Gray (RAL 7040)
		R 90° Stanchion Mount (Slip)	
Beam Distribution	*For lumen output see page 21	S 45° Stanchion Mount	
A 180°	-	T 90° Stanchion Mount (NPT)	B. II
B 360°	Controls	U UMA - Mounting Hub	Battery
W Wide	D Dimming (0-10V)	V 0° Wall Mount	N No Option
	N No Option	W 45° Wall Mount	
		Y 34mm Conveyor Mount	
Notes			

DISCLAIMER. All product information provided is, to the best of Dialight's knowledge, accurate as of the date of publication. When ordering, refer to www.dialight.com for current versions of: (a) relevant product data sheets); (b) Dialight terms and conditions of sale; and, (c) the relevant product warranty. To the extent that any contract is deemed formed between Dialight and the purchaser of Dialight products and/or an end-user, versions of documents available at www.dialight.com as at the date of sale shall be the versions incorporated therein. In the event of any discrepancy between this document or information provided at www.dialight.com, the latter shall prevail.

4) When ordering Mounting Option U - UMA Mounting Hub HZXW01, HZXW45, HZXS45, HZXS90, HZXT90, HZXFM or HZXCV34 are required. See page 28 for details.

Vigilant® LED Area Light - 100-277 VAC, 120-250 VDC





			1	00-277	VAC, 120-250 VDC Mod	el		
Part Number	Initial Fixture Lumens	Wattage	lm/W	ССТ	Lens	Beam Distribution	Controls Option	Mounting
ALU-7AC2-9NNW-NGN	8,800	66	133	CW	Tempered Glass	180°	No Option	3/4" NPT
ALU-5AC2-9NNW-NGN	8,100	66	123	CW	Polycarbonate Diffused	180°	No Option	3/4" NPT
ALU-7BC2-9NNW-NGN	9,000	66	136	CW	Tempered Glass	360°	No Option	3/4" NPT
ALU-5BC2-9NNW-NGN	8,300	66	126	cw	Polycarbonate Diffused	360°	No Option	3/4" NPT
ALU-7AC2-7NNW-NGN	7,100	52	137	CW	Tempered Glass	180°	No Option	3/4" NPT
ALU-5AC2-7NNW-NGN	6,600	52	127	cw	Polycarbonate Diffused	180°	No Option	3/4" NPT
ALU-7BC2-7NNW-NGN	7,300	52	140	cw	Tempered Glass	360°	No Option	3/4" NPT
ALU-5BC2-7NNW-NGN	6,700	52	129	CW	Polycarbonate Diffused	360°	No Option	3/4" NPT
ALU-7WC2-7NNW-NGN	7,300	64	114	cw	Tempered Glass	Wide	No Option	3/4" NPT
ALU-5WC2-7NNW-NGN	6,700	64	105	cw	Polycarbonate Diffused	Wide	No Option	3/4" NPT
ALU-7AC2-6NNW-NGN	5,500	40	138	cw	Tempered Glass	180°	No Option	3/4" NPT
ALU-5AC2-6NNW-NGN	5,100	40	128	cw	Polycarbonate Diffused	180°	No Option	3/4" NPT
ALU-7BC2-6NNW-NGN	5,700	40	143	cw	Tempered Glass	360°	No Option	3/4" NPT
ALU-5BC2-6NNW-NGN	5,300	40	133	cw	Polycarbonate Diffused	360°	No Option	3/4" NPT
ALU-7AC2-4NNW-NGN	4,100	30	137	cw	Tempered Glass	180°	No Option	3/4" NPT
ALU-5AC2-4NNW-NGN	3,800	30	127	cw	Polycarbonate Diffused	180°	No Option	3/4" NPT
ALU-7BC2-4NNW-NGN	4,200	30	140	CW	Tempered Glass	360°	No Option	3/4" NPT
ALU-5BC2-4NNW-NGN	3,900	30	130	cw	Polycarbonate Diffused	360°	No Option	3/4" NPT
ALU-7AC2-3NNW-NGN	3,000	24	125	cw	Tempered Glass	180°	No Option	3/4" NPT
ALU-5AC2-3NNW-NGN	2,800	24	117	CW	Polycarbonate Diffused	180°	No Option	3/4" NPT
ALU-7BC2-3NNW-NGN	3,100	24	129	cw	Tempered Glass	360°	No Option	3/4" NPT
ALU-5BC2-3NNW-NGN	2,800	24	117	cw	Polycarbonate Diffused	360°	No Option	3/4" NPT
	1	00-277 VA	C, 120-25	50 VDC	Model with Retro-fit Ada	apters - Crouse Hind	s	
ALU-7BC2-7NCN-NGN	7,300	52	140	cw	Tempered Glass	360°	No Option	Retro-fit: Crouse Hin
ALU-5BC2-7NCN-NGN	6,700	52	129	CW	Polycarbonate Diffused	360°	No Option	Retro-fit: Crouse Hin
ALU-7BC2-6NCN-NGN	5,700	40	143	CW	Tempered Glass	360°	No Option	Retro-fit: Crouse Hin
ALU-5BC2-6NCN-NGN	5,300	40	133	cw	Polycarbonate Diffused	360°	No Option	Retro-fit: Crouse Hin
		100-27	77 VAC, 1	20-250	VDC Model with Retro-f	it Adapters - GE		
ALU-7BC2-7NGN-NGN	7,300	52	140	cw	Tempered Glass	360°	No Option	Retro-fit: GE
ALU-5BC2-7NGN-NGN	6,700	52	129	cw	Polycarbonate Diffused	360°	No Option	Retro-fit: GE
ALU-7BC2-6NGN-NGN	5,700	40	143	CW	Tempered Glass	360°	No Option	Retro-fit: GE
ALU-5BC2-6NGN-NGN	5,300	40	133	cw	Polycarbonate Diffused	360°	No Option	Retro-fit: GE

See ordering chart for additional options.

For DLC-approved products that require 0-10V dimming, replace the 9th character "N" with "D". ALU-7BC2-9NNW-NGN becomes ALU-7BC2-9DNW-NGN. 0-10V dimming products are supplied with a 5 conductor cable.

DISCLAIMER. All product information provided is, to the best of Dialight's knowledge, accurate as of the date of publication. When ordering, refer to www.dialight.com for current versions of: (a) relevant product documentation (including the relevant product data sheets); (b) Dialight terms and conditions of sale; and, (c) the relevant product warranty. To the extent that any contract is deemed formed between Dialight and the purchaser of Dialight products and/or an end-user, versions of documents available at www.dialight.com as at the date of sale shall be the versions incorporated therein. In the event of any discrepancy between this document or information provided at www.dialight.com, the latter shall prevail.











Vigilant® LED Area Light - 100-277 VAC, 120-250 VDC with Universal Mounting Adapter

						•		
		100-2	277 VAC,	120-25	0 VDC with Universal Mo	ounting Adapter		
Part Number	Initial Fixture Lumens	Wattage	lm/W	ССТ	Lens	Beam Distribution	Controls Option	Mounting
ALU-7AC2-7NUN-NGN	7,100	52	137	cw	Tempered Glass	180°	No Option	UMA Hub
ALU-5AC2-7NUN-NGN	6,600	52	127	cw	Polycarbonate Diffused	180°	No Option	UMA Hub
ALU-7BC2-7NUN-NGN	7,300	52	140	cw	Tempered Glass	360°	No Option	UMA Hub
ALU-5BC2-7NUN-NGN	6,700	52	129	CW	Polycarbonate Diffused	360°	No Option	UMA Hub
ALU-7AC2-6NUN-NGN	5,500	40	138	cw	Tempered Glass	180°	No Option	UMA Hub
ALU-5AC2-6NUN-NGN	5,100	40	128	CW	Polycarbonate Diffused	180°	No Option	UMA Hub
ALU-7BC2-6NUN-NGN	5,700	40	143	cw	Tempered Glass	360°	No Option	UMA Hub
ALU-5BC2-6NUN-NGN	5,300	40	133	cw	Polycarbonate Diffused	360°	No Option	UMA Hub
		ı		ı				
ALU-7AC2-7NSN-NGN	7,100	52	137	CW	Tempered Glass	180°	No Option	45° Stanchion
ALU-5AC2-7NSN-NGN	6,600	52	127	CW	Polycarbonate Diffused	180°	No Option	45° Stanchion
ALU-7AC2-6NSN-NGN	5,500	40	138	cw	Tempered Glass	180°	No Option	45° Stanchion
ALU-5AC2-6NSN-NGN	5,100	40	128	cw	Polycarbonate Diffused	180°	No Option	45° Stanchion
ALU-7AC2-4NSN-NGN	4,100	30	137	CW	Tempered Glass	180°	No Option	45° Stanchion
ALU-5AC2-4NSN-NGN	3,800	30	127	CW	Polycarbonate Diffused	180°	No Option	45° Stanchion
ALU-7AC2-7NWN-NGN	7,100	52	137	CW	Tempered Glass	180°	No Option	45° Wall
ALU-5AC2-7NWN-NGN	6,600	52	127	cw	Polycarbonate Diffused	180°	No Option	45° Wall
ALU-7AC2-6NWN-NGN	5,500	40	138	cw	Tempered Glass	180°	No Option	45° Wall
ALU-5AC2-6NWN-NGN	5,100	40	128	cw	Polycarbonate Diffused	180°	No Option	45° Wall
ALU-7AC2-4NWN-NGN	4,100	30	137	cw	Tempered Glass	180°	No Option	45° Wall
ALU-5AC2-4NWN-NGN	3,800	30	127	cw	Polycarbonate Diffused	180°	No Option	45° Wall
	i i	ı		1		l e	l	
ALU-7AC2-7NVN-NGN	7,100	52	137	CW	Tempered Glass	180°	No Option	0° Wall
ALU-5AC2-7NVN-NGN	6,600	52	127	CW	Polycarbonate Diffused	180°	No Option	0° Wall
ALU-7AC2-6NVN-NGN	5,500	40	138	CW	Tempered Glass	180°	No Option	0° Wall
ALU-5AC2-6NVN-NGN	5,100	40	128	CW	Polycarbonate Diffused	180°	No Option	0° Wall
ALU-7AC2-4NVN-NGN	4,100	30	137	CW	Tempered Glass	180°	No Option	0° Wall
ALU-5AC2-4NVN-NGN	3,800	30	127	CW	Polycarbonate Diffused	180°	No Option	0° Wall
ALU-7BC2-7NFN-NGN	7,100	52	137	CW	Tempered Glass	360°	No Option	Ceiling Mount
ALU-5BC2-7NFN-NGN	6,600	52	127	cw	Polycarbonate Diffused	360°	No Option	Ceiling Mount
ALU-7BC2-6NFN-NGN	5,500	40	138	cw	Tempered Glass	360°	No Option	Ceiling Mount
ALU-5BC2-6NFN-NGN	5,100	40	128	cw	Polycarbonate Diffused	360°	No Option	Ceiling Mount
ALU-7BC2-4NFN-NGN	4,100	30	137	cw	Tempered Glass	360°	No Option	Ceiling Mount
ALU-5BC2-4NFN-NGN	3,800	30	127	cw	Polycarbonate Diffused	360°	No Option	Ceiling Mount

See ordering chart for additional options.

For DLC-approved products that require 0-10V dimming, replace the 9th character "N" with "D". ALU-7BC2-9NNW-NGN becomes ALU-7BC2-9DNW-NGN. 0-10V dimming products are supplied with a 5 conductor cable.

DISCLAIMER. All product information provided is, to the best of Dialight's knowledge, accurate as of the date of publication. When ordering, refer to www.dialight.com for current versions of: (a) relevant product documentation (including the relevant product data sheets); (b) Dialight terms and conditions of sale; and, (c) the relevant product warranty. To the extent that any contract is deemed formed between Dialight and the purchaser of Dialight products and/or an end-user, versions of documents available at www.dialight.com as at the date of sale shall be the versions incorporated therein. In the event of any discrepancy between this document or information provided at www.dialight.com, the latter shall prevail.

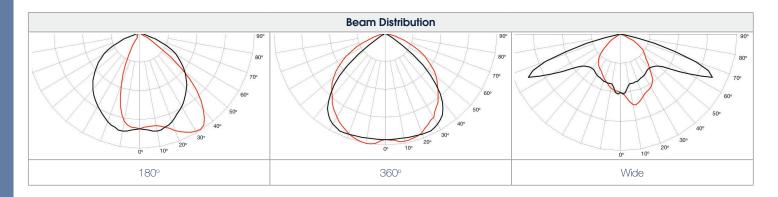
Lumen Tables

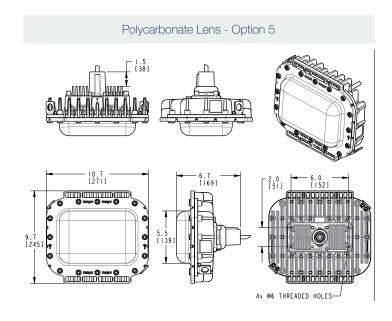
	100-277 VAC, 120-250 VDC									
Output Family	Beam Distribution	Lens	Wattage	Lumens 5000 CCT	5000 CCT lm/W	Lumens 4000 CCT	4000 CCT lm/W	Lumens 2700 CCT	2700 CCT lm/W	
		Tempered Glass		9000	136	8800	134	8200	124	
	360°	Class I, Div 1 Glass		8600	131	8400	128	7900	120	
9,000	0.000	Polycarbonate	66	8300	127	8100	123	7600	115	
9,000		Tempered Glass		8800	134	8600	131	8000	121	
	180°	Class I, Div 1 Glass		8400	128	8200	125	7700	117	
		Polycarbonate		8100	124	7900	120	7400	112	
		Tempered Glass		7300	140	7100	138	6700	129	
	360°	Class I, Div 1 Glass]	7000	135	6800	132	6400	123	
		Polycarbonate	52	6700	131	6500	126	6100	117	
		Tempered Glass	52	7100	138	6900	134	6500	125	
7,300	180°	Class I, Div 1 Glass]	6800	132	6600	128	6200	119	
		Polycarbonate		6600	128	6400	124	6000	115	
	Tempered Glass		7300	114	7100	112	6700	105		
	Wide	Class I, Div 1 Glass	64	7000	110	6800	107	6400	100	
		Polycarbonate		6700	106	6500	103	6100	95	
		Tempered Glass		5700	143	5500	140	5200	130	
	360°	Class I, Div 1 Glass		5400	137	5200	132	4900	123	
5,700		Polycarbonate	40	5300	133	5100	130	4800	120	
3,700		Tempered Glass	40	5500	140	5300	135	5000	125	
	180°	Class I, Div 1 Glass		5300	134	5100	130	4800	120	
		Polycarbonate		5100	130	4900	125	4600	115	
		Tempered Glass		4200	140	4100	137	3800	127	
	360°	Class I, Div 1 Glass		4000	134	3900	131	3600	120	
4,200		Polycarbonate	30	3900	130	3800	127	3900	130	
4,200		Tempered Glass] 30	4100	137	4000	134	4100	137	
	180°	Class I, Div 1 Glass]	3900	132	3800	127	3900	130	
		Polycarbonate		3800	127	3700	124	3400	113	
		Tempered Glass		3100	129	3000	127	2800	117	
	360°	Class I, Div 1 Glass		2900	124	2900	121	2600	108	
3,100		Polycarbonate	24	2800	120	2700	114	2500	104	
3,100		Tempered Glass	4	3000	127	2900	123	2700	113	
	180°	Class I, Div 1 Glass]	2900	121	2800	118	2600	108	
		Polycarbonate		2800	118	2700	114	2500	104	

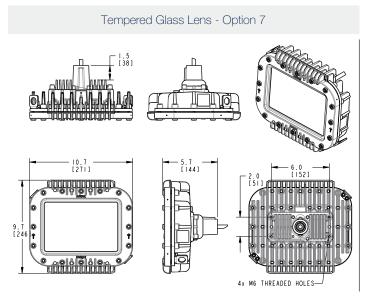
All values typical unless otherwise stated (tolerance +/- 10%) For lighting layouts, please find IES files at www.dialight.com

DISCLAIMER. All product information provided is, to the best of Dialight's knowledge, accurate as of the date of publication. When ordering, refer to www.dialight.com for current versions of: (a) relevant product documentation (including the relevant product data sheets); (b) Dialight terms and conditions of sale; and, (c) the relevant product warranty. To the extent that any contract is deemed formed between Dialight and the purchaser of Dialight products and/or an end-user, versions of documents available at www.dialight.com as at the date of sale shall be the versions incorporated therein. In the event of any discrepancy between this document or information provided at www.dialight.com, the latter shall prevail.

Beam Distribution & Dimensional Drawings







DISCLAIMER. All product information provided is, to the best of Dialight's knowledge, accurate as of the date of publication. When ordering, refer to www.dialight.com for current versions of: (a) relevant product documentation (including the relevant product data sheets); (b) Dialight terms and conditions of sale; and, (c) the relevant product warranty. To the extent that any contract is deemed formed between Dialight and the purchaser of Dialight products and/or an end-user, versions of documents available at www.dialight.com as at the date of sale shall be the versions incorporated therein. In the event of any discrepancy between this document or information provided at www.dialight.com, the latter shall prevail.

Accessories

Area Lights with Universal Mounting Adapter & Brackets Sold Separately



UMA Area Light ALx-xxxx-xxUx-xxN



Stanchion 45° HZXS45



Wall 45° HZXW45



Wall 0° HZXW01



Conveyor HZXCV34



Ceiling HZXFM



Stanchion 90° HZXS90 / HZXT90



Certified to: UL 50E • CSA C22.2 No. 94.2-07

HZXSTAN100S

- 1.00" (1.315" Pole OD) Slip-fit stanchion mount **HZXSTAN125S**
- 1.25" (1.660" Pole OD) Slip-fit stanchion mount **HZXSTAN150S**



- 2.00" (2.375" Pole OD) Slip-fit stanchion mount **HZXSTAN100T**
- 1.00" (1.315" Pole OD) NPT threaded stanchion mount **HZXSTAN125T**
- 1.25" (1.660" Pole OD) NPT threaded stanchion mount HZXSTAN150T
- 1.50" (1.900" Pole OD) NPT threaded stanchion mount **HZXSTAN200T**
- 2.00" (2.375" Pole OD) NPT threaded stanchion mount



HZXW3

- 316 stainless steel bracket
 HZXW7
- Aluminum bracket



HZXW4

- 316 stainless steel bracket with pipe clamp
- HZXW8
- Aluminum bracket with pipe clamp



Certified to: UL 50E • CSA C22.2 No. 94.2-07

HZXJB075

- 0.75" Ceiling / Wall / Pole mount junction box **HZXJB100**
- 1.00" Ceiling / Wall / Pole mount junction box HZXJB125
- 1.25" Ceiling / Wall / Pole mount junction box **HZXJB150**
- 1.50" Ceiling / Wall / Pole mount junction box



Certified to: UL 50E • UL 1203 ISA 12.12.01 • CSA C22.2 No. 94.2-07 HBXC1

• 0.75" NPT Ceiling mount



HZXSAFECBLS

Safety cable kit

Please reference spec sheet at www.dialight.com for all dimensional drawings of mounting options.

DISCLAIMER. All product information provided is, to the best of Dialight's knowledge, accurate as of the date of publication. When ordering, refer to www.dialight.com for current versions of: (a) relevant product documentation (including the relevant product data sheets); (b) Dialight terms and conditions of sale; and, (c) the relevant product warranty. To the extent that any contract is deemed formed between Dialight and the purchaser of Dialight products and/or an end-user, versions of documents available at www.dialight.com as at the date of sale shall be the versions incorporated therein. In the event of any discrepancy between this document or information provided at www.dialight.com, the latter shall prevail.

Retro-fit Options

Retro-fit adapters can be factory installed. See product ordering information for details.

Eaton's Crouse-Hinds - Champ®
GE Lighting Solutions - Filtr-Gard™
Holophane Petrolux® II, III
Thomas & Betts Hazlux®
Appleton® Mercmaster III
Appleton® Mercmaster II

Killark® Certilite® & Certilite® V

*Petrolux adapter available as a standalonne accessory only







Eaton's Crouse-Hinds - Champ® - HZXTHCH									
Pendant Ceiling Wall Stanchion Quad Mour									
APM2	CM2	TWM2	JM5	QM25					
APM3	CM3	TWM3	PM5						
HPM2									



GE Lighting Solutions – Filtr-Gard™ - HZXTHGE								
Pendant	Ceiling	Wall	Stanchion	Quad Mount				
3P	3F	3C	3W	5S				
4P	4F		4W	6S				
		_		5J, 6J				




Holophane® Petrolux II, III - HZXTHP3									
Pendant	dant Universal Stanchion Ceiling								
PD	UN	SA	CD	WL					
GH		ST	CE	W					
Р		А	B, C, D						

Please reference spec sheet at www.dialight.com for all dimensional drawings of retro-fit options.

DISCLAIMER. All product information provided is, to the best of Dialight's knowledge, accurate as of the date of publication. When ordering, refer to www.dialight.com for current versions of: (a) relevant product documentation (including the relevant product data sheets); (b) Dialight terms and conditions of sale; and, (c) the relevant product warranty. To the extent that any contract is deemed formed between Dialight and the purchaser of Dialight products and/or an end-user, versions of documents available at www.dialight.com as at the date of sale shall be the versions incorporated therein. In the event of any discrepancy between this document or information provided at www.dialight.com, the latter shall prevail.

Retro-fit Options



	Thomas & Betts Hazlux® - HZXTHTB								
Pendant Pendant Cone Flexible Pendant Ceiling Wall									
VP2	VA2	VF2	VC2	VB2					
VP3	VA3	VF3	VC3	VB3					
Wall	25° Angle Stanchion	25° AngleStanchion	Straight Stanchion	Straight Stanchion					
VB2-VIB	VS4	VS4-VIB	VL4	VL4-VIB					
VB3-VIB	VS5	VS5-VIB	VL5	VL5-VIB					



Appleton® Mercmaster III - HZXTHAP									
Pendant	Ceiling	Wall	Stanchion						
KPA- 75, 100	KPC-75	KPWB-75	KPS-125						
KPAF-75, 100	KPC-100	KPWB-100	KPS-150						
KPCH-75, 100			KPST-125						
			KPST-150						



Appleton® Mercmaster II - HZXTHM2									
Pendant Ceiling Wall Stanchion									
LPA-75	LPC-75	LPWB-75	LPS-125						
LPA-100	LPC-100	LPWB-100	LPS-150						




	Killark® Certilite® & Certilite® V - HZXTHKL									
Pendant	Ceiling	Wall	Stanchion							
VMA2B & VMA-2	VMX2B & VMX-2	VMB2B & VMB-2	VMD4B							
VMA3B & VMA-3	VMX3B & VMX-3	VMB3B & VMB-3	VMD5B							
VMC2B & VMC-2	VMX6B, 7B, 8B, 9B		VMS5B							
VMC3B & VMC-3		•								
VMF2B, 3B]									

Please reference spec sheet at www.dialight.com for all dimensional drawings of retro-fit options.

DISCLAIMER. All product information provided is, to the best of Dialight's knowledge, accurate as of the date of publication. When ordering, refer to www.dialight.com for current versions of: (a) relevant product documentation (including the relevant product data sheets); (b) Dialight terms and conditions of sale; and, (c) the relevant product warranty. To the extent that any contract is deemed formed between Dialight and the purchaser of Dialight products and/or an end-user, versions of documents available at www.dialight.com as at the date of sale shall be the versions incorporated therein. In the event of any discrepancy between this document or information provided at www.dialight.com, the latter shall prevail.

Vigilant® LED Linear

Low Profile - 10 year warranty

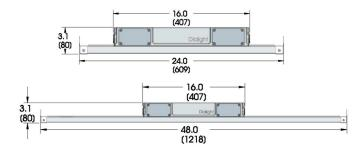


Certifications & Ratings

- UL 1598/A¹
- CSA C22.2 No. 2501
- IP66/67

¹ETL listed ²Internally tested

- NEMA 4X
- 2000 PSI hose-down rating²
- DLC Premium & Standard



Dimensions in inches [mm]

Mechanical Information:

Fixture weight: 4' - 11 lb (5.0 kg)

2' - 8 lb (3.6 kg)

Shipping weight: 4' - 12 lb (5.4 kg)

2' - 9 lb (4.1 kg)

Mounting: (4) 3/4" NPT openings

Optional swivel bracket - LPXW4
Optional low profile bracket - LPXW4LP

Variable Dimming:

Variable dimming control: 0-10 VDC

Dimming range: 10 VDC = 100% light output

0 VDC= 5% light output

Electrical Specifications:

Operating voltage: 100-277 VAC, 50/60Hz

120-250 VDC

Power consumption: See ordering information

Operating temp: $-40^{\circ}\text{F to } +149^{\circ}\text{F } (-40^{\circ}\text{C to } +65^{\circ}\text{C})$

EMC: FCC Title 47, Subpart B, Section 15,

Class A device. RF Immunity; 10V/m,

80MHz-1GHz

Surge protection: EN 61000-4-5

6 kV line-to-line 6 kV line-to-ground

Harmonics: IEC 61000-3-2 Class C

ATHD<20%

Power factor: > 0.9

Construction:

Finish: Superior dual coat finish

Sealed polyester topcoatChemical resistant epoxy primer

Lens: Polycarbonate

Photometric Information:

CRI: 80

CCT: 5000K (cool white)

4000K (neutral white)

IES files: Available at www.dialight.com

All values typical unless otherwise stated (tolerance +/- 10%)

WARNING - INSTALLATION & SECONDARY RETENTION. Use of any Dialight products without proper installation (including secondary retention / netting) and periodic inspections could cause severe injury or death. Dialight recommends that all installations should use secondary retention / netting (appropriate to the installation environment) where applicable. It is the exclusive responsibility of the contractor, installer and/or end-user to: (a) determine the suitability of the product for its intended application; and, (b) ensure that the product is safely installed (with secondary retention / netting where appropriate) and in compliance with all applicable laws and regulations. To the extent permissible under applicable laws, Dialight disclaims all liability for personal injury and/or other damage resulting from any dislodgment or other dislocation of its products.

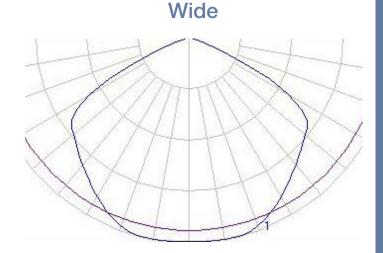
Vigilant® LED Linear - Low Profile - 10 year warranty



Part Number	l au atla	ODI	\\/-++	Fixture	Lumens	lm	/W	V-14	Lana	Beam
(x = CCT placeholder)	Length	CRI	Wattage	5000K	4000K	5000K	4000K	Voltage	Lens	Distribution
LKU-4M(x)2-9DNN-NGN	4'	80	70	9,600	9,300	137	132	100-277 VAC / 120-250 VDC	Clear Polycarbonate	Medium
LKU-5M(x)2-9DNN-NGN	4'	80	70	8,800	8,500	125	121	100-277 VAC / 120-250 VDC	Diffused Polycarbonate	Medium
LKU-4W(x)2-9DNN-NGN	4'	80	70	9,600	9,300	137	132	100-277 VAC / 120-250 VDC	Clear Polycarbonate	Wide
LKU-4M(x)2-7DNN-NGN	4'	80	52	7,250	6,950	139	134	100-277 VAC / 120-250 VDC	Clear Polycarbonate	Medium
LKU-5M(x)2-7DNN-NGN	4'	80	52	6,550	6,250	126	120	100-277 VAC / 120-250 VDC	Diffused Polycarbonate	Medium
LKU-4W(x)2-7DNN-NGN	4'	80	52	7,250	6,950	139	134	100-277 VAC / 120-250 VDC	Clear Polycarbonate	Wide
LJU-4M(x)2-5DNN-NGN	2'	80	37	4,750	4,500	128	122	100-277 VAC / 120-250 VDC	Clear Polycarbonate	Medium
LJU-5M(x)2-5DNN-NGN	2'	80	37	4,450	4,200	120	114	100-277 VAC / 120-250 VDC	Diffused Polycarbonate	Medium
LJU-4W(x)2-5DNN-NGN	2'	80	37	4,750	4,500	128	122	100-277 VAC / 120-250 VDC	Clear Polycarbonate	Wide

All values typical unless otherwise stated (tolerance +/- 10%) CCT placeholders - C=5000K (cool white), N= 4000K (neutral white) For additional ordering options, please consult factory.


Medium



DISCLAIMER. All product information provided is, to the best of Dialight's knowledge, accurate as of the date of publication. When ordering, refer to www.dialight.com for current versions of: (a) relevant product documentation (including the relevant product data sheets); (b) Dialight terms and conditions of sale; and, (c) the relevant product warranty. To the extent that any contract is deemed formed between Dialight and the purchaser of Dialight products and/or an end-user, versions of documents available at www.dialight.com as at the date of sale shall be the versions incorporated therein. In the event of any discrepancy between this document or information provided at www.dialight.com, the latter shall prevail.

Vigilant® LED Linear

Top Conduit - 10 year warranty

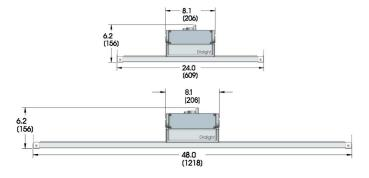


Certifications & Ratings

- UL 1598/A¹
- CSA C22.2 No. 250¹
- IP66/67

¹ETL listed ²Internally tested

- NEMA 4X
- 2000 PSI hose-down rating²
- DLC Premium & Standard



Dimensions in inches [mm]

Mechanical Information:

Fixture weight: 4' - 11 lb (5.0 kg)

2' - 8 lb (3.6 kg)

Shipping weight: 4' - 12 lb (5.4 kg)

2' - 9 lb (4.1 kg)

Mounting: (3) 3/4" NPT openings

Optional swivel bracket - LTXW4
Optional low profile bracket - LTXW4LP

Variable Dimming:

Variable dimming control: 0-10 VDC

Dimming range: 10 VDC = 100% light output

0 VDC= 5% light output

Electrical Specifications:

Operating voltage: 100-277 VAC, 50/60Hz

120-250 VDC

Power consumption: See ordering information

Operating temp: -40°F to +149°F (-40°C to +65°C)

EMC: FCC Title 47, Subpart B, Section 15, Class A device. RF Immunity; 10V/m,

80MHz-1GHz

Surge protection: EN 61000-4-5

6 kV line-to-line 6 kV line-to-ground

Harmonics: IEC 61000-3-2 Class C

ATHD<20%

Power factor: > 0.9

Construction:

Finish: Superior dual coat finish

- Sealed polyester topcoat

- Chemical resistant epoxy primer

Lens: Polycarbonate

Photometric Information:

CRI: 80

CCT: 5000K (cool white)

4000K (neutral white)

IES files: Available at www.dialight.com

All values typical unless otherwise stated (tolerance +/- 10%)

WARNING - INSTALLATION & SECONDARY RETENTION. Use of any Dialight products without proper installation (including secondary retention / netting) and periodic inspections could cause severe injury or death. Dialight recommends that all installations should use secondary retention / netting (appropriate to the installation environment) where applicable. It is the exclusive responsibility of the contractor, installer and/or end-user to: (a) determine the suitability of the product for its intended application; and, (b) ensure that the product is safely installed (with secondary retention / netting where appropriate) and in compliance with all applicable laws and regulations. To the extent permissible under applicable laws, Dialight disclaims all liability for personal injury and/or other damage resulting from any dislodgment or other dislocation of its products.

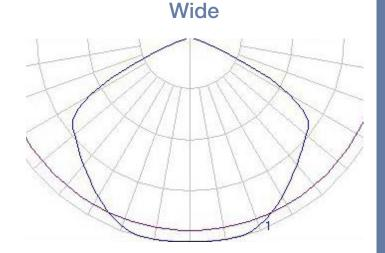
Vigilant® LED Linear - Top Conduit - 10 year warranty



Part Number	mber Length CRI Wattage Fixture Lumens Im/W		Voltore	Lens	Beam					
(x = CCT placeholder)	Length	CHI	Wattage	5000K	4000K	5000K	4000K	Voltage	Lens	Distribution
LHU-4M(x)2-9DNN-NGN	4'	80	70	9,600	9,300	137	132	100-277 VAC / 120-250 VDC	Clear Polycarbonate	Medium
LHU-5M(x)2-9DNN-NGN	4'	80	70	8,800	8,500	125	121	100-277 VAC / 120-250 VDC	Diffused Polycarbonate	Medium
LHU-4W(x)2-9DNN-NGN	4'	80	70	9,600	9,300	137	132	100-277 VAC / 120-250 VDC	Clear Polycarbonate	Wide
LHU-4M(x)2-7DNN-NGN	4'	80	52	7,250	6,950	139	134	100-277 VAC / 120-250 VDC	Clear Polycarbonate	Medium
LHU-5M(x)2-7DNN-NGN	4'	80	52	6,550	6,250	126	120	100-277 VAC / 120-250 VDC	Diffused Polycarbonate	Medium
LHU-4W(x)2-7DNN-NGN	4'	80	52	7,250	6,950	139	134	100-277 VAC / 120-250 VDC	Clear Polycarbonate	Wide
LGU-4M(x)2-5DNN-NGN	2'	80	37	4,750	4,500	128	122	100-277 VAC / 120-250 VDC	Clear Polycarbonate	Medium
LGU-5M(x)2-5DNN-NGN	2'	80	37	4,450	4,200	120	114	100-277 VAC / 120-250 VDC	Diffused Polycarbonate	Medium
LGU-4W(x)2-5DNN-NGN	2'	80	37	4,750	4,500	128	122	100-277 VAC / 120-250 VDC	Clear Polycarbonate	Wide

All values typical unless otherwise stated (tolerance +/- 10%) CCT placeholders - C=5000K (cool white), N= 4000K (neutral white) For additional ordering options, please consult factory.

Medium



DISCLAIMER. All product information provided is, to the best of Dialight's knowledge, accurate as of the date of publication. When ordering, refer to www.dialight.com for current versions of: (a) relevant product documentation (including the relevant product data sheets); (b) Dialight terms and conditions of sale; and, (c) the relevant product warranty. To the extent that any contract is deemed formed between Dialight and the purchaser of Dialight products and/or an end-user, versions of documents available at www.dialight.com as at the date of sale shall be the versions incorporated therein. In the event of any discrepancy between this document or information provided at www.dialight.com, the latter shall prevail.

347/480 VAC

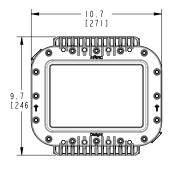


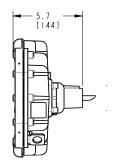
Certifications & Ratings*

- 5 year warranty
- L70 > 100,000h @ 25°C
- UL 1598/A
- CSA C22.2 No. 250

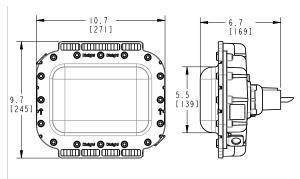
- NOM
- IP66 / 67
- NEMA 4X

Tempered Glass Lens





Polycarbonate Lens



Dimensions in inches [mm]

Mechanical Information:

Fixture weight: 10 lb (4.5 kg) - Polycarbonate lens 12 lb (5.5 kg) - Tempered glass lens with stainless steel bracket: 13 lb (5.9 kg) - Polycarbonate lens

15 lb (6.8 kg) - Tempered glass lens

Shipping weight: Add 2 lb (0.91 kg) to weights above

Cabling: 10' (3.5 m) 5 conductor SOOW 14" (0.4 m) 5 conductor SOOW

Terminal block option available for wall,

wall 45° and stanchion 45°

Impact rating: IK10 - Polycarbonate lens

IK07 - Tempered glass lens

Cabling: 10' STOOW 1.02 mm 18 AWG

Electrical Specifications:

Operating voltage: 347/480 VAC

Total system power

consumption: See table

Operating temperature: -40°F to +149°F (-40°C to +65°C)

EMC: FCC Title 47, Subpart B, Section 15,

Class A device CISPR-15

RF Immunity 20V/m 80MHz-1GHz.

Transient protection: 6 kV, 2 Ohm line-line and line-ground

Harmonics: IEC 61000-3-2, Class C

THD: < 20% Power factor: > 0.9

Construction:

Lens:

Housing: Copper-free aluminum Finish: Superior dual coat finish - Sealed polyester topcoat

- Epoxy primer

Hard-coated polycarbonate

Tempered glass

Photometric Information:

CRI:

CCT: 5000K (cool white)

Optics:

180° forward throw for 45° mounting

Wide for 0° mounting

All values typical unless otherwise stated (tolerance +/- 10%)

WARNING - INSTALLATION & SECONDARY RETENTION. Use of any Dialight products without proper installation (including secondary retention / netting) and periodic inspections could cause severe injury or death. Dialight recommends that all installations should use secondary retention / netting (appropriate to the installation environment) where applicable. It is the exclusive responsibility of the contractor, installer and/or end-user to: (a) determine the suitability of the product for its intended application; and, (b) ensure that the product is safely installed (with secondary retention / netting where appropriate) and in compliance with all applicable laws and regulations. To the extent permissible under applicable laws, Dialight disclaims all liability for personal injury and/or other damage resulting from any dislodgment or other dislocation of its products.

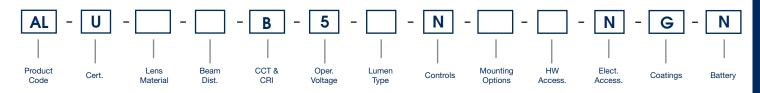
347/480 VAC



Project Information						
Part Number:						
Project:						
Fixture Type:		Date:				

Specifications						

Ordering Information



Product Code Cool White 5000K - 70 CRI AL Area Light Operating Voltage Certification 347/480 VAC UL 1598/A CSA 22.2 No. 250.0 Lumen Type

Lens Material Polycarbonate - Diffused Tempered Glass - Clear Beam Distribution 180° 360°

CCT & CRI

2,200 Lumens

4,000 Lumens

5,000 Lumens

6,000 Lumens

7,200 Lumens

*For lumen output see page 22

Controls

No Options

Mounting Options

Retro-fit Adapter

Universal Mounting Adapter (UMA)

Swivel Bracket, Locking 0°-90° 316 Stainless Steel

Ν 3/4" NPT Pendant

Appleton Mercmaster III

Crouse-Hinds - Champ

GE Filtr-Gard

Thomas & Betts Hazlux

Killark Certilite & Certilite V

Appleton Mercmaster II

Holophane Petrolux II and III

Ceiling Mount

90° Stanchion Mount (Slip)

45° Stanchion Mount

90° Stanchion Mount (NPT)

U UMA - Mounting Hub

0° Wall Mount

45° Wall Mount

34mm Conveyor Mount

Hardware Accessories

- For Mounting Options -A, C, F, G, H, K, M, S, U, V, W, Y (individual wire leads are terminated in adapter housing)
- 10 ft (3 meter) Power Cable for Mounting Options - B, N

Electrical Accessories

N No Option

Coatings

G Gray (RAL 7040)

Battery

N No Option

Notes

- 1) When using "UMA" or "Retro-fit" mounting options, Hardware Accessories = N.
- 2) Not all lumen options available for all voltage options, consult table.
- 3) When ordering Mounting Option U UMA Mounting Hub HZXW01, HZXW45, HZXS45, HZXS90, HZXT90, HZXFM or HZXCV34 are required. See page 28 for details.
- 4) Lumen outputs shown are for Tempered Glass lens, 360° optic. For additional options please see page 21.

DISCLAIMER. All product information provided is, to the best of Dialight's knowledge, accurate as of the date of publication. When ordering, refer to www.dialight.com for current versions of: (a) relevant product documentation (including the relevant product data sheets); (b) Dialight terms and conditions of sale; and, (c) the relevant product warranty. To the extent that any contract is deemed formed between Dialight and the purchaser of Dialight products and/or an end-user, versions of documents available at www.dialight.com as at the date of sale shall be the versions incorporated therein. In the event of any discrepancy between this document or information provided at www.dialight.com, the latter shall prevail.

DuroSite® LED Area Light - 347/480 VAC





347/480 VAC Model								
Part Number	Initial Fixture Lumens	Wattage	lm/W	ССТ	Lens	Beam Distribution	Controls Option	Mounting
ALU-7BB5-7NNW-NGN	7,000	68	103	CW	Tempered Glass	360°	No Option	3/4" NPT
ALU-5BB5-7NNW-NGN	6,900	68	101	CW	Poylcarbonate Diffused	360°	No Option	3/4" NPT
ALU-7AB5-7NNW-NGN	7,000	68	103	CW	Tempered Glass	180°	No Option	3/4" NPT
ALU-5AB5-7NNW-NGN	6,900	68	101	CW	Poylcarbonate Diffused	180°	No Option	3/4" NPT
ALU-7BB5-6NNW-NGN	6,000	58	103	CW	Tempered Glass	360°	No Option	3/4" NPT
ALU-5BB5-6NNW-NGN	5,700	58	98	CW	Poylcarbonate Diffused	360°	No Option	3/4" NPT
ALU-7AB5-6NNW-NGN	6,000	58	103	CW	Tempered Glass	180°	No Option	3/4" NPT
ALU-5AB5-6NNW-NGN	6,000	58	103	CW	Poylcarbonate Diffused	180°	No Option	3/4" NPT
ALU-7BB5-4NNW-NGN	4,000	38	105	CW	Tempered Glass	360°	No Option	3/4" NPT
ALU-5BB5-4NNW-NGN	4,000	38	105	CW	Poylcarbonate Diffused	360°	No Option	3/4" NPT
ALU-7AB5-4NNW-NGN	4,000	38	105	CW	Tempered Glass	180°	No Option	3/4" NPT
ALU-5AB5-4NNW-NGN	4,000	38	105	CW	Poylcarbonate Diffused	180°	No Option	3/4" NPT
	1	00-277 VA	C, 120-2	50 VDC	Model with Retro-fit Ada	apters - Crouse Hind	s	
ALU-7BB5-6NCN-NGN	6,000	58	103	CW	Tempered Glass	360°	No Option	Retro-fit: Crouse Hinds
ALU-5BB5-6NCN-NGN	6,000	58	103	CW	Poylcarbonate Diffused	360°	No Option	Retro-fit: Crouse Hinds
ALU-7AB5-6NCN-NGN	6,000	58	103	CW	Tempered Glass	180°	No Option	Retro-fit: Crouse Hinds
ALU-5AB5-6NCN-NGN	6,000	58	103	cw	Poylcarbonate Diffused	180°	No Option	Retro-fit: Crouse Hinds

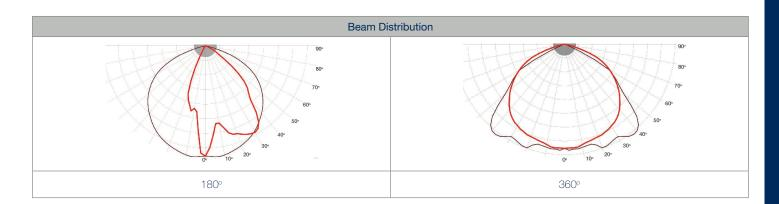
See ordering chart for additional options.

WARNING - INSTALLATION & SECONDARY RETENTION. Use of any Dialight products without proper installation (including secondary retention / netting) and periodic inspections could cause severe injury or death. Dialight recommends that all installations should use secondary retention / netting (appropriate to the installation environment) where applicable. It is the exclusive responsibility of the contractor, installer and/or end-user to: (a) determine the suitability of the product for its intended application; and, (b) ensure that the product is safely installed (with secondary retention / netting where appropriate) and in compliance with all applicable laws and regulations. To the extent permissible under applicable laws, Dialight disclaims all liability for personal injury and/or other damage resulting from any dislodgment or other dislocation of its products.

Lumen Tables & Beam Distribution

347/480 VAC							
Output Family	Beam Distribution	Lens	Wattage	Lumens 5000 CCT	5000 CCT lm/W	Lumens 4000 CCT	4000 CCT lm/W
	Tempered Glass		7200	107	7100	104	
	360°	Class I, Div 1 Glass	1 [6900	102	6800	100
7.050	ĺ	Polycarbonate	68	6900	102	6800	100
7,250		Tempered Glass	7 68 [7200	107	7100	104
	180°	Class I, Div 1 Glass	1 Г	6900	102	6800	100
	Ī	Polycarbonate	1 [6900	102	6800	100
		Tempered Glass		6000	103	5800	101
	360°	Class I, Div 1 Glass	1 [5700	99	5600	97
0.000	ĺ	Polycarbonate	58	5700	99	5600	97
6,000		Tempered Glass	7 58 [6000	103	5800	101
180°	180°	Class I, Div 1 Glass	1	5700	99	5600	97
	Ī	Polycarbonate	1 [5700	99	5600	97
360°		Tempered Glass		5000	106	4900	104
	360°	Class I, Div 1 Glass	1 [4800	102	4700	100
		Polycarbonate	7 ₄₇ [4800	102	4700	100
5,000		Tempered Glass	47	5000	106	4900	104
	180°	Class I, Div 1 Glass	1 [4800	106	4700	100
	ĺ	Polycarbonate	1 [4800	102	4700	100
4,100	Wide	Polycarbonate	55	4100	75	4000	73
		Tempered Glass		4000	105	3900	103
	360°	Class I, Div 1 Glass	1 Г	3800	101	3700	99
4.000		Polycarbonate	38	3800	101	3700	99
4,000		Tempered Glass	36	4000	105	3900	103
	180°	Class I, Div 1 Glass	1 [3800	101	3700	99
		Polycarbonate		3800	101	3700	99
		Tempered Glass		2200	105	2200	105
	360°	Class I, Div 1 Glass] [2200	105	2200	105
0.000	ĺ	Polycarbonate] 21	2200	105	2200	105
2,200		Tempered Glass	7 21 [2200	105	2200	105
	180°	Class I, Div 1 Glass		2200	105	2200	105
	ĺ	Polycarbonate	7	2200	105	2200	105

All values typical unless otherwise stated (tolerance +/- 10%) For lighting layouts, please find IES files at www.dialight.com



DISCLAIMER. All product information provided is, to the best of Dialight's knowledge, accurate as of the date of publication. When ordering, refer to www.dialight.com for current versions of: (a) relevant product documentation (including the relevant product data sheets); (b) Dialight terms and conditions of sale; and, (c) the relevant product warranty. To the extent that any contract is deemed formed between Dialight and the purchaser of Dialight products and/or an end-user, versions of documents available at www.dialight.com as at the date of sale shall be the versions incorporated therein. In the event of any discrepancy between this document or information provided at www.dialight.com, the latter shall prevail.

Accessories

Area Lights with Universal Mounting Adapter & Brackets Sold Separately



UMA Area Light ALx-xxxx-xxUx-xxN



Stanchion 45° HZXS45



Wall 45° HZXW45



Wall 0° HZXW01



Conveyor HZXCV34



Ceiling **HZXFM**



Stanchion 90° HZXS90 / HZXT90



Certified to: UL 50E • CSA C22.2 No. 94.2-07 HZXSTAN100S

- 1.00" (1.315" Pole OD) Slip-fit stanchion mount HZXSTAN125S
- 1.25" (1.660" Pole OD) Slip-fit stanchion mount HZXSTAN150S



- 2.00" (2.375" Pole OD) Slip-fit stanchion mount HZXSTAN100T
- 1.00" (1.315" Pole OD) NPT threaded stanchion mount **HZXSTAN125T**
- 1.25" (1.660" Pole OD) NPT threaded stanchion mount **HZXSTAN150T**
- 1.50" (1.900" Pole OD) NPT threaded stanchion mount **HZXSTAN200T**
- 2.00" (2.375" Pole OD) NPT threaded stanchion mount



HZXW3

- · 316 stainless steel bracket HZXW7
- Aluminum bracket



HZXW4

- 316 stainless steel bracket with pipe clamp
- · Aluminum bracket with pipe clamp



Certified to: UL 50E • CSA C22.2 No. 94.2-07

HZXJB075

- 0.75" Ceiling / Wall / Pole mount junction box HZXJB100
- 1.00" Ceiling / Wall / Pole mount junction box HZXJB125
- 1.25" Ceiling / Wall / Pole mount junction box HZXJB150
- 1.50" Ceiling / Wall / Pole mount junction box



Certified to: UL 50E • UL 1203 ISA 12.12.01 • CSA C22.2 No. 94.2-07 HBXC1

• 0.75" NPT Ceiling mount



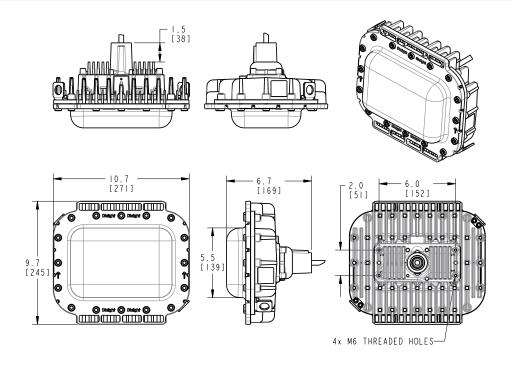
HZXSAFECBLS

Safety cable kit

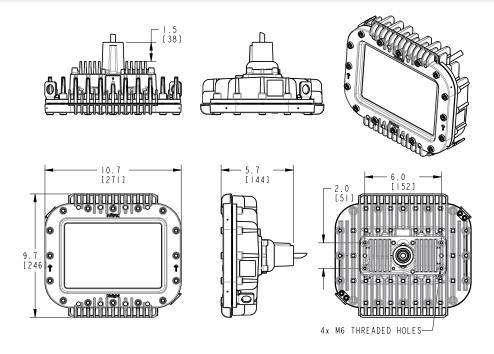
DISCLAIMER. All product information provided is, to the best of Dialight's knowledge, accurate as of the date of publication. When ordering, refer to www.dialight.com for current versions of: (a) relevant product data sheets); (b) Dialight terms and conditions of sale; and, (c) the relevant product warranty. To the extent that any contract is deemed formed between Dialight and the purchaser of Dialight products and/or an end-user, versions of documents available at www.dialight.com as at the date of sale shall be the versions incorporated therein. In the event of any discrepancy between this document or information provided at www.dialight.com, the latter shall prevail.

Dimensional Drawings

Polycarbonate Lens - Option 5



Tempered Glass Lens - Option 7



DISCLAIMER. All product information provided is, to the best of Dialight's knowledge, accurate as of the date of publication. When ordering, refer to www.dialight.com for current versions of: (a) relevant product documentation (including the relevant product data sheets); (b) Dialight terms and conditions of sale; and, (c) the relevant product warranty. To the extent that any contract is deemed formed between Dialight and the purchaser of Dialight products and/or an end-user, versions of documents available at www.dialight.com as at the date of sale shall be the versions incorporated therein. In the event of any discrepancy between this document or information provided at www.dialight.com, the latter shall prevail.

www.dialight.com 7⁻

Retro-fit Options

Retro-fit adapters can be factory installed. See product ordering information for details.

Eaton's Crouse-Hinds - Champ®
GE Lighting Solutions - Filtr-Gard™
Holophane Petrolux® II, III
Thomas & Betts Hazlux®
Appleton® Mercmaster III
Appleton® Mercmaster II
Killark® Certilite® & Certilite® V

*Petrolux adapter available as a standalonne accessory only





Eaton's Crouse-Hinds - Champ® - HZXTHCH							
Pendant	Ceiling	Wall	Stanchion	Quad Mount			
APM2	CM2	TWM2	JM5	QM25			
APM3	CM3	TWM3	PM5				
HPM2							



GE Lighting Solutions – Filtr-Gard™ - HZXTHGE							
Pendant Ceiling Wall Stanchion Quad Mount							
3P	3F	3C	3W	5S			
4P	4F		4W	6S			
				5J, 6J			



Holophane® Petrolux II, III - HZXTHP3							
Pendant Universal Stanchion Ceiling Wall							
PD	UN	SA	CD	WL			
GH		ST	CE	W			
Р		А	B, C, D				

Please reference spec sheet at www.dialight.com for all dimensional drawings of retro-fit options.

DISCLAIMER. All product information provided is, to the best of Dialight's knowledge, accurate as of the date of publication. When ordering, refer to www.dialight.com for current versions of: (a) relevant product documentation (including the relevant product data sheets); (b) Dialight terms and conditions of sale; and, (c) the relevant product warranty. To the extent that any contract is deemed formed between Dialight and the purchaser of Dialight products and/or an end-user, versions of documents available at www.dialight.com as at the date of sale shall be the versions incorporated therein. In the event of any discrepancy between this document or information provided at www.dialight.com, the latter shall prevail.

DuroSite® LED Area Light

Retro-fit Options



Thomas & Betts Hazlux® - HZXTHTB											
Pendant	Pendant Cone	Pendant Cone Flexible Pendant Ceiling Wall									
VP2	VA2	VF2	VC2	VB2							
VP3	VA3	VF3	VC3	VB3							
Wall	25° Angle Stanchion	25° AngleStanchion	Straight Stanchion	Straight Stanchion							
VB2-VIB	VS4	VS4-VIB	VL4	VL4-VIB							
VB3-VIB	VS5	VS5-VIB	VL5	VL5-VIB							



Appleton® Mercmaster III - HZXTHAP									
Pendant Ceiling Wall Stanchion									
KPA- 75, 100	KPC-75	KPWB-75	KPS-125						
KPAF-75, 100	KPC-100	KPWB-100	KPS-150						
KPCH-75, 100			KPST-125						
			KPST-150						



Appleton® Mercmaster II - HZXTHM2											
Pendant	Pendant Ceiling Wall Stanchion										
LPA-75	LPC-75	LPWB-75	LPS-125								
LPA-100	LPC-100	LPWB-100	LPS-150								



Killark® Certilite® & Certilite® V - HZXTHKL										
Pendant	Ceiling	Wall	Stanchion							
VMA2B & VMA-2	VMX2B & VMX-2	VMB2B & VMB-2	VMD4B							
VMA3B & VMA-3	VMX3B & VMX-3	VMB3B & VMB-3	VMD5B							
VMC2B & VMC-2	VMX6B, 7B, 8B, 9B		VMS5B							
VMC3B & VMC-3										
VMF2B, 3B										

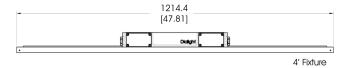
Please reference spec sheet at www.dialight.com for all dimensional drawings of retro-fit options.

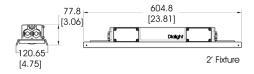
DISCLAIMER. All product information provided is, to the best of Dialight's knowledge, accurate as of the date of publication. When ordering, refer to www.dialight.com for current versions of: (a) relevant product data sheets); (b) Dialight terms and conditions of sale; and, (c) the relevant product warranty. To the extent that any contract is deemed formed between Dialight and the purchaser of Dialight products and/or an end-user, versions of documents available at www.dialight.com as at the date of sale shall be the versions incorporated therein. In the event of any discrepancy between this document or information provided at www.dialight.com, the latter shall prevail.

DuroSite® LED Linear - Low Profile

Technical Specifications







Dimensions in inches [mm]

Certifications & Ratings

• UL 1598/A*

NEMA 4X

• CSA C22.2 No. 250*

• 5 year warranty

IP66/67

*ETL listed

Mechanical Information:

Fixture weight:

4' - 10 lb (4.5 kg) 2' - 7 lb (3.2 kg)

Shipping weight:

4' - 11 lb (5.0 kg) 2' - 8 lb (3.6 kg)

Mounting:

(4) 3/4" NPT openings

Optional swivel bracket - LPXW4 Optional low profile bracket - LPXW4LP

Electrical Specifications:

Operating voltage:

100-277 VAC, 50/60Hz

Power consumption:

See ordering information

Operating temp:

-40°F to +149°F (-40°C to +65°C)

Harmonics:

IEC 61000-3-2

Noise requirements/EMC: FCC Title 47, Subpart B, Section 15, Class A device. RF Immunity; 10V/m,

80MHz-1GHz

Surge protection:

EN 61000-4-5 4 kV line-to-line

4 kV line-to-ground

THD:

< 20%

Power factor:

> 0.9

Power supply equipped with inline fuse

Construction:

Finish:

Superior dual coat finish - Sealed polyester topcoat

- Chemical resistant epoxy primer

Lens:

Polycarbonate

Photometric Information:

CRI:

CCT:

5000K (cool white) 4000K (neutral white)

IES files:

Available at www.dialight.com

All values typical unless otherwise stated (tolerance +/- 10%)

WARNING - INSTALLATION & SECONDARY RETENTION. Use of any Dialight products without proper installation (including secondary retention / netting) and periodic inspections could cause severe injury or death. Dialight recommends that all installations should use secondary retention / netting (appropriate to the installation environment) where applicable. It is the exclusive responsibility of the contractor, installer and/or end-user to: (a) determine the suitability of the product for its intended application; and, (b) ensure that the product is safely installed (with secondary retention / netting where appropriate) and in compliance with all applicable laws and regulations. To the extent permissible under applicable laws, Dialight disclaims all liability for personal injury and/or other damage resulting from any dislodgment or other dislocation of its products.

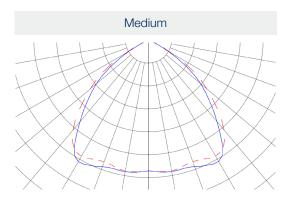
DuroSite® LED Linear - Low Profile

Ordering Information & Accessories

Part Number	Length	CRI	Fixture Lumens	Watt	lm/W	Voltage	ССТ	Lens	Beam Distribution
LPM3C4M2P	4'	80	7,900	60	132	100-277 VAC	5000K (cool white)	Clear Polycarbonate	Medium
LPM3C4H2W	4'	80	7,100	60	118	100-277 VAC	5000K (cool white)	Diffused Polycarbonate	Medium
LPM3N4M2P	4'	80	7,300	60	122	100-277 VAC	4000K (neutral white)	Clear Polycarbonate	Medium
LPM3N4H2W	4'	80	6,700	60	112	100-277 VAC	4000K (neutral white)	Diffused Polycarbonate	Medium
LPM3C4D2P	2'	80	3,850	29	133	100-277 VAC	5000K (cool white)	Clear Polycarbonate	Medium
LPM3C4B2W	2'	80	3,500	29	121	100-277 VAC	5000K (cool white)	Diffused Polycarbonate	Medium
LPM3N4D2P	2'	80	3,600	29	124	100-277 VAC	4000K (neutral white)	Clear Polycarbonate	Medium
LPM3N4B2W	2'	80	3,300	29	114	100-277 VAC	4000K (neutral white)	Diffused Polycarbonate	Medium

All values typical unless otherwise stated (tolerance +/- 10%).

The part numbers in the above table are provided in 5000K (cool white). To order part numbers in 4000K (neutral white), please change the 5th character to an $\underline{\mathbf{N}}$. Ex. LPM3 $\underline{\mathbf{C}}$ 4M2P becomes LPM3 $\underline{\mathbf{N}}$ 4M2P.





LPXW4

- 316 stainless steel mounting bracket
- Can be angled at 0°, 30°, 45°, 60° & 90°



LPXW4LP

- 316 stainless steel low profile mounting bracket
- Can be angled at 0° and 15°



LTXSAFEKIT

 Stainless steel safety cable kit for secondary retention



LTXENDCAPKIT

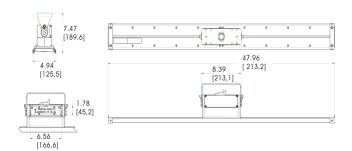
 304 stainless steel chain mount and secondary retention bracket

DISCLAIMER. All product information provided is, to the best of Dialight's knowledge, accurate as of the date of publication. When ordering, refer to www.dialight.com for current versions of: (a) relevant product data sheets); (b) Dialight terms and conditions of sale; and, (c) the relevant product warranty. To the extent that any contract is deemed formed between Dialight and the purchaser of Dialight products and/or an end-user, versions of documents available at www.dialight.com as at the date of sale shall be the versions incorporated therein. In the event of any discrepancy between this document or information provided at www.dialight.com, the latter shall prevail.

DuroSite® LED Linear - Top Conduit

Technical Specifications





Dimensions in inches [mm]

Certifications & Ratings

• UL 1598/A*

• NEMA 4X

• CSA C22.2 No. 250*

• 5 year warranty

IP66

*FTL listed

Mechanical Information:

Fixture weight:

4' - 10 lb (4.5 kg) 2' - 7 lb (3.2 kg)

Shipping weight: 4' - 11 lb (5.0 kg)

2' - 8 lb (3.6 kg)

Mounting: (3) 3/4" NPT openings

Optional swivel bracket - LTXW4
Optional low profile bracket - LTXW4LP

Electrical Specifications:

Operating voltage: 100-277 VAC, 50/60Hz

Power consumption: See ordering information

Operating temp: -40°F to +149°F (-40°C to +65°C)

Harmonics: IEC 61000-3-2

Noise requirements/EMC: FCC Title 47, Subpart B, Section 15,

Class A device. RF Immunity; 10V/m,

80MHz-1GHz

Surge protection: EN 61000-4-5

4 kV line-to-line 4 kV line-to-ground

THD: < 20% **Power factor:** > 0.9

Power supply equipped with inline fuse

Construction:

Finish: Superior dual coat finish

Sealed polyester topcoatChemical resistant epoxy primer

Lens: Polycarbonate

Photometric Information:

CRI: 80

CCT: 5000K (cool white)

4000K (neutral white)

IES files: Available at www.dialight.com

All values typical unless otherwise stated (tolerance +/- 10%)

WARNING - INSTALLATION & SECONDARY RETENTION. Use of any Dialight products without proper installation (including secondary retention / netting) and periodic inspections could cause severe injury or death. Dialight recommends that all installations should use secondary retention / netting (appropriate to the installation environment) where applicable. It is the exclusive responsibility of the contractor, installer and/or end-user to: (a) determine the suitability of the product for its intended application; and, (b) ensure that the product is safely installed (with secondary retention / netting where appropriate) and in compliance with all applicable laws and regulations. To the extent permissible under applicable laws, Dialight disclaims all liability for personal injury and/or other damage resulting from any dislodgment or other dislocation of its products.

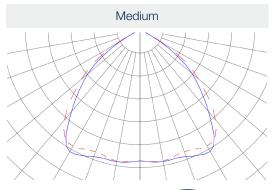
DuroSite® LED Linear - Top Conduit

Ordering Information & Accessories

Part Number	Length	CRI	Fixture Lumens	Watt	lm/W	Voltage	ССТ	Lens	Beam Distribution
LTM3C4M2P	4'	80	7,900	60	132	100-277 VAC	5000K (cool white)	Clear Polycarbonate	Medium
LTM3C4H2W	4'	80	7,100	60	118	100-277 VAC	5000K (cool white)	Diffused Polycarbonate	Medium
LTM3N4M2P	4'	80	7,300	60	122	100-277 VAC	4000K (neutral white)	Clear Polycarbonate	Medium
LTM3N4H2W	4'	80	6,700	60	112	100-277 VAC	4000K (neutral white)	Diffused Polycarbonate	Medium
LTM3C4D2P	2'	80	3,850	29	133	100-277 VAC	5000K (cool white)	Clear Polycarbonate	Medium
LTM3C4B2W	2'	80	3,500	29	121	100-277 VAC	5000K (cool white)	Diffused Polycarbonate	Medium
LTM3N4D2P	2'	80	3,600	29	124	100-277 VAC	4000K (neutral white)	Clear Polycarbonate	Medium
LTM3N4B2W	2'	80	3,300	29	114	100-277 VAC	4000K (neutral white)	Diffused Polycarbonate	Medium

All values typical unless otherwise stated (tolerance +/- 10%).

Part numbers listed in the table above are cool white. For neutral white model, replace the 5th character with N. Ex. LTM3Q4D2P becomes LTM3N4D2P





LTXW4

- · Mounting bracket
- Can be angled at 0°, 30°, 45°, 60° & 90°



LTXW4LP

- Mounting bracket
- Can be angled at 0° and 15°



LTXSAFEKIT

 Stainless steel safety cable kit for secondary retention



LTXENDCAPKIT

 304 stainless steel chain mount and secondary retention bracket



LTXLSXW4

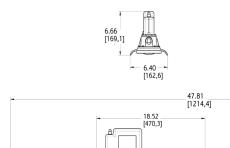
 Retrofit bracket adapter used to connect LTM model fixtures to an existing LSXW4 bracket

DISCLAIMER. All product information provided is, to the best of Dialight's knowledge, accurate as of the date of publication. When ordering, refer to www.dialight.com for current versions of: (a) relevant product documentation (including the relevant product data sheets); (b) Dialight terms and conditions of sale; and, (c) the relevant product warranty. To the extent that any contract is deemed formed between Dialight and the purchaser of Dialight products and/or an end-user, versions of documents available at www.dialight.com as at the date of sale shall be the versions incorporated therein. In the event of any discrepancy between this document or information provided at www.dialight.com, the latter shall prevail.

DuroSite® LED Linear - Battery Backup

Technology Specifications





Dimensions in inches [mm]

Certifications & Ratings*

• UL 1598/A*

IP66

• UL 924*

• NEMA 4X

• CSA C22.2 No. 250*

• 5 year warranty

*ETL listed

Mechanical Information:

Fixture weight: 18 lb (8.2 kg)
Shipping weight: 21 lb (9.5 kg)

Mounting: (1) Threaded 3/4" NPT side

(2) Threaded 3/4" NPT ends

Electrical Specifications:

Operating voltage: 120-277 VAC, 50/60Hz

Power consumption: 85W

Operating temp: -4°F to +149°F (-20°C to +65°C)

Battery: 3.6V 10Ah Nimh

Battery life*: 3 years
Battery duration*: > 3 hours

Lumen output in

Battery Mode: 450lm

Harmonics: IEC 61000-3-2

Noise requirements/EMC: FCC Title 47, Subpart B, Section 15,

Class A device. RF Immunity; 10V/m,

80MHz-1GHz

Surge protection: EN 61000-4-5

1 kV line to line 2 kV line to ground

THD: < 20%

Power factor: > 0.9

Construction:

Finish: Superior dual coat finish

Sealed polyester topcoatChemical resistant epoxy primer

Lens¹: Polycarbonate

Photometric Information:

Light output in

emergency mode: 450 lumens

CRI: 75

CCT: 5000K (cool white)

4000K (neutral white)

IES files: Available upon request

All values typical unless otherwise stated (tolerance +/- 10%)

WARNING - INSTALLATION & SECONDARY RETENTION. Use of any Dialight products without proper installation (including secondary retention / netting) and periodic inspections could cause severe injury or death. Dialight recommends that all installations should use secondary retention / netting (appropriate to the installation environment) where applicable. It is the exclusive responsibility of the contractor, installation and/or end-user to: (a) determine the suitability of the product for its intended application; and, (b) ensure that the product is safely installed (with secondary retention / netting where appropriate) and in compliance with all applicable laws and regulations. To the extent permissible under applicable laws, Dialight disclaims all liability for personal injury and/or other damage resulting from any dislodgment or other dislocation of its products.

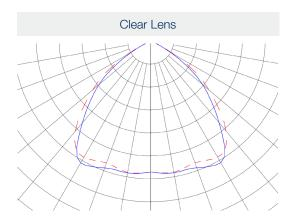
DuroSite® LED Linear - Battery Backup

Ordering Information & Accessories

Part Number	Length	Туре	CRI	Fixture Lumens	Watt	lm/W	Warranty	Voltage	CCT	Lens	Beam Distribution
LSM3C4MEP	4'	Sustained	75	7,000	85	82	3yr	120- 277 VAC	5000K (cool white)	Clear Polycarbonate	Medium
LSM3C4MNP	4'	Maintained	75	7,000	85	82	3yr	120-277 VAC	5000K (cool white)	Clear Polycarbonate	Medium

All values typical unless otherwise stated (tolerance +/- 10%).

The part numbers in the above table are provided in Cool White. To order part numbers in Neutral White, please change the 5th character to an $\underline{\mathbf{N}}$. Ex. LSM3 $\underline{\mathbf{C}}$ 4MEP becomes LSM3 $\underline{\mathbf{N}}$ 4MEP





LSXW4

- Aluminum mounting bracket
- Can be angled at 0°, 30°, 45°, 60° & 90°



LSXENDCAPKIT

• 304 stainless steel chain mounting brackets



HZXSAFEKIT

• Stainless steel safety cable kit

DISCLAIMER. All product information provided is, to the best of Dialight's knowledge, accurate as of the date of publication. When ordering, refer to www.dialight.com for current versions of: (a) relevant product documentation (including the relevant product data sheets); (b) Dialight terms and conditions of sale; and, (c) the relevant product warranty. To the extent that any contract is deemed formed between Dialight and the purchaser of Dialight products and/or an end-user, versions of documents available at www.dialight.com as at the date of sale shall be the versions incorporated therein. In the event of any discrepancy between this document or information provided at www.dialight.com, the latter shall prevail.

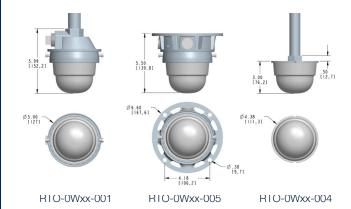
DuroSite® LED RTO Area Light

Technical Specifications



Certifications & Ratings

- 5 year warranty
- UL 1598
- IP66



Dimensions in inches [mm]

Mechanical Information:

Fixture weight: RTO0Wxx001: 2.5 lbs (1.13 kg)

RTO0Wxx005: 3.2 lbs (1.45 kg) RTO0Wxx004: 0.8 lbs (0.36 Kg)

Shipping weight: RTO0Wxx001: 3.0 lbs (1.36 kg)

RTO0Wxx005: 4.5 lbs (2.04 kg) RTO0Wxx004: 1.4 lbs (0.64 Kg)

Mounting:

Pendant Mount: 1" & 3/4" NPT reducer bi-directional

Ceiling Mount: 3/4" NPT 5-way surfac
Pendant Mount: 3/4" NPT threaded conduit

Electrical Specifications:

Operating Voltage: 100 - 277V AC, 50/60 Hz

12 - 48V DC

Total system power

consumption: See table

Operating Temp: -40°F to +133°F (-40°C to +55°C)

Harmonics: IEC 61000-3-2

Noise requirement /EMC: FCC Title 47, Subpart B, Section 15,

class A device. RF Immunity; 10V/m, 80MHz-1GHz

Transient protection: 1 kV line to line

2 kV line to ground

THD: <20% **Power Factor:** > 0.9

Construction:

Housing: Copper free aluminum

Finish: Superior dual coat finish

Sealed polyester topcoat Chemical-resistant epoxy prime

Lens: UV stabilized abrasion resistant

polycarbonate

Photometric Information:

CRI: 75

CCT: 6000K (cool white)

All values typical unless otherwise stated (tolerance +/- 10%)

WARNING - INSTALLATION & SECONDARY RETENTION. Use of any Dialight products without proper installation (including secondary retention / netting) and periodic inspections could cause severe injury or death. Dialight recommends that all installations should use secondary retention / netting (appropriate to the installation environment) where applicable. It is the exclusive responsibility of the contractor, installer and/or end-user to: (a) determine the suitability of the product for its intended application; and, (b) ensure that the product is safely installed (with secondary retention / netting where appropriate) and in compliance with all applicable laws and regulations. To the extent permissible under applicable laws, Dialight disclaims all liability for personal injury and/or other damage resulting from any dislodgment or other dislocation of its products.

DuroSite® LED RTO Area Light

Ordering Information & Accessories

Part Number	Туре	Type Fixture Lumens Watt Im/W Voltage C		ССТ	Lens	Beam Distribution				
	Standard models - 100-277 VAC									
RTO0W17005	Ceiling mount with junction box	800	8	100	100-277 VAC	6000K (cool white)	Clear polycarbonate	Circular		
RTO0W17004	Pendant mount	800	8	100	100-277 VAC	6000K (cool white)	Clear polycarbonate	Circular		
RTO0W17001	Pendant mount with junction box	800	8	100	100-277 VAC	6000K (cool white)	Clear polycarbonate	Circular		
RTO0W07005	Ceiling mount with junction box	470	8	59	100-277 VAC	6000K (cool white)	Clear polycarbonate	Circular		
RTO0W07004	Pendant mount	470	8	59	100-277 VAC	6000K (cool white)	Clear polycarbonate	Circular		
RTO0W07001	Pendant mount with junction box	470	8	59	100-277 VAC	6000K (cool white)	Clear polycarbonate	Circular		
		St	andard I	Models -	24-48 VDC					
RTO0W18005	Ceiling mount with junction box	800	8	100	24-48 VDC	6000K (cool white)	Clear polycarbonate	Circular		
RTO0W18004	Pendant mount	800	8	100	24-48 VDC	6000K (cool white)	Clear polycarbonate	Circular		
RTO0W18001	Pendant mount with junction box	800	8	100	24-48 VDC	6000K (cool white)	Clear polycarbonate	Circular		
RTO0W08005	Ceiling mount with junction box	470	8	59	24-48 VDC	6000K (cool white)	Clear polycarbonate	Circular		
RTO0W08004	Pendant mount	470	8	59	24-48 VDC	6000K (cool white)	Clear polycarbonate	Circular		
RTO0W08001	Pendant mount with junction box	470	8	59	24-48 VDC	6000K (cool white)	Clear polycarbonate	Circular		

All values typical unless otherwise stated (tolerance +/- 10%).



Pendant Mount

3/4" NPT-threaded conduit



Pendant Mount with Junction Box

• 1" & 3/4" NPT reducer bi-directional mounting



Ceiling Mount with Junction Box

• 3/4" 5-way surface mounting



RTO1000

• Flush wall mount



RTO1001

Junction box wall mount

DISCLAIMER. All product information provided is, to the best of Dialight's knowledge, accurate as of the date of publication. When ordering, refer to www.dialight.com for current versions of: (a) relevant product documentation (including the relevant product data sheets); (b) Dialight terms and conditions of sale; and, (c) the relevant product warranty. To the extent that any contract is deemed formed between Dialight and the purchaser of Dialight products and/or an end-user, versions of documents available at www.dialight.com as at the date of sale shall be the versions incorporated therein. In the event of any discrepancy between this document or information provided at www.dialight.com, the latter shall prevail.

SafeSite® Ultra-Efficient LED High Bay - UL / CSA

Technical Information

Corded Model



Mechanical Information:

Fixture weight:

18 lbs (8.16kg)

Shipping weight:

24 lbs (10.8kg)

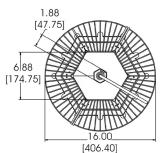
Mounting:

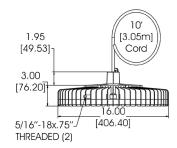
3/4" NPT - top Various Kits

Power Cord:

10' 18 AWG STOOW/SOOW

Patent pending





Integrated Wiring Box Model



Mechanical Information:

Fixture weight:

20 lbs (9 kg)

Shipping weight:

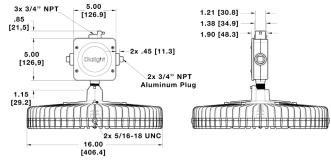
26 lbs (12 kg)

Mounting:

3/4" NPT or Hook

Wiring Box Cable Entries:

(2x) 3/4" NPT



Dimensions in inches (mm)

Temperature Ratings:

Ambient Temp Range

T4 Temp Code: -40°F to +149°F (-40°C to +65°C)

Ambient Temp Range T5 Temp Code:

-40°F to +131°F (-40°C to +50°C)

Certifications & Ratings:

10 year warranty

UL 844 (wet locations) NEMA 4X CSA 22.2 No. 137-M81 UL 8750

IP66/67 L70 rated for >150,000 hours

Class I, Div. 2 Groups A, B, C, D

Class I, Zone 2, Group IIC Class II, Div. 1 Groups E, F, G (corded model only)

Class II, Div. 2 Groups F, G Class III, Div. 1 & 2

Variable Dimming:

Variable Dimming Control: 0-10 VDC

Dimming Range: 10 VDC = 100% light output

0 VDC = <10% light output

Electrical Specifications:

100-277 VAC, 120-250 VDC 347-480 VAC Operating voltage:

Power consumption: See table

-40°F to +149°F (-40°C to +65°C) Operating temp:

Harmonics: IEC 61000-3-2 Class C

Noise requirement /EMC: FCC Title 47, Subpart B, Section 15,

Class A device. RF Immunity; 10V/m,

80MHz-1GHz

Transient protection: 100-277 VAC models tested to withstand up to 8kV/4kA per IEEE

C62 41

347-480VAC models tested to

withstand up to 6kV/3kA per IEEE

C62.41

THD: < 20% Power factor: >0.9 Fusing: Internal

Construction:

Housing: Copper free aluminum

Finish: Superior dual coat finish

Sealed polyester topcoat

Chemical-resistant epoxy primer

I ens:

Photometric Information:

CRI: 80, 70

CCT: 5000K (cool white)

4000K (neutral white)

All values typical unless otherwise stated (tolerance +/- 10%)

WARNING - INSTALLATION & SECONDARY RETENTION. Use of any Dialight products without proper installation (including secondary retention / netting) and periodic inspections could cause severe injury or death. Dialight recommends that all installations should use secondary retention / netting (appropriate to the installation environment) where applicable. It is the exclusive responsibility of the contractor, installer and/or end-user to: (a) determine the suitability of the product for its intended application; and, (b) ensure that the product is safely installed (with secondary retention / netting where appropriate) and in compliance with all applicable laws and regulations. To the extent permissible under applicable laws, Dialight disclaims all liability for personal injury and/or other damage resulting from any dislodgment or other dislocation of its products.

SafeSite® Ultra-Efficient LED High Bay - UL / CSA

Ordering Information - Corded Model & Integrated Wiring Box Model

	Project Informati	on	Specifications
Part Number:			
Project:			
Fixture Type:		Date:	

Ordering Information

٧	- 🔲 -	D		- 🔲 -		-	-	-		-	- N	- G	- N
Product Code	Junction Box	Cert.	Lens Material	Beam Dist.	CCT & CRI	Oper. Voltage	Lumen Type	Controls	Mounting Options	Power Cable	Elect. Access.	Coatings	No Option

I				1		1	- 1	1				1	
Product Code	Junction Box	Cert.	Lens Material	Beam Dist.	CCT & CRI	Oper. Voltage	Lumen Type	Controls	Mounting Options	Power Cable	Elect. Access.	Coatings	No Option
Product	Code		ССТ	& CRI			Controls			Elec	trical Access	sories	
V SafeS	ite® High Ultra-	-Efficient	В	Cool White 5	000K - 70 CF	રા	D Conti	nuous Dimmi	ng	N N	No Plug		
				Cool White 5	000K - 80 CF	RI	J Intellil	FD Wireless		*Cord	& plug option	ns available ur	non request

Jui	nction Box	L	Neutral White 4000K - 70 CRI			
С	Wiring Box ²	N	Neutral White 4000K - 80 CRI			
_	No Junation Pay					

N	No Option
Q	Microwave Occupancy Sensor 40'3

J IntelliLED Wireless

_	INO JULICIIOTI BOX		
		Operating Voltage	
Cei	rtification		

	2	100-277 VAC / 120-250 VDC
UL 844 CID2, CII, CIII Class I, Zone 2	5	347-480 VAC

Lumen Type¹

Мо	Mounting Options		
Н	Hook (Wiring Box only)		
N	3/4" NPT		

Secondary Retention Bracket

G	Gray (RAL 7040)

Coatings

N No Option

*Cord & plug options available upon request

Lens Material						
4	4 Polycarbonate - Clear					
7	Glass - Clear					
L	Polycarbonate Dome - Diffused					
Ве	am Distribution					
Е	E Aisle					

Α	12,100 Lumens
В	15,000 Lumens
С	19,100 Lumens
Е	26,300 Lumens
F	30,900 Lumens
Н	35,700 Lumens
J	41,300 Lumens

N No Cord (Wiring Box only)					
W	10' [3 meter] Power Cable				

M Medium

D

- 1) Lumen type based on using a glass lens, round optic, 70CRI. See page 14 for output of other options.
- 2) Wiring Box is not CIID1 rated.

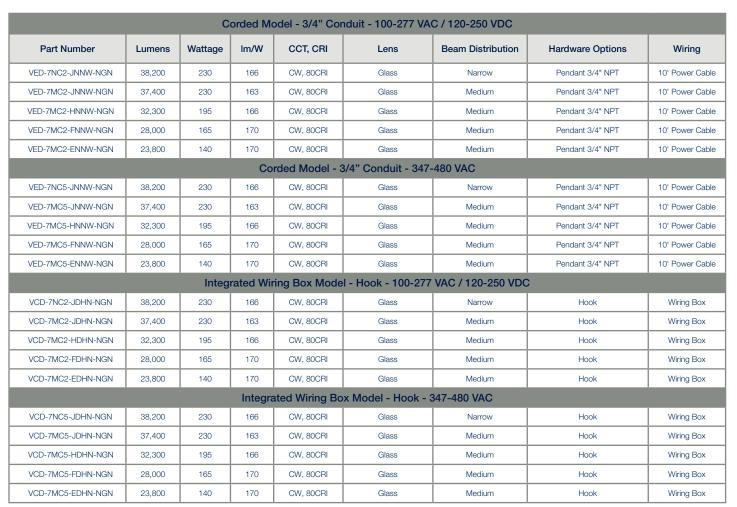
High Efficacy Round

3) Occupancy Sensor models are dry locations only and are IP6X rated with a -20°C to +65°C ambient temperature range. Occupancy Sensor models are not CIID1 rated.

DISCLAIMER. All product information provided is, to the best of Dialight's knowledge, accurate as of the date of publication. When ordering, refer to www.dialight.com for current versions of: (a) relevant product documentation (including the relevant product data sheets); (b) Dialight terms and conditions of sale; and, (c) the relevant product warranty. To the extent that any contract is deemed formed between Dialight and the purchaser of Dialight products and/or an end-user, versions of documents available at www.dialight.com as at the date of sale shall be the versions incorporated therein. In the event of any discrepancy between this document or information provided at www.dialight.com, the latter shall prevail.

SafeSite® Ultra-Efficient LED High Bay - UL / CSA

Ordering Information



All values typical unless otherwise stated (tolerance +/- 10%)

WARNING - INSTALLATION & SECONDARY RETENTION. Use of any Dialight products without proper installation (including secondary retention / netting) and periodic inspections could cause severe injury or death. Dialight recommends that all installations should use secondary retention / netting (appropriate to the installation environment) where applicable. It is the exclusive responsibility of the contractor, installer and/or end-user to: (a) determine the suitability of the product for its intended application; and, (b) ensure that the product is safely installed (with secondary retention / netting where appropriate) and in compliance with all applicable laws and regulations. To the extent permissible under applicable laws, Dialight disclaims all liability for personal injury and/or other damage resulting from any dislodgment or other dislocation of its products.

SafeSite® Ultra-Efficient LED Low Bay - UL / CSA

Technical Information

Corded Model



Mechanical Information:

Fixture weight:

18 lbs (8.16kg)

Shipping weight:

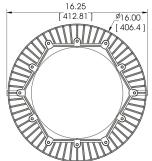
24 lbs (10.8kg)

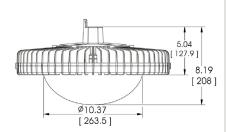
Mounting:

3/4" NPT - top Various Kits

Power Cord:

10' 18 AWG STOOW/SOOW





Integrated Wiring Box Model



Mechanical Information:

Fixture weight:

20 lbs (9 kg)

Shipping weight:

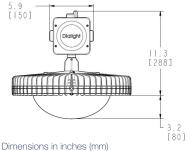
26 lbs (12 kg)

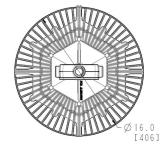
Mounting:

3/4" NPT or Hook Various Kits

Wiring Box Cable Entries:

(2x) 3/4" NPT





Certifications & Ratings:

10 year warranty

UL 8750 NEMA 4X

IP66/67 L70 rated for >150,000 hours

Class I, Div. 2 Groups A, B, C, D Class I, Zone 2, Group IIC

Class II, Div. 1 Groups E, F, G (corded model only)

Class II, Div. 2 Groups F, G

Class III, Div. 1 & 2

Variable Dimming:

Variable Dimming Control: 0-10 VDC

Dimming Range: 10 VDC = 100% light output

0 VDC = <10% light output

Electrical Specifications:

Operating voltage: 100-277 VAC, 120-250 VDC

347-480 VAC

Power consumption: See table

Operating temp: $-40^{\circ}\text{F to } +149^{\circ}\text{F } (-40^{\circ}\text{C to } +65^{\circ}\text{C})$

Harmonics: IEC 61000-3-2 Class C

Noise requirement /EMC: FCC Title 47, Subpart B, Section 15,

Class A device. RF Immunity; 10V/m,

80MHz-1GHz

Transient protection: 100-277 VAC models tested to

withstand up to 8kV/4kA per IEEE

C62.41

347-480VAC models tested to withstand up to 6kV/3kA per IEEE

C62.41

THD: 6k-18k lm models: <20%

Power factor: >0.9
Fusing: Internal

Construction:

Housing: Copper free aluminum

Finish: Superior dual coat finish

Sealed polyester topcoat

Chemical-resistant epoxy primer

Lens: See table

Photometric Information:

CRI: 80

CCT: 5000K (cool white)

4000K (neutral white) 2700K (warm white)

All values typical unless otherwise stated (tolerance +/- 10%)

DISCLAIMER. All product information provided is, to the best of Dialight's knowledge, accurate as of the date of publication. When ordering, refer to www.dialight.com for current versions of: (a) relevant product documentation (including the relevant product data sheets); (b) Dialight terms and conditions of sale; and, (c) the relevant product warranty. To the extent that any contract is deemed formed between Dialight and the purchaser of Dialight products and/or an end-user, versions of documents available at www.dialight.com as at the date of sale shall be the versions incorporated therein. In the event of any discrepancy between this document or information provided at www.dialight.com, the latter shall prevail.

SafeSite® Ultra-Efficient LED Low Bay - UL / CSA

Ordering Information - Corded Model & Integrated Wiring Box Model



i ioject	IIIIOIIIIalioii	Орсо	illications	
Part Number:				
Project:				
<u> </u>	Deter			
Fixture Type:	Date:			
Ordering Information				
V - D - Product Code Box Cert.	Lens Beam CCT & Oper. Material Dist. CRI Voltage	-	Power Elect. Cable Access. Coatings No Option	
Product Code	Beam Distribution	Lumen Type ¹	Power Cable	
V Vigilant® Ultra-Efficient	U Ultra Wide	6 6,100 Lumens	N No Cord (Wiring Box only)	
		9 9,000 Lumens	W 10' [3 meter] Power Cable	
		B 13,400 Lumens		
Junction Box		C 16,600 Lumens		
C Wiring Box ²	_		Electrical Accessories*	
E No Junction Box	_		N No Plug	
	CCT & CRI	Controls	*Cord & plug options available upon reques	
	C Cool White 5000K - 80 CRI	D Continuous Dimming		
Outlie ation	N Neutral White 4000K - 80 CRI	J IntelliLED Wireless Controls		
Certification	_	N No Option	Coatings	
D UL 844 CID2, CII, CIII Class I, Zone 2		Q Microwave Occ Sensor 40'3	G Gray (RAL 7040)	
Lens Material	Operating Voltage	Mounting Options H Hook		
4 Polycarbonate - Clear	2 100-277 VAC / 120-250 VDC		Option	
5 Polycarbonate - Diffused	5 347-480 VAC	N Pendant 3/4" NPT	N No Option	
L Polycarbonate Dome - Diffused		P Pendant 3/4" NPT with Safety Retention Tabs		
		R Safety Retention Tabs with Hook		

WARNING - INSTALLATION & SECONDARY RETENTION. Use of any Dialight products without proper installation (including secondary retention / netting) and periodic inspections could cause severe injury or death. Dialight recommends that all installations should use secondary retention / netting (appropriate to the installation environment) where applicable. It is the exclusive responsibility of the contractor, installed rand/or end-user to: (a) determine the suitability of the product for its intended application; and, (b) ensure that the product is safely installed (with secondary retention / netting where appropriate) and in compliance with all applicable laws and regulations. To the extent permissible under applicable laws, Dialight disclaims all liability for personal injury and/or other damage resulting from any dislodgment or other dislocation of its products.

3) Occupancy Sensor models are dry locations only and are IP6X rated with a -20°C to +65°C ambient temperature range. Occupancy Sensor models are not CIID1 rated.

1) Lumen type based on using a polycarbonate done lens. See page 14 for output of other options.

2) Wiring Box is not CIID1 rated.

SafeSite® Ultra-Efficient LED Low Bay - UL / CSA

Ordering Information - Corded Model & Integrated Wiring Box Model



Corded Model - 3/4" Conduit - 100-277 VAC / 120-250 VDC								
Part Number	Lumens	Wattage	lm/W	CCT, CRI	Lens	Beam Distribution	Hardware Options	Wiring
VED-LUC2-CNNW-NGN	16,700	115	145	CW, 80CRI	Polycarbonate Dome - Diffused	Ultra Wide	Pendant 3/4" NPT	10' Power Cable
VED-LUC2-BNNW-NGN	13,400	90	149	CW, 80CRI	Polycarbonate Dome - Diffused	Ultra Wide	Pendant 3/4" NPT	10' Power Cable
VED-LUC2-9NNW-NGN	9,000	60	150	CW, 80CRI	Polycarbonate Dome - Diffused	Ultra Wide	Pendant 3/4" NPT	10' Power Cable
VED-LUC2-6NNW-NGN	6,100	43	142	CW, 80CRI	Polycarbonate Dome - Diffused	Ultra Wide	Pendant 3/4" NPT	10' Power Cable
			C	orded Model	- 3/4" Conduit - 347-480 V	AC		
VED-LUC5-CNNW-NGN	16,700	115	145	CW, 80CRI	Polycarbonate Dome - Diffused	Ultra Wide	Pendant 3/4" NPT	10' Power Cable
VED-LUC5-BNNW-NGN	13,400	90	149	CW, 80CRI	Polycarbonate Dome - Diffused	Ultra Wide	Pendant 3/4" NPT	10' Power Cable
VED-LUC5-9NNW-NGN	9,000	60	150	CW, 80CRI	Polycarbonate Dome - Diffused	Ultra Wide	Pendant 3/4" NPT	10' Power Cable
		Integ	grated W	iring Box Mo	odel - Hook - 100-277 VAC /	120-250 VDC		
VCD-LUC2-CDHN-NGN	16,700	115	145	CW, 80CRI	Polycarbonate Dome - Diffused	Ultra Wide	Hook	Wiring Box
VCD-LUC2-BDHN-NGN	13,400	90	149	CW, 80CRI	Polycarbonate Dome - Diffused	Ultra Wide	Hook	Wiring Box
VCD-LUC2-9DHN-NGN	9,000	60	150	CW, 80CRI	Polycarbonate Dome - Diffused	Ultra Wide	Hook	Wiring Box
VCD-LUC2-6DHN-NGN	6,100	43	142	CW, 80CRI	Polycarbonate Dome - Diffused	Ultra Wide	Hook	Wiring Box
			Integ	rated Wiring	Box Model - Hook - 347-48	0 VAC		
VCD-LUC5-CDHN-NGN	16,700	115	145	CW, 80CRI	Polycarbonate Dome - Diffused	Ultra Wide	Hook	Wiring Box
VCD-LUC5-BDHN-NGN	13,400	90	149	CW, 80CRI	Polycarbonate Dome - Diffused	Ultra Wide	Hook	Wiring Box
VCD-LUC5-9DHN-NGN	9,000	60	150	CW, 80CRI	Polycarbonate Dome - Diffused	Ultra Wide	Hook	Wiring Box

All values typical unless otherwise stated (tolerance +/- 10%)

DISCLAIMER. All product information provided is, to the best of Dialight's knowledge, accurate as of the date of publication. When ordering, refer to www.dialight.com for current versions of: (a) relevant product documentation (including the relevant product data sheets); (b) Dialight terms and conditions of sale; and, (c) the relevant product warranty. To the extent that any contract is deemed formed between Dialight and the purchaser of Dialight products and/or an end-user, versions of documents available at www.dialight.com as at the date of sale shall be the versions incorporated therein. In the event of any discrepancy between this document or information provided at www.dialight.com, the latter shall prevail.

SafeSite® LED High Bay - UL / CSA

Class I, Div. 1 and Class I, Zone 1 - 100-277 VAC



Mechanical Information:

Fixture weight: 30 lbs (14 kg)

Shipping weight: 35 lbs (19 kg)

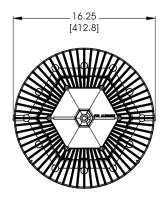
Mounting:

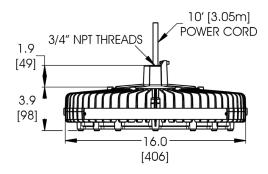
3/4" NPT - top Various Kits

Power Cord:

10' 18 AWG STOOW/SOOW

Class I, Div. 1 Groups C, D
Class I, Div. 1 Groups B, C, D
Class I Zone 1, Groups IIB
Class I, Div. 2 Groups C, D
Class II, Div. 1 Groups E, F, G
Class II, Div. 2 Groups F, G
*Group B applies to HEP models only





Dimensions in inches (mm)

Temperature Ratings:

Ambient Temp Range

T4 Temp Code: -40°F to +149°F (-40°C to +65°C)

Ambient Temp Range

T5 Temp Code: -40°F to +131°F (-40°C to +50°C)

Certifications & Ratings:

10 year warranty

UL 844 (wet locations) NEMA 4X CSA 22.2 No. 137-M81 UL 8750

IP66/67 L70 rated for >150,000 hours

Factory sealed

Variable Dimming:

Variable Dimming Control: 0-10 VDC

Dimming Range: 10 VDC = 100% light output

0 VDC = <10% light output

Electrical Specifications:

Operating voltage: 100-277 VAC, 120-250 VDC

Power consumption: See table

Operating temp: $-40^{\circ}\text{F to } +149^{\circ}\text{F } (-40^{\circ}\text{C to } +65^{\circ}\text{C})$

Harmonics: IEC 61000-3-2 Class C

Noise requirement /EMC: FCC Title 47, Subpart B, Section 15,

Class A device. RF Immunity; 10V/m,

80MHz-1GHz

Transient protection: Protection devices capable of handling

up to 6kV. Tested with 6kV/2 ohm combination wave, as per IEEE C62.41,

line-line and line-ground

THD: < 20% **Power factor:** >0.9

Cabling: STOOW 18 gauge AWG

Fusing: Internal

Construction:

Housing: Copper free aluminum

Finish: Superior dual coat finish

Sealed polyester topcoat Chemical-resistant epoxy primer

Lens: See table

Photometric Information:

CRI: 80

CCT: 5000K (cool white)

4000K (neutral white)

All values typical unless otherwise stated (tolerance +/- 10%)

WARNING - INSTALLATION & SECONDARY RETENTION. Use of any Dialight products without proper installation (including secondary retention / netting) and periodic inspections could cause severe injury or death. Dialight recommends that all installations should use secondary retention / netting (appropriate to the installation environment) where applicable. It is the exclusive responsibility of the contractor, installation and/or end-user to: (a) determine the suitability of the product for its intended application; and, (b) ensure that the product is safely installed (with secondary retention / netting where appropriate) and in compliance with all applicable laws and regulations. To the extent permissible under applicable laws, Dialight disclaims all liability for personal injury and/or other damage resulting from any dislodgment or other dislocation of its products.

SafeSite® LED High Bay - UL / CSA

Class I, Div. 1 and Class I, Zone 1 - 100-277 VAC

Beam

Dist.

Material

CCT &

Oper.

Voltage



Proje	ct Information	Specifications
Part Number:		
Project:		
Fixture Type:	Date:	
Ordering Information	า	
HE 7	2	W - N - G - N

Lumen

Mounting

Options

Controls

Retention Tabs

Power

Cable

Elect.

N No Option

No Option

Coatings

Product Code	Beam Distribution	Lumen Type	Power Cable
HE High Bay 3/4" NPT	E Oval	A 9,500 Lumens	W 10' [3 meter] Power Cable
	M Medium	B 12,500 Lumens	
	N Narrow	C 16,000 Lumens	
	W Wide	E 23,500 Lumens	
Certification			
C UL 844, CID1, Class I, Zone 1	CCT & CRI		N No Plug
M UL 844, CID1 Paint Spray		Controls	- Tromag
Class I, Zone 1	C Cool White 5000K - 80 CRI	D Dimming (0-10V)	
P UL 844, CID1 Group B, Class I, Zone 1	N Neutral White 4000K - 80 CRI	N No Option	_
Class I, Zone I	_		Coatings
	Operating Voltage		G Gray (RAL 7040)
	2 100-277 VAC / 120-250 VDC	- Mounting Options	
Lens Material		N Pendant 3/4" NPT	-
7 Glass - Clear			-
		P Pendant 3/4" NPT with Safety Retention Tabs	Option

Notes

Product

Code

Cert.

1) Lumen type based on using a glass lens. See tables for lumens when changing lenses.

DISCLAIMER. All product information provided is, to the best of Dialight's knowledge, accurate as of the date of publication. When ordering, refer to www.dialight.com for current versions of: (a) relevant product documentation (including the relevant product data sheets); (b) Dialight terms and conditions of sale; and, (c) the relevant product warranty. To the extent that any contract is deemed formed between Dialight and the purchaser of Dialight products and/or an end-user, versions of documents available at www.dialight.com as at the date of sale shall be the versions incorporated therein. In the event of any discrepancy between this document or information provided at www.dialight.com, the latter shall prevail.

Ordering Information

SafeSite® LED High Bay Class I, Div. 1 and Class I, Zone 1 - 100-277 VAC



				Class I, Div. 1	and C	Class I, Zone 1	I - 100-277 V	AC		
Part Number	Lumens	Wattage	lm/W	Certification	ССТ	Lens	Beam Distribution	Controls Option	Hardware Options	Wiring
HEC-7WC2-ENNW-NGN	23,500	186	126	CID1	CW	Tempered Glass	Wide	No controls	Pendant 3/4" NPT	10' Power Cable
HEC-7MC2-ENPW-NGN	23,500	186	126	CID1	CW	Tempered Glass	Medium	No controls	Pendant 3/4" NPT with Safety Tabs	10' Power Cable
HEM-7MC2-ENNW-NGN	23,500	186	126	Paint Spray	CW	Tempered Glass	Medium	No controls	Pendant 3/4" NPT	10' Power Cable
HEC-7MC2-CNNW-NGN	16,000	129	124	CID1	CW	Tempered Glass	Medium	No controls	Pendant 3/4" NPT	10' Power Cable
HEC-7WC2-CNVW-NGN	16,000	129	124	CID1	CW	Tempered Glass	Wide	No controls	Safety Bracket w/ SS 316 Forward Throw Bracket	10' Power Cable
HEC-7MC2-CNPW-NGN	16,000	129	124	CID1	CW	Tempered Glass	Medium	No controls	Pendant 3/4" NPT with Safety Tabs	10' Power Cable
HEC-7WC2-CNTW-NGN	16,000	129	124	CID1	CW	Tempered Glass	Wide	No controls	Safety Bracket w/ Locking Swivel Mount/Bracket SS316	10' Power Cable
HEC-7WC2-CNNW-NGN	16,000	129	124	CID1	CW	Tempered Glass	Wide	No controls	Pendant 3/4" NPT	10' Power Cable
HEC-7WC2-CNPW-NGN	16,000	129	124	CID1	CW	Tempered Glass	Wide	No controls	Pendant 3/4" NPT with Safety Tabs	10' Power Cable
HEM-7MC2-CNNW-NGN	16,000	129	124	Paint Spray	CW	Tempered Glass	Medium	No controls	Pendant 3/4" NPT	10' Power Cable
HEC-7MC2-BNNW-NGN	12,500	102	123	CID1	CW	Tempered Glass	Medium	No controls	Pendant 3/4" NPT	10' Power Cable
HEC-7WC2-BNPW-NGN	12,500	102	123	CID1	CW	Tempered Glass	Wide	No controls	Pendant 3/4" NPT with Safety Tabs	10' Power Cable
HEM-7WC2-BNNW-NGN	12,500	102	123	Paint Spray	CW	Tempered Glass	Wide	No controls	Pendant 3/4" NPT	10' Power Cable
HEC-7WC2-BNNW-NGN	12,500	102	123	CID1	CW	Tempered Glass	Wide	No controls	Pendant 3/4" NPT	10' Power Cable
HEC-7MC2-BNPW-NGN	12,500	102	123	CID1	CW	Tempered Glass	Medium	No controls	Pendant 3/4" NPT with Safety Tabs	10' Power Cable
HEM-7WN2-ANNW-NGN	9,500	80	119	Paint Spray	NW	Tempered Glass	Wide	No controls	Pendant 3/4" NPT	10' Power Cable
HEC-7MC2-ANNW-NGN	9,500	80	119	CID1	CW	Tempered Glass	Medium	No controls	Pendant 3/4" NPT	10' Power Cable
HEC-7WC2-ANNW-NGN	9,500	80	119	CID1	CW	Tempered Glass	Wide	No controls	Pendant 3/4" NPT	10' Power Cable
HEC-7MN2-ANNW-NGN	9,250	80	116	CID1	NW	Tempered Glass	Medium	No controls	Pendant 3/4" NPT	10' Power Cable

All values typical unless otherwise stated (tolerance +/- 10%)

DISCLAIMER. All product information provided is, to the best of Dialight's knowledge, accurate as of the date of publication. When ordering, refer to www.dialight.com for current versions of: (a) relevant product documentation (including the relevant product data sheets); (b) Dialight terms and conditions of sale; and, (c) the relevant product warranty. To the extent that any contract is deemed formed between Dialight and the purchaser of Dialight products and/or an end-user, versions of documents available at www.dialight.com as at the date of sale shall be the versions incorporated therein. In the event of any discrepancy between this document or information provided at www.dialight.com, the latter shall prevail.

⁰⁻¹⁰V dimming option available for products in the above table. Replace the ninth character N with D. Ex: HEC-7WC2-ENNW-NGN becomes HEC-7WC2-EDNW-NGN.

SafeSite® LED High Bay - UL / CSA

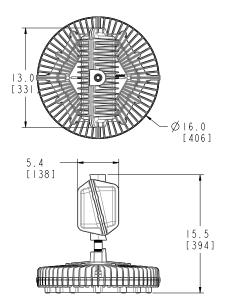
Class I, Div. 1 Passive Power Supply Model - 347 or 480 VAC



Patent pending

Certifications & Ratings:

- UL 844 (wet locations)
- CSA C22.2 No. 137-M81
- IP66/67
- NEMA 4X
- L70 rated for >150,000 hours
- Class I, Div. 1 Groups C, D
- Zone 1, Group IIB
- Class I, Div. 2 Groups C, D
- Class II, Div. 1 Groups E, F, G
- Class II, Div. 2 Groups F, G



Dimensions in inches (mm)

Mechanical Information:

Fixture weight: 52 lbs (23.6 kg)

Shipping weight: 59 lbs (26.8 kg)

Mounting: 3/4" NPT - top

Temperature Ratings:

Ambient temp range T4A

temp code: -40°F to +149°F (-40°C to +65°C)

Ambient temp range T5

temp code: -40°F to +131°F (-40°C to +55°C)

Electrical Specifications:

Operating voltage: 347 or 480 VAC

(see part number table)

Total system power

consumption: See table

Operating temperature: -40°F to +149°F (-40°C to+65°C)

Noise requirement /EMC: FCC Title 47, Subpart B, Section

15, class A device. RF Immunity;

10V/m, 80MHz-1GHz

Transient protection: Tested for 10kV/2 ohm

combination wave, as per IEEE C62.41, line-line and line ground

THD: <10K <30%

>10K <20%

Power factor: >0.9

Fusing: Internal

Construction:

Housing: Copper free aluminum

Finish: Superior dual coat finish

- Sealed polyester topcoat

- Epoxy primer

Lens: See table

Photometric Information:

CRI: 80

CCT: 5000K (cool white)

4000K (neutral white)

All values typical unless otherwise stated (tolerance +/- 10%)

DISCLAIMER. All product information provided is, to the best of Dialight's knowledge, accurate as of the date of publication. When ordering, refer to www.dialight.com for current versions of: (a) relevant product data sheets); (b) Dialight terms and conditions of sale; and, (c) the relevant product warranty. To the extent that any contract is deemed formed between Dialight and the purchaser of Dialight products and/or an end-user, versions of documents available at www.dialight.com as at the date of sale shall be the versions incorporated therein. In the event of any discrepancy between this document or information provided at www.dialight.com, the latter shall prevail.

Specifications

SafeSite® LED High Bay - UL / CSA

Project Information

Class I, Div. 1 Passive Power Supply Model - 347 or 480 VAC



Part Number:				
Project:				
Fixture Type:	Date:			
Ordering Information				
HE 7 -	M	- N - W	- N - G - N	
Product Cert. Lens Material		men Controls Mounting Power Options Cable	Elect. Coatings No Option	
Product Code	Beam Distribution	Lumen Type ¹	Power Cable	
HE High Bay Passive Power Supply	M Medium	A 9,500 Lumens	W 10' (3 meter) Power Cable	
		B 14,000 Lumens	Electrical Accessories	
		C 18,000 Lumens		
Certification	CCT & CRI	E 27,000 Lumens	N No Plug	
C UL 844 CID1	C Cool White 5000K - 80 CRI			
M UL 844 CID1 Paint Spray	N Neutral White 4000K - 80 CRI	Controls	Coatings	
		N No Option	G Gray (RAL 7040)	
Lens Material	Operating Voltage	Mounting Options	Option	
7 Glass - Clear	P 480 VAC	N Pendant 3/4" NPT	N No Option	
	Q 347 VAC	P Pendant 3/4" NPT with Safety Retention Tabs		
Notes				

1) Lumen values provided for reference only. Actual lumen values provided in the table on High Bay spec sheet.

Part Number	Lumens	Wattage	lm/W	ССТ	Lens	Beam Distribution	Hardware Options	Wiring		
	347 VAC Models									
HEC-7MCQ-ENNW-NGN	27,400	206	133	CW	Glass - Clear	Medium	Pendant 3/4" NPT	10' Power Cable		
HEC-7MCQ-CNNW-NGN	18,300	136	135	CW	Glass - Clear	Medium	Pendant 3/4" NPT	10' Power Cable		
HEC-7MCQ-BNNW-NGN	13,200	100	132	CW	Glass - Clear	Medium	Pendant 3/4" NPT	10' Power Cable		
HEC-7MCQ-ANNW-NGN	9,800	81	121	CW	Glass - Clear	Medium	Pendant 3/4" NPT	10' Power Cable		
				480 VAC M	odels					
HEC-7MCP-ENNW-NGN	27,200	206	132	CW	Glass - Clear	Medium	Pendant 3/4" NPT	10' Power Cable		
HEC-7MCP-CNNW-NGN	18,200	129	141	CW	Glass - Clear	Medium	Pendant 3/4" NPT	10' Power Cable		
HEC-7MCP-BNNW-NGN	15,200	116	131	CW	Glass - Clear	Medium	Pendant 3/4" NPT	10' Power Cable		
HEC-7MCP-ANNW-NGN	9,400	73	129	CW	Glass - Clear	Medium	Pendant 3/4" NPT	10' Power Cable		

All values typical unless otherwise stated (tolerance +/- 10%)

See ordering chart for additional options.

DISCLAIMER. All product information provided is, to the best of Dialight's knowledge, accurate as of the date of publication. When ordering, refer to www.dialight.com for current versions of: (a) relevant product documentation (including the relevant product data sheets); (b) Dialight terms and conditions of sale; and, (c) the relevant product warranty. To the extent that any contract is deemed formed between Dialight and the purchaser of Dialight products and/or an end-user, versions of documents available at www.dialight.com as at the date of sale shall be the versions incorporated therein. In the event of any discrepancy between this document or information provided at www.dialight.com, the latter shall prevail.

SafeSite® LED High Bay - UL / CSA

Class I, Div. 2 and Class I, Zone 2

Corded Model



Mechanical Information:

Fixture weight:

18 lbs (8.16kg)

Shipping weight:

24 lbs (10.8kg)

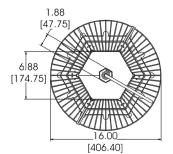
Mounting:

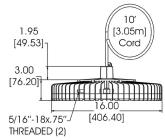
3/4" NPT - top Various Kits

Power Cord:

10' 18 AWG STOOW/SOOW

Patent pending





Integrated Wiring Box Model



Mechanical Information:

Fixture weight:

20 lbs (9 kg)

Shipping weight:

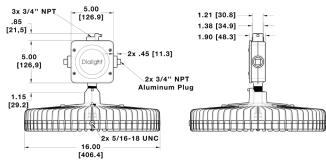
26 lbs (12 kg)

Mounting:

3/4" NPT or Hook

Wiring Box Cable Entries:

(2x) 3/4" NPT



Dimensions in inches (mm)

Temperature Ratings:

Ambient Temp Range T4 Temp Code:

-40°F to +149°F (-40°C to +65°C)

Ambient Temp Range

T5 Temp Code:

-40°F to +131°F (-40°C to +50°C)

Certifications & Ratings:

10 year warranty

UL 844 (wet locations) NFMA 4X CSA 22.2 No. 137-M81 UL 8750

IP66/67 L70 rated for >150,000 hours

Class I, Div. 2 Groups A, B, C, D Class I, Zone 2, Group IIC

Class II, Div. 1 Groups E, F, G (corded model only)

Class II, Div. 2 Groups F, G

Class III, Div. 1 & 2

Variable Dimming:

Variable Dimming Control: 0-10 VDC

Dimming Range: 10 VDC = 100% light output

0 VDC = <10% light output

Electrical Specifications:

Operating voltage: 100-277 VAC, 120-250 VDC

347-480 VAC

Power consumption: See table

Operating temp: -40°F to +149°F (-40°C to +65°C)

Harmonics: IEC 61000-3-2 Class C

FCC Title 47, Subpart B, Section 15, Class A device. RF Immunity; 10V/m, Noise requirement /EMC:

80MHz-1GHz

Transient protection: 100-277 VAC models tested to

withstand up to 8kV/4kA per IEEE

C62.41

347-480VAC models tested to withstand up to 6kV/3kA per IEEE

C62.41

THD: < 20%

Power factor: >0.9

Fusing: Internal

Construction:

Housing: Copper free aluminum Finish: Superior dual coat finish

Sealed polyester topcoat Chemical-resistant epoxy primer

Lens: See table

Photometric Information:

CRI:

CCT: 5000K (cool white)

4000K (neutral white)

All values typical unless otherwise stated (tolerance +/- 10%)

WARNING - INSTALLATION & SECONDARY RETENTION. Use of any Dialight products without proper installation (including secondary retention / netting) and periodic inspections could cause severe injury or death. Dialight recommends that all installations should use secondary retention / netting (appropriate to the installation environment) where applicable. It is the exclusive responsibility of the contractor, installer and/or end-user to: (a) determine the suitability of the product for its intended application; and, (b) ensure that the product is safely installed (with secondary retention / netting where appropriate) and in compliance with all applicable laws and regulations. To the extent permissible under applicable laws, Dialight disclaims all liability for personal injury and/or other damage resulting from any dislodgment or other dislocation of its products.

SafeSite® LED High Bay - UL / CSA

Class I, Div. 2 and Class I, Zone 2





Project I	nformation	Specific	cations	
Part Number:				
Project:				
Fixture Type:	Date:			
Ordering Information				
Product Code Cert. Lens Material	Beam CCT & Oper. Lum Dist. CRI Voltage Typ		- N - G - N	
Product Code	Beam Distribution	Lumen Type	Power Cable	
HC High Bay Integrated Pendant	E Oval	A 11,600 Lumens	N No Cord (HC only)	
Wiring Box	M Medium	B 14,900 Lumens	W 10' [3 meter] Power Cable (HE only)	
HE High Bay 3/4" NPT	N Narrow	C 19,800 Lumens		
	W Wide	E 27,500 Lumens		
Certification			Electrical Accessories	
			N No Plug	
D UL 844 CID2, CII, CIII Class I, Zone 2	CCT & CRI	Controls		
	C Cool White 5000K - 80 CRI	D Dimming (0-10V)		
	N Neutral White 4000K - 80 CRI	N No Option	Continue	
Lens Material		<u></u>	Coatings	
4 Polycarbonate - Clear	Operating Voltage		G Gray (RAL 7040)	
7 Glass - Clear	2 100-277 VAC / 120-250 VDC	Mounting Options		
L Polycarbonate Dome - Diffused	5 347-480 VAC			
R Power Wash Glass, Clear		H Hook (HC only) N Pendant 3/4" NPT		
			Option	
		P Pendant 3/4" NPT with Safety Retention Tabs	N No Option	
		R Safety Retention Tabs with Hook (HC only)		

Notes

1) Lumen type based on using a glass lens. See tables for lumens when changing lenses.

DISCLAIMER. All product information provided is, to the best of Dialight's knowledge, accurate as of the date of publication. When ordering, refer to www.dialight.com for current versions of: (a) relevant product documentation (including the relevant product data sheets); (b) Dialight terms and conditions of sale; and, (c) the relevant product warranty. To the extent that any contract is deemed formed between Dialight and the purchaser of Dialight products and/or an end-user, versions of documents available at www.dialight.com as at the date of sale shall be the versions incorporated therein. In the event of any discrepancy between this document or information provided at www.dialight.com, the latter shall prevail.

Ordering Information

Class I, Div. 2 and Class I, Zone 2



	Cora	lea Model	- Class I	, Div. 2 an	d Class I, Zone 2 - 1	100-277 VAC /	7 120-250 VDC	
Part Number	Lumens	Wattage	lm/W	ССТ	Lens	Beam Distribution	Hardware Options	Wiring
HED-7WC2-ENNW-NGN	27,200	185	147	CW	Glass - Clear	Wide	Pendant 3/4" NPT	10' Power Cable
HED-7MC2-ENPW-NGN	27,500	185	149	CW	Glass - Clear	Medium	Pendant 3/4" NPT with Safety Tabs	10' Power Cable
HED-7WC2-ENPW-NGN	27,200	185	147	CW	Glass - Clear	Wide	Pendant 3/4" NPT with Safety Tabs	10' Power Cable
HED-7WC2-ENTW-NGN	27,200	185	147	CW	Glass - Clear	Wide	HBXW3-SSL-316 Bracket with Safety Tabs	10' Power Cable
HED-7MC2-ENNW-NGN	27,500	185	149	CW	Glass - Clear	Medium	Pendant 3/4" NPT	10' Power Cable
HED-7WC2-ENVW-NGN	27,200	185	147	CW	Glass - Clear	Wide	HBXW3-SSL-316FT Bracket with Safety Tabs	10' Power Cable
HED-4MC2-ENNW-NGN	27,200	185	147	CW	Polycarbonate - Clear	Medium	Pendant 3/4" NPT	10' Power Cable
HED-7WC2-CNVW-NGN	19,600	130	151	CW	Glass - Clear	Wide	HBXW3-SSL-316FT Bracket with Safety Tabs	10' Power Cable
HED-7MC2-CNPW-NGN	19,800	130	152	CW	Glass - Clear	Medium	Pendant 3/4" NPT with Safety Tabs	10' Power Cable
HED-7WC2-CNNW-NGN	19,600	130	151	CW	Glass - Clear	Wide	Pendant 3/4" NPT	10' Power Cable
HED-7WC2-CNTW-NGN	19,600	130	151	CW	Glass - Clear	Wide	HBXW3-SSL-316 Bracket with Safety Tabs	10' Power Cable
HED-4MC2-CNNW-NGN	19,600	130	151	CW	Polycarbonate - Clear	Medium	Pendant 3/4" NPT	10' Power Cable
HED-7MC2-CNNW-NGN	19,800	130	152	CW	Glass - Clear	Medium	Pendant 3/4" NPT	10' Power Cable
HED-7MC2-BNNW-NGN	14,900	100	149	CW	Glass - Clear	Medium	Pendant 3/4" NPT	10' Power Cable
HED-7WC2-BNPW-NGN	14,800	100	148	CW	Glass - Clear	Wide	Pendant 3/4" NPT with Safety Tabs	10' Power Cable
HED-7MC2-BNPW-NGN	14,900	100	149	CW	Glass - Clear	Medium	Pendant 3/4" NPT with Safety Tabs	10' Power Cable
HED-7MN2-BNPW-NGN	14,900	100	149	NW	Glass - Clear	Medium	Pendant 3/4" NPT with Safety Tabs	10' Power Cable
HED-7WC2-BNNW-NGN	14,800	100	148	CW	Glass - Clear	Wide	Pendant 3/4" NPT	10' Power Cable
HED-4MC2-BNNW-NGN	14,800	100	148	CW	Polycarbonate - Clear	Medium	Pendant 3/4" NPT	10' Power Cable
HED-7MC2-ANNW-NGN	11,600	80	145	CW	Glass - Clear	Medium	Pendant 3/4" NPT	10' Power Cable
HED-7MC2-ANPW-NGN	11,600	80	145	CW	Glass - Clear	Medium	Pendant 3/4" NPT with Safety Tabs	10' Power Cable
HED-7WC2-ANNW-NGN	11,500	80	144	CW	Glass - Clear	Wide	Pendant 3/4" NPT	10' Power Cable
HED-4MC2-ANNW-NGN	11,500	80	144	CW	Polycarbonate - Clear	Medium	Pendant 3/4" NPT	10' Power Cable
HED-5MC2-ANNW-NGN	10,900	80	136	CW	Polycarbonate - Diffused	Medium	Pendant 3/4" NPT	10' Power Cable
		Corded	Model -	Class I, I	Div. 2 and Class I, Zo	one 2 - 347-48	30 VAC	
HED-7MC5-EDNW-NGN	27,500	185	149	CW	Polycarbonate - Clear	Medium	Pendant 3/4" NPT	10' Power Cable
HED-7MC5-ENNW-NGN	27,500	185	149	CW	Glass - Clear	Medium	Pendant 3/4" NPT	10' Power Cable
HED-7MC5-CDNW-NGN	19,800	130	152	CW	Polycarbonate - Clear	Medium	Pendant 3/4" NPT	10' Power Cable
HED-7MC5-BDNW-NGN	14,900	100	149	CW	Glass - Clear	Medium	Pendant 3/4" NPT	10' Power Cable
HED-4MC5-ADNW-NGN	11500	80	144	CW	Glass - Clear	Medium	Pendant 3/4" NPT	10' Power Cable

All values typical unless otherwise stated (tolerance +/- 10%)

DISCLAIMER. All product information provided is, to the best of Dialight's knowledge, accurate as of the date of publication. When ordering, refer to www.dialight.com for current versions of: (a) relevant product documentation (including the relevant product data sheets); (b) Dialight terms and conditions of sale; and, (c) the relevant product warranty. To the extent that any contract is deemed formed between Dialight and the purchaser of Dialight products and/or an end-user, versions of documents available at www.dialight.com as at the date of sale shall be the versions incorporated therein. In the event of any discrepancy between this document or information provided at www.dialight.com, the latter shall prevail.

⁰⁻¹⁰V dimming option available for products in the above table. Replace the ninth character <u>N</u> with <u>D</u>. Ex: HED-7MC2-ENW-NGN becomes HED-7MC2-EDNW-NGN.

SafeSite® LED High Bay - UL / CSA

Passive Power Supply Model - 347 or 480 VAC



Mechanical Information:

Fixture weight:

40 lbs (18 kg)

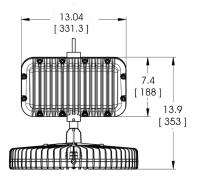
Shipping weight:

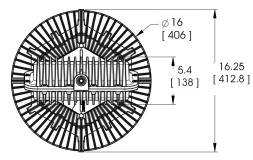
45 lbs (20 kg)

Mounting:

3/4" NPT - top Various Kits

Patent pending





Dimensions in inches (mm)

Certifications & Ratings:

10 year warranty

UL 8750 NEMA 4X

IP66 L70 rated for >150,000 hours

Class I, Div. 2 Groups A, B, C, D Class I, Zone 2, Group IIC Class II, Div. 1 Groups E, F, G Class II, Div. 2 Groups F, G Class III, Div. 1 & 2

Electrical Specifications:

Operating Voltage: 347 or 480 VAC

Total system power

consumption: See table

Operating Temp: -40°F to +149°F (-40°C to+65°C)

Harmonics: IEC 61000-3-2 Class C

Noise requirement /EMC: FCC Title 47, Subpart B, Section

15, class A device. RF Immunity;

10V/m, 80MHz-1GHz

Transient protection: Protection devices capable of

handling up to 10kV. Tested for 10kV/2 ohm combination wave, as per IEEE C62.41, line-line and

line ground

THD: <20%
Power Factor: >0.9
Fusing: Internal

Construction:

Housing: Copper free aluminum

Finish: Superior dual coat finish

Sealed polyester topcoat
Chemical-resistant epoxy primer

Lens: See table

Photometric Information:

CRI: 80

CCT: 5000K (cool white)

4000K (neutral white)

All values typical unless otherwise stated (tolerance +/- 10%)

WARNING - INSTALLATION & SECONDARY RETENTION. Use of any Dialight products without proper installation (including secondary retention / netting) and periodic inspections could cause severe injury or death. Dialight recommends that all installations should use secondary retention / netting (appropriate to the installation environment) where applicable. It is the exclusive responsibility of the contractor, installer and/or end-user to: (a) determine the suitability of the product for its intended application; and, (b) ensure that the product is safely installed (with secondary retention / netting where appropriate) and in compliance with all applicable laws and regulations. To the extent permissible under applicable laws, Dialight disclaims all liability for personal injury and/or other damage resulting from any dislodgment or other dislocation of its products.

SafeSite® LED High Bay - UL / CSA

Passive Power Supply Model - 347 or 480 VAC



Proj	ect Information	Specifications				
Part Number:						
Project:						
Fixture Type:	Date:					
Ordering Information	on					
HE - D - Product Code Cert. Lens Materia		- N - W men Controls Mounting Power Cable	- N - G - N			
Product Code	Beam Distribution	Lumen Type	Power Cable			
HE High Bay	M Medium	A 11,300 Lumens	W 10' (3 meter) Power Cable			
		B 14,300 Lumens				
		C 18,000 Lumens				
		E 27,000 Lumens				
Certification			Electrical Accessories			
D UL 844 CID2, CII, CIII	CCT & CRI		N No Plug			
Class I, Zone 2	C Cool White 5000K - 80 CRI	Controls				
	N Neutral White 4000K - 80 CRI	N No Dimming				
			Coatings			
			G Gray (RAL 7040)			
Lens Material		Mounting Options				
7 Glass - Clear	Operating Voltage	N Pendant 3/4" NPT				
L Polycarbonate Dome - Diffused		P Pendant 3/4" NPT with Safety	0.11			
R Power Wash Glass, Clear	Q 347 VAC	Retention Tabs	Option			
			N No Option			
Notes						
1) Lumon type based on using a	alass lone. See tables for lumons when changing le	neoe				

DISCLAIMER. All product information provided is, to the best of Dialight's knowledge, accurate as of the date of publication. When ordering, refer to www.dialight.com for current versions of: (a) relevant product documentation (including the relevant product data sheets); (b) Dialight terms and conditions of sale; and, (c) the relevant product warranty. To the extent that any contract is deemed formed between Dialight and the purchaser of Dialight products and/or an end-user, versions of documents available at www.dialight.com as at the date of sale shall be the versions incorporated therein. In the event of any discrepancy between this document or information provided at www.dialight.com, the latter shall prevail.

Ordering Information

SafeSite® LED High Bay - Passive Power Supply Model



Passive Power Supply Model - 347 VAC									
Part Number	Lumens	Wattage	lm/W	ССТ	Lens	Beam Distribution	Hardware Options	Wiring	
HED-7MCQ-ENNW-NGN	27,000	206	131	CW	Glass - Clear	Medium	Pendant 3/4" NPT	10' Power Cable	
HED-7MCQ-CNNW-NGN	18,000	136	132	CW	Glass - Clear	Medium	Pendant 3/4" NPT	10' Power Cable	
HED-7MCQ-BNNW-NGN	14,300	100	143	CW	Glass - Clear	Medium	Pendant 3/4" NPT	10' Power Cable	
HED-7MCQ-ANNW-NGN	11,300	81	140	CW	Glass - Clear	Medium	Pendant 3/4" NPT	10' Power Cable	
			Pas	sive Power	Supply Model - 480 VA	C			
HED-7MCP-ENNW-NGN	27,000	206	131	CW	Glass - Clear	Medium	Pendant 3/4" NPT	10' Power Cable	
HED-7MCP-CNNW-NGN	18,000	129	140	CW	Glass - Clear	Medium	Pendant 3/4" NPT	10' Power Cable	
HED-7MCP-BNNW-NGN	14,300	116	123	CW	Glass - Clear	Medium	Pendant 3/4" NPT	10' Power Cable	
HED-7MCP-ANNW-NGN	11,300	73	155	CW	Glass - Clear	Medium	Pendant 3/4" NPT	10' Power Cable	

All values typical unless otherwise stated (tolerance +/- 10%)

DISCLAIMER. All product information provided is, to the best of Dialight's knowledge, accurate as of the date of publication. When ordering, refer to www.dialight.com for current versions of: (a) relevant product data sheets); (b) Dialight terms and conditions of sale; and, (c) the relevant product warranty. To the extent that any contract is deemed formed between Dialight and the purchaser of Dialight products and/or an end-user, versions of documents available at www.dialight.com as at the date of sale shall be the versions incorporated therein. In the event of any discrepancy between this document or information provided at www.dialight.com, the latter shall prevail.

SafeSite® LED Low Bay - UL / CSA

Corded Model & Integrated Wiring Box Model

Corded Model



Mechanical Information:

Fixture weight:

18 lbs (8.16kg)

Shipping weight:

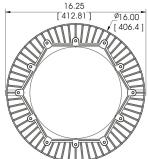
24 lbs (10.8kg)

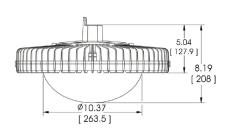
Mounting:

3/4" NPT - top Various Kits

Power Cord:

10' 18 AWG STOOW/SOOW





Integrated Wiring Box Model



Mechanical Information:

Fixture weight:

20 lbs (9 kg)

Shipping weight:

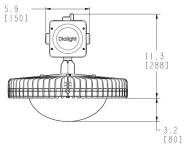
26 lbs (12 kg)

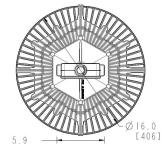
Mounting:

3/4" NPT or Hook Various Kits

Wiring Box Cable Entries:

(2x) 3/4" NPT





Dimensions in inches (mm)

Certifications & Ratings:

10 year warranty

UL 8750 NEMA 4X

IP66/67 L70 rated for >150,000 hours

Class I, Div. 2, Groups A, B, C, D Class I, Zone 2, Group IIC

Class II, Div. 1 Groups E, F, G (corded model only)

Class II, Div. 2 Groups F, G Class III, Div. 1 & 2

Variable Dimming:

Variable Dimming Control: 0-10 VDC

Dimming Range: 10 VDC = 100% light output

0 VDC = <10% light output

Electrical Specifications:

Operating Voltage: 100-277 VAC (120-250 VDC)

347-480 VAC

Total system power

consumption: See table

Operating Temp: -40°F to +149°F (-40°C to+65°C)

Harmonics: IEC 61000-3-2 Class C

Noise requirement /EMC: FCC Title 47, Subpart B, Section

15, class A device. RF Immunity;

10V/m, 80MHz-1GHz

Transient protection: 100-277 VAC models tested to

withstand up to 8kV/4kA per IEEE

C62.41

347-480VAC models tested to withstand up to 6kV/3kA per IEEE

C62.41

THD: 6k-18k lm models: <20%

4k lm models: <30%

Power Factor: >0.9
Fusing: Internal

Construction:

Housing: Copper free aluminum

Finish: Superior dual coat finish

Sealed polyester topcoat Chemical-resistant epoxy primer

Lens: See table

Photometric Information:

CRI: 80

CCT: 5000K (cool white)

4000K (neutral white) 2700K (warm white)

All values typical unless otherwise stated (tolerance +/- 10%)

WARNING - INSTALLATION & SECONDARY RETENTION. Use of any Dialight products without proper installation (including secondary retention / netting) and periodic inspections could cause severe injury or death. Dialight recommends that all installations should use secondary retention / netting (appropriate to the installation environment) where applicable. It is the exclusive responsibility of the contractor, installer and/or end-user to: (a) determine the suitability of the product for its intended application; and, (b) ensure that the product is safely installed (with secondary retention / netting where appropriate) and in compliance with all applicable laws and regulations. To the extent permissible under applicable laws, Dialight disclaims all liability for personal injury and/or other damage resulting from any dislodgment or other dislocation of its products.

SafeSite® LED Low Bay - UL / CSA

Corded & Integrated Wiring Box



N No Option



	Project Informa	tion	Specifications			
Part Number:						
Project:						
Fixture Type:		Date:	1			
Ordering Infor	mation					
Product Code Cert.	Lens Beam Dist.		umen Type Controls Mounting Options Pow Cab			
Product Code	Beam	Distribution	Lumen Type	Power Cable		
LC Low Bay Integrated	Wiring Box U U	Iltra Wide	4 3,900 Lumens (100-277V only)	N No Cord (LC only)		
LE Low Bay			6 6,400 Lumens (100-277V only)	W 10' [3 meter] Power Cable (LE only)		
			9 9,200 Lumens			
			B 13,200 Lumens	_		
			C 17,200 Lumens			
Certification				Electrical Accessories		
D UL 844 CID2, CII, CI				N No Plug		
Class I, Zone 2	CCT 8	& CRI	- Controls			
	C	Cool White 5000K - 80 CRI	D Dimming (0-10V)	-		
	<u>N</u> N	leutral White 4000K - 80 CRI	N No Option	-		
				Coatings		
Lens Material				G Gray (RAL 7040)		
4 Polycarbonate - Clea	ar		Mounting Options			
5 Polycarbonate - Diffu			H Hook (LC only)	-		
L Polycarbonate Dome	D:# 1	ating Voltage	N Pendant 3/4" NPT	-		
· · · · · · · · · · · · · · · · · · ·		00-277 VAC / 120-250 VDC	P Pendant 3/4" NPT with Safety	Option		

DISCLAIMER. All product information provided is, to the best of Dialight's knowledge, accurate as of the date of publication. When ordering, refer to www.dialight.com for current versions of: (a) relevant product documentation (including the relevant product data sheets); (b) Dialight terms and conditions of sale; and, (c) the relevant product warranty. To the extent that any contract is deemed formed between Dialight and the purchaser of Dialight products and/or an end-user, versions of documents available at www.dialight.com as at the date of sale shall be the versions incorporated therein. In the event of any discrepancy between this document or information provided at www.dialight.com, the latter shall prevail.

Retention Tabs

(LC only)

R Safety Retention Tabs with Hook

347-480 VAC

Ordering Information

Corded Model & Integrated Wiring Box Model





	Corded Model - Class I, Div. 2 - 100-277 VAC / 120-250 VDC									
Part Number	Lumens	Wattage	lm/W	ССТ	Lens	Beam Distribution	Hardware Options	Wiring		
LED-LUC2-CNNW-NGN	17,200	150	115	CW	Polycarbonate Dome - Diffused	Ultra Wide	Pendant 3/4" NPT	10' Power Cable		
LED-LUC2-BNNW-NGN	13,100	112	117	CW	Polycarbonate Dome - Diffused	Ultra Wide	Pendant 3/4" NPT	10' Power Cable		
LED-LUC2-9NNW-NGN	9,200	78	118	CW	Polycarbonate Dome - Diffused	Ultra Wide	Pendant 3/4" NPT	10' Power Cable		
LED-LUC2-6NNW-NGN	6,400	50	128	CW	Polycarbonate Dome - Diffused	Ultra Wide	Pendant 3/4" NPT	10' Power Cable		
				Corded	Model - Class I, Div. 2 - 347-4	180 VAC				
LED-LUC5-CNNW-NGN	17,200	150	115	CW	Polycarbonate Dome - Diffused	Ultra Wide	Pendant 3/4" NPT	10' Power Cable		
LED-LUC5-BNNW-NGN	13,100	112	117	CW	Polycarbonate Dome - Diffused	Ultra Wide	Pendant 3/4" NPT	10' Power Cable		
LED-LUC5-9NNW-NGN	9,200	78	118	CW	Polycarbonate Dome - Diffused	Ultra Wide	Pendant 3/4" NPT	10' Power Cable		

All values typical unless otherwise stated (tolerance +/- 10%)

DISCLAIMER. All product information provided is, to the best of Dialight's knowledge, accurate as of the date of publication. When ordering, refer to www.dialight.com for current versions of: (a) relevant product documentation (including the relevant product data sheets); (b) Dialight terms and conditions of sale; and, (c) the relevant product warranty. To the extent that any contract is deemed formed between Dialight and the purchaser of Dialight products and/or an end-user, versions of documents available at www.dialight.com as at the date of sale shall be the versions incorporated therein. In the event of any discrepancy between this document or information provided at www.dialight.com, the latter shall prevail.

⁰⁻¹⁰V dimming option available for products in the above table. Replace the ninth character N with D. Ex: LEU-LUC2-9NNW-NGN becomes LEU-LUC2-9DNW-NGN.

SafeSite® LED High Bay

Lumen Tables

	SafeSite CID1 High Bay 100-277 VAC										
Output	Wattage	Lens	Lens Material	Lumens 5000K CCT	Lumens 4000K CCT	Lumens 2700K CCT					
E	186	7	Glass	23,500	23,000	20,000					
	186	8	Glass Diffused	20,800	20,300	17,600					
С	129	7	Glass	16,000	15,700	13,600					
	129	8	Glass Diffused	14,000	14,000 13,700						
В	102	7	Glass	12,500	12,200	10,600					
В	102	8	Glass Diffused	11,000	10,800	9,400					
^	80	7	Glass	9,500	9,300	8,100					
A	80	8	Glass Diffused	8,400	8,200	7,100					

Higher efficiency models available. See Ultra-Efficient High Bay spec sheet.

	Passive Power Supply											
Output	Wattage 347 VAC	Wattage 480 VAC	Lens	Lens Material	Lumens 5000K CCT	Lumens 4000K CCT	Lumens 2700K CCT					
	206	206	7, R	Glass	27,000	26,400	23,000					
E	206	206	L, Z	Polycarbonate Dome Diffused	25,000	24,500	21,300					
	206	206	8, S	Glass Diffused	23,800	23,300	20,200					
	136	129	7, R	Glass	18,000	17,600	15,300					
C	136	129	L, Z	Polycarbonate Dome Diffused	16,800	16,400	14,300					
	136	129	8, S	Glass Diffused	15,800	15,500	13,400					
	100	116	7, R	Glass	14,300	14,000	12,200					
В	100	116	L, Z	Polycarbonate Dome Diffused	13,300	13,000	11,300					
	100	116	8, S	Glass Diffused	12,500	12,200	10,600					
	81	73	7, R	Glass	11,300	11,100	9,600					
A	81	73	L, Z	Polycarbonate Dome Diffused	10,300	10,100	8,800					
	81	73	8, S	Glass Diffused	9,800	9,600	8,300					

DISCLAIMER. All product information provided is, to the best of Dialight's knowledge, accurate as of the date of publication. When ordering, refer to www.dialight.com for current versions of: (a) relevant product documentation (including the relevant product data sheets); (b) Dialight terms and conditions of sale; and, (c) the relevant product warranty. To the extent that any contract is deemed formed between Dialight and the purchaser of Dialight products and/or an end-user, versions of documents available at www.dialight.com as at the date of sale shall be the versions incorporated therein. In the event of any discrepancy between this document or information provided at www.dialight.com, the latter shall prevail.

SafeSite® LED High Bay

Accessories



Suitable for: CID1 • CID2

HBXW1

- Wall mount HBXC1
- Ceiling mount



Suitable for: CID2

HBXW2

Swivel bracket and cable gland



HBXFLAG-Y HBXFLAG-O

- Yellow Aluminum
- Orange Aluminum



Suitable for: CID2

HBXCG

• Cable gland



Suitable for: CID2

HBX-DUAL-BRCKT

• Dual bracket



HBXSB

• Stainless steel (4x)



HBXCAB48

 48" long stainless steel safety rope (for use with safety bracket)



Suitable for:

CID1 • CID2

HBXW3-SSL-316

- Stainless steel swivel bracket
- 316 Stainless steel

HBXW3-SSL-304

- Stainless steel swivel bracket
- 304 Stainless steel

DISCLAIMER. All product information provided is, to the best of Dialight's knowledge, accurate as of the date of publication. When ordering, refer to www.dialight.com for current versions of: (a) relevant product documentation (including the relevant product data sheets); (b) Dialight terms and conditions of sale; and, (c) the relevant product warranty. To the extent that any contract is deemed formed between Dialight and the purchaser of Dialight products and/or an end-user, versions of documents available at www.dialight.com as at the date of sale shall be the versions incorporated therein. In the event of any discrepancy between this document or information provided at www.dialight.com, the latter shall prevail.

SafeSite® LED Area Light

100-277 VAC, 120-250 VDC





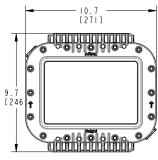
Certifications & Ratings*

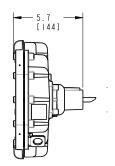
- 10 year warranty
- L70 > 150,000 hours @ 65°C
- UL 844, UL 1598/A
- CSA C22.2 No. 250
- CSA C22.2 No. 137-M81
- IP66 / 67 / 69
- NEMA 4X
- · Factory sealed

ALD/ALF:

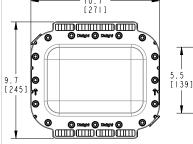
- Class I, Div. 2, Groups A, B, C, D
- Class I, Zone 2, Group IIC
- Class II, Div. 1, Groups E, F, G
- Zone 20 and 21
- · Class II, Div. 2 Groups F, G
- Class III, Div. 1 & 2

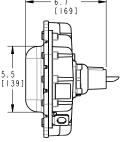
Tempered Glass Lens





Polycarbonate Lens





Dimensions in inches [mm]

Mechanical Information:

Fixture weight: 10 lb (4.5 kg) - Polycarbonate lens 12 lb (5.5 kg) - Tempered glass lens with stainless steel bracket: 13 lb (5.9 kg) - Polycarbonate lens 15 lb (6.8 kg) - Tempered glass lens

Shipping weight: Add 2 lb (0.91 kg) to weights above

Impact rating: IK10 - Polycarbonate lens

IK07 - Tempered glass lens

Cabling: 10' STOOW 1.02mm 18 AWG

Electrical Specifications:

Operating voltage: 100-277 VAC 50/60Hz, 120-250 VDC

Total system power

See table consumption:

-40°F to +149°F (-40°C to +65°C) Operating temperature:

EMC: FCC Title 47, Subpart B, Section 15,

Class A device CISPR-15

RF Immunity 20V/m 80MHz-1GHz.

Transient protection: 6 kV, 2 Ohm line-line and line-ground

Harmonics: IEC 61000-3-2, Class C

THD: < 20% Power factor: > 0.9

Construction:

Housing: Copper-free aluminum

Finish: Superior dual coat finish

- Sealed polyester topcoat

- Epoxy primer

Lens: Hard-coated polycarbonate

Tempered glass

Photometric Information:

CRI:

CCT: 5000K (cool white)

4000K (neutral white)

Optics:

180° forward throw for 45° mounting

Wide for 0° mounting

All values typical unless otherwise stated (tolerance +/- 10%)

Temperature Ratings							
Ambient Temperature Range T4A	Ambient Temperature Range T5						
-40°F to +149°F (-40°C to +65°C)	-40°F to +113°F (-40°C to +45°C)						

WARNING - INSTALLATION & SECONDARY RETENTION. Use of any Dialight products without proper installation (including secondary retention / netting) and periodic inspections could cause severe injury or death. Dialight recommends that all installations should use secondary retention / netting (appropriate to the installation environment) where applicable. It is the exclusive responsibility of the contractor, installer and/or end-user to: (a) determine the suitability of the product for its intended application; and, (b) ensure that the product is safely installed (with secondary retention / netting where appropriate) and in compliance with all applicable laws and regulations. To the extent permissible under applicable laws, Dialight disclaims all liability for personal injury and/or other damage resulting from any dislodgment or other dislocation of its products.

SafeSite® LED Area Light

100-277 VAC, 120-250 VDC with Universal Mounting Adapter

Universal Mounting Adapter



Wall & Ceiling Mount

45° Wall Mount

45° Stanchion Mount





Ceiling Mount

Conveyor Mount

90° Stanchion Mount







Certifications & Ratings*

- 10 year warranty
- L70 > 150,000 hours @ 65°C
- UL 844, UL 1598/A
- CSA C22,2 No. 250
- CSA C22.2 No. 137-M81
- IP66 / 67
- NEMA 4X
- Factory sealed

ALD/ALF:

- Class I, Div. 2, Groups A, B, C, D
- Class I, Zone 2, Group IIC
- Class II, Div. 1, Groups E, F, G
- Zone 20 and 21

ETL listed

- Class II, Div. 2 Groups F, G
- Zone 22
- Class III, Div. 1 & 2

Mechanical Information:

Fixture weight:

UMA models: 12 lb (5.5 kg) - Polycarbonate lens 15 lb (6.8 kg) - Tempered glass lens Wall mount models: 15 lb (6.8 kg) - Polycarbonate lens 18 lb (8.2 kg) - Tempered glass lens 45° wall mount models: 14 lb (6.4 kg) - Polycarbonate lens 17 lb (7.7 kg) - Tempered glass lens 15 lb (6.8 kg) - Polycarbonate lens 45° stanchion mount: 18 lb (8.2 kg) - Tempered glass lens 14 lb (6.4 kg) - Polycarbonate lens Ceilina mount: 7 lb (7.7 kg) - Tempered glass lens 90° stanchion mount: 16 lb (7.2 kg) - Polycarbonate lens 19 lb (8.6 kg) - Tempered glass lens

Shipping weight: Add 2 lb (0.91 kg) to weights above

Cabling: 14" leads 1.02 mm 18 AWG

Impact rating: IK10 - Polycarbonate lens IK07 - Tempered glass lens

Electrical Specifications:

Operating voltage: 100-277 VAC 50/60Hz, 120-250 VDC
Operating temperature: -40°F to +149°F (-40°C to +65°C)

EMC: FCC Title 47, Subpart B, Section 15,

Class A device CISPR-15

RF Immunity 20V/m 80MHz-1GHz.

6 kV, 2 Ohm line-line and line-ground

Harmonics: IEC 61000-3-2, Class C

THD: < 20% **Power factor:** > 0.9

Construction:

Transient protection:

Housing: Copper-free aluminum

Finish: Superior dual coat finish
- Sealed polyester topcoat

- Epoxy primer

Lens: Hard-coated polycarbonate

Tempered glass

Photometric Information:

CRI: 80

CCT: 5000K (cool white)

4000K (neutral white)

Optics: 360°

180° forward throw for 45° mounting

Wide for 0° mounting

All values typical unless otherwise stated (tolerance +/- 10%)

Temperature Ratings Ambient Temperature Pages T4A Ambient Temperature Pages T5						
Ambient Temperature Range T4A	Ambient Temperature Range T5					
-40°F to +149°F (-40°C to +65°C)	-40°F to +113°F (-40°C to +45°C)					

WARNING - INSTALLATION & SECONDARY RETENTION. Use of any Dialight products without proper installation (including secondary retention / netting) and periodic inspections could cause severe injury or death. Dialight recommends that all installations should use secondary retention / netting (appropriate to the installation environment) where applicable. It is the exclusive responsibility of the contractor, installer and/or end-user to: (a) determine the suitability of the product for its intended application; and, (b) ensure that the product is safely installed (with secondary retention / netting where appropriate) and in compliance with all applicable laws and regulations. To the extent permissible under applicable laws, Dialight disclaims all liability for personal injury and/or other damage resulting from any dislodgment or other dislocation of its products.

SafeSite® LED Area Light

100-277 VAC, 120-250 VDC





Project I	Information	Specifications				
Part Number:						
Project:						
Fixture Type:	Date:					
Ordering Information						
AL -	Beam CCT & Oper. Lum Dist. CRI Voltage Tyr		- N - G - N			
Product Code	CCT & CRI	Mounting Options	Hardware Accessories			
AL Area Light	C Cool White 5000K - 80 CRI N Neutral White 4000K - 80 CRI	Retro-fit Adapter Universal Mounting Adapter	N For Mounting Options - A, C, F, G, H, K, M, S, U, V, W, Y (individual wire leads are terminated			
D UL 844 Class I, Div. 2 Class II, Div. 1, 2, Class III, Div. 1, 2	Operating Voltage	B Swivel Bracket, Locking 0°- 90° 316 Stainless Steel	in adapter housing) W 10 ft (3 meter) Power Cable for Mounting Options - B, N			
Class I, Zone 2, Group IIC, CSA C22.2 No. 137-M81	2 100-277 VAC, 120-250 VDC	N 3/4" NPT Pendant				
F UL 844 Class II Div. 1, 2 Class I Div. 2, Class III, Div. 1,2 CSA C22.2 No. 137- M81	Lumen Type	A Appleton Mercmaster III C Crouse-Hinds - Champ	Electrical Accessories N No Option			
	3 3,100 Lumens	G GE Filtr-Gard				
Lens Material	4 4,200 Lumens	H Thomas & Betts Hazlux K Killark Certilite & Certilite V				
5 Polycarbonate - Diffused	6 5,700 Lumens	M Appleton Mercmaster II				
7 Tempered Glass - Clear	7 7,300 Lumens	P Holophane Petrolux II and III	Coatings			
	9 9,000 Lumens	F Ceiling Mount	G Gray (RAL 7040)			
Beam Distribution	*For lumen output see page 21	S 45° Stanchion Mount				
A 180°	Controls	T 90° Stanchion Mount (NPT)				
B 360°	D Dimming (0-10V)	U UMA - Mounting Hub	Battery			
W Wide	N No Option	V 0° Wall Mount	N No Option			
		W 45° Wall Mount				
		Y 34mm Conveyor Mount				

Notes

- 1) For DLC approved model, dimming option is required.
- 2) When ordering Beam Distribution \boldsymbol{W} Wide: Lumen Type = 7.
- 3) When ordering Mounting Options "UMA" or "Retro-fit": Hardware Accessories = N.
- 4) When ordering Mounting Option U UMA Mounting Hub HZXW01, HZXW45, HZXS45, HZXT90, HZXFM or HZXCV34 are required. See page 28 for details.
- 5) Lumen outputs shown are for Tempered Glass lens, 360° optic. For additional options please see page 21.

DISCLAIMER. All product information provided is, to the best of Dialight's knowledge, accurate as of the date of publication. When ordering, refer to www.dialight.com for current versions of: (a) relevant product data sheets); (b) Dialight terms and conditions of sale; and, (c) the relevant product warranty. To the extent that any contract is deemed formed between Dialight and the purchaser of Dialight products and/or an end-user, versions of documents available at www.dialight.com as at the date of sale shall be the versions incorporated therein. In the event of any discrepancy between this document or information provided at www.dialight.com, the latter shall prevail.

Ordering Information

SafeSite® LED Area Light - 100-277 VAC, 120-250 VDC





			10	00-277	VAC, 120-250 VDC Mode	el		
Part Number	Initial Fixture Lumens	Wattage	lm/W	ССТ	Lens	Beam Distribution	Controls Option	Mounting
ALD-7AC2-9NNW-NGN	8,800	66	133	CW	Tempered Glass	180°	No Option	3/4" NPT
ALD-5AC2-9NNW-NGN	8,100	66	123	cw	Polycarbonate Diffused	180°	No Option	3/4" NPT
ALD-7BC2-9NNW-NGN	9,000	66	136	cw	Tempered Glass	360°	No Option	3/4" NPT
ALD-5BC2-9NNW-NGN	8,300	66	126	cw	Polycarbonate Diffused	360°	No Option	3/4" NPT
ALD-7AC2-7NNW-NGN	7,100	52	137	CW	Tempered Glass	180°	No Option	3/4" NPT
ALD-5AC2-7NNW-NGN	6,600	52	127	cw	Polycarbonate Diffused	180°	No Option	3/4" NPT
ALD-7BC2-7NNW-NGN	7,300	52	140	cw	Tempered Glass	360°	No Option	3/4" NPT
ALD-5BC2-7NNW-NGN	6,700	52	129	cw	Polycarbonate Diffused	360°	No Option	3/4" NPT
ALD-7WC2-7NNW-NGN	7,300	64	114	CW	Tempered Glass	Wide	No Option	3/4" NPT
ALD-5WC2-7NNW-NGN	6,700	64	105	CW	Polycarbonate Diffused	Wide	No Option	3/4" NPT
ALD-7AC2-6NNW-NGN	5,500	40	138	CW	Tempered Glass	180°	No Option	3/4" NPT
ALD-5AC2-6NNW-NGN	5,100	40	128	CW	Polycarbonate Diffused	180°	No Option	3/4" NPT
ALD-7BC2-6NNW-NGN	5,700	40	143	CW	Tempered Glass	360°	No Option	3/4" NPT
ALD-5BC2-6NNW-NGN	5,300	40	133	CW	Polycarbonate Diffused	360°	No Option	3/4" NPT
ALD-7AC2-4NNW-NGN	4,100	30	137	CW	Tempered Glass	180°	No Option	3/4" NPT
ALD-5AC2-4NNW-NGN	3,800	30	127	CW	Polycarbonate Diffused	180°	No Option	3/4" NPT
ALD-7BC2-4NNW-NGN	4,200	30	140	cw	Tempered Glass	360°	No Option	3/4" NPT
ALD-5BC2-4NNW-NGN	3,900	30	130	cw	Polycarbonate Diffused	360°	No Option	3/4" NPT
ALD-7AC2-3NNW-NGN	3,000	24	125	cw	Tempered Glass	180°	No Option	3/4" NPT
ALD-5AC2-3NNW-NGN	2,800	24	117	cw	Polycarbonate Diffused	180°	No Option	3/4" NPT
ALD-7BC2-3NNW-NGN	3,100	24	129	cw	Tempered Glass	360°	No Option	3/4" NPT
ALD-5BC2-3NNW-NGN	2,800	24	117	cw	Polycarbonate Diffused	360°	No Option	3/4" NPT
	10	0-277 VAC	, 120-25	0 VDC	Model with Retro-fit Ada	pters - Crouse Hinds	•	
ALD-7BC2-7NCN-NGN	7,300	52	140	CW	Tempered Glass	360°	No Option	Retro-fit: Crouse Hi
ALD-5BC2-7NCN-NGN	6,700	52	129	cw	Polycarbonate Diffused	360°	No Option	Retro-fit: Crouse Hi
ALD-7BC2-6NCN-NGN	5,700	40	143	cw	Tempered Glass	360°	No Option	Retro-fit: Crouse H
ALD-5BC2-6NCN-NGN	5,300	40	133	CW	Polycarbonate Diffused	360°	No Option	Retro-fit: Crouse H
		100-27	7 VAC, 12	20-250	VDC Model with Retro-fi	t Adapters - GE		
ALD-7BC2-7NGN-NGN	7,300	52	140	CW	Tempered Glass	360°	No Option	Retro-fit: GE
ALD-5BC2-7NGN-NGN	6,700	52	129	CW	Polycarbonate Diffused	360°	No Option	Retro-fit: GE
ALD-7BC2-6NGN-NGN	5,700	40	143	cw	Tempered Glass	360°	No Option	Retro-fit: GE
ALD-5BC2-6NGN-NGN	5,300	40	133	CW	Polycarbonate Diffused	360°	No Option	Retro-fit: GE

See ordering chart for additional options.

See ordering or late for adultonal options.

For DLC-approved products that require 0-10V dimming, replace the 9th character "N" with "D". ALU-7BC2-9NNW-NGN becomes ALU-7BC2-9DNW-NGN.

0-10V dimming products are supplied with a 5 conductor cable.

DISCLAIMER. All product information provided is, to the best of Dialight's knowledge, accurate as of the date of publication. When ordering, refer to www.dialight.com for current versions of: (a) relevant product documentation (including the relevant product data sheets); (b) Dialight terms and conditions of sale; and, (c) the relevant product warranty. To the extent that any contract is deemed formed between Dialight and the purchaser of Dialight products and/or an end-user, versions of documents available at www.dialight.com as at the date of sale shall be the versions incorporated therein. In the event of any discrepancy between this document or information provided at www.dialight.com, the latter shall prevail.

Ordering Information







100-277 VAC, 120-250 VDC with Universal Mounting Adapter								
Part Number	Initial Fixture Lumens	Wattage	lm/W	ССТ	Lens	Beam Distribution	Controls Option	Mounting
ALD-7AC2-7NUN-NGN	7,100	52	137	cw	Tempered Glass	180°	No Option	UMA Hub
ALD-5AC2-7NUN-NGN	6,600	52	127	CW	Polycarbonate Diffused	180°	No Option	UMA Hub
ALD-7BC2-7NUN-NGN	7,300	52	140	cw	Tempered Glass	360°	No Option	UMA Hub
ALD-5BC2-7NUN-NGN	6,700	52	129	cw	Polycarbonate Diffused	360°	No Option	UMA Hub
ALD-7AC2-6NUN-NGN	5,500	40	138	CW	Tempered Glass	180°	No Option	UMA Hub
ALD-5AC2-6NUN-NGN	5,100	40	128	CW	Polycarbonate Diffused	180°	No Option	UMA Hub
ALD-7BC2-6NUN-NGN	5,700	40	143	CW	Tempered Glass	360°	No Option	UMA Hub
ALD-5BC2-6NUN-NGN	5,300	40	133	CW	Polycarbonate Diffused	360°	No Option	UMA Hub
ALD-7AC2-7NSN-NGN	7,100	52	137	cw	Tempered Glass	180°	No Option	45° Stanchion
ALD-5AC2-7NSN-NGN	6,600	52	127	cw	Polycarbonate Diffused	180°	No Option	45° Stanchion
ALD-7AC2-6NSN-NGN	5,500	40	138	cw	Tempered Glass	180°	No Option	45° Stanchion
ALD-5AC2-6NSN-NGN	5,100	40	128	cw	Polycarbonate Diffused	180°	No Option	45° Stanchion
ALD-7AC2-4NSN-NGN	4,100	30	137	CW	Tempered Glass	180°	No Option	45° Stanchion
ALD-5AC2-4NSN-NGN	3,800	30	127	cw	Polycarbonate Diffused	180°	No Option	45° Stanchion
ALD-7AC2-7NWN-NGN	7,100	52	137	CW	Tempered Glass	180°	No Option	45° Wall
LD-5AC2-7NWN-NGN	6,600	52	127	CW	Polycarbonate Diffused	180°	No Option	45° Wall
LD-7AC2-6NWN-NGN	5,500	40	138	CW	Tempered Glass	180°	No Option	45° Wall
ALD-5AC2-6NWN-NGN	5,100	40	128	cw	Polycarbonate Diffused	180°	No Option	45° Wall
LD-7AC2-4NWN-NGN	4,100	30	137	CW	Tempered Glass	180°	No Option	45° Wall
ALD-5AC2-4NWN-NGN	3,800	30	127	cw	Polycarbonate Diffused	180°	No Option	45° Wall
ALD-7AC2-7NVN-NGN	7,100	52	137	cw	Tempered Glass	180°	No Option	0° Wall
ALD-5AC2-7NVN-NGN	6,600	52	127	cw	Polycarbonate Diffused	180°	No Option	0° Wall
ALD-7AC2-6NVN-NGN	5,500	40	138	cw	Tempered Glass	180°	No Option	0° Wall
ALD-5AC2-6NVN-NGN	5,100	40	128	cw	Polycarbonate Diffused	180°	No Option	0° Wall
ALD-7AC2-4NVN-NGN	4,100	30	137	cw	Tempered Glass	180°	No Option	0° Wall
ALD-5AC2-4NVN-NGN	3,800	30	127	cw	Polycarbonate Diffused	180°	No Option	0° Wall
ALD-7BC2-7NFN-NGN	7,100	52	137	CW	Tempered Glass	360°	No Option	Ceiling Mount
ALD-5BC2-7NFN-NGN	6,600	52	127	cw	Polycarbonate Diffused	360°	No Option	Ceiling Mount
ALD-7BC2-6NFN-NGN	5,500	40	138	cw	Tempered Glass	360°	No Option	Ceiling Mount
ALD-5BC2-6NFN-NGN	5,100	40	128	cw	Polycarbonate Diffused	360°	No Option	Ceiling Mount
ALD-7BC2-4NFN-NGN	4,100	30	137	cw	Tempered Glass	360°	No Option	Ceiling Mount
ALD-5BC2-4NFN-NGN	3,800	30	127	CW	Polycarbonate Diffused	360°	No Option	Ceiling Mount

See ordering chart for additional options.

0-10V dimming products are supplied with a 5 conductor cable.

DISCLAIMER. All product information provided is, to the best of Dialight's knowledge, accurate as of the date of publication. When ordering, refer to www.dialight.com for current versions of: (a) relevant product documentation (including the relevant product data sheets); (b) Dialight terms and conditions of sale; and, (c) the relevant product warranty. To the extent that any contract is deemed formed between Dialight and the purchaser of Dialight products and/or an end-user, versions of documents available at www.dialight.com as at the date of sale shall be the versions incorporated therein. In the event of any discrepancy between this document or information provided at www.dialight.com, the latter shall prevail.

For DLC-approved products that require 0-10V dimming, replace the 9th character "N" with "D". ALU-7BC2-9NNW-NGN becomes ALU-7BC2-9DNW-NGN.

Class I, Div. 1



Certifications & Ratings*

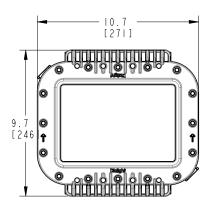
- 10 year warranty
- L70 > 150,000 hours @ 65°C
- UL 844. UL 1598/A
- CSA C22.2 No. 250
- CSA C22.2 No. 137-M81
- IP66 / 67 / 69
- NEMA 4X

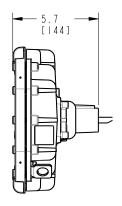
OR

- Class I, Division 1, Groups C-D Locations
- · Class I, Zone 1, Group IIB

*ETL listed

- Factory sealed
- Class I, Division 1, Group B-D Locations
- Class I, Zone 1, Group IIB + Hvdrogen
- Class II, Division 1, Groups E-G Locations
- Zone 21, Zone 22
- Class II, Division 1, Groups E-G Locations
- Zone 21, Zone 22





Dimensions in inches [mm]

Mechanical Information:

Fixture weight: 15 lb (6.8 kg)

Shipping weight: Add 2 lb (0.91 kg) to weights above

Cabling: 10' (3.5 m) 5 conductor SOOW

Impact rating: IK07 - Tempered glass lens

Cabling: 10' STOOW 1.02mm 18 AWG

Electrical Specifications:

Operating voltage: 100-277 VAC 50/60Hz, 120-250 VDC

Total system power

consumption: See table

Operating temperature: -40°F to +149°F (-40°C to +65°C)

EMC: FCC Title 47, Subpart B, Section 15,

Class A device CISPR-15

RF Immunity 20V/m 80MHz-1GHz.

Transient protection: 6 kV, 2 Ohm line-line and line-ground

Harmonics: IEC 61000-3-2, Class C

THD: < 20%

Power factor: > 0.9

Construction:

Housing: Copper-free aluminum

Finish: Superior dual coat finish

- Sealed polyester topcoat

- Epoxy primer

Lens: Tempered glass

Photometric Information:

CRI: 80

CCT: 5000K (cool white)

4000K (neutral white)

Optics: 360°

180° forward throw for 45° mounting

Wide for 0° mounting

All values typical unless otherwise stated (tolerance +/- 10%)

Temperature Ratings				
Ambient Temperature Range T4A	Ambient Temperature Range T5			
-40°F to +149°F (-40°C to +65°C)	-40°F to +113°F (-40°C to +45°C)			

WARNING - INSTALLATION & SECONDARY RETENTION. Use of any Dialight products without proper installation (including secondary retention / netting) and periodic inspections could cause severe injury or death. Dialight recommends that all installations should use secondary retention / netting (appropriate to the installation environment) where applicable. It is the exclusive responsibility of the contractor, installer and/or end-user to: (a) determine the suitability of the product for its intended application; and, (b) ensure that the product is safely installed (with secondary retention / netting where appropriate) and in compliance with all applicable laws and regulations. To the extent permissible under applicable laws, Dialight disclaims all liability for personal injury and/or other damage resulting from any dislodgment or other dislocation of its products.

Class I, Div. 1

2) For lumen output see page 21.



Part Number:		Specific	ations
Part Number:	1 1	<u> </u>	auons
Project:			
Fixture Type: Date	.		
Ordering Information			
AL - C - 7	2	- W	- N - G - N
Product Cert. Lens Beam CC1 Code Cert. Material Dist. CF		Mounting HW Options Access.	Elect. Coatings Battery Access.
Product Code	CCT & CRI		Mounting Options
AL Area Light	C Cool White 5000K - 80 CRI	_	B Swivel Bracket, Locking 0°- 90°
	N Neutral White 4000K - 80 CRI	_	316 Stainless Steel N 3/4" NPT
Certification			1V 3/4 INF I
C Class I, Division 1, Group B-D Locations Class I, Zone 1, Group IIB + Hydrogen	Operating Voltage	_	
Class II, Division 1, Groups E-G Locations Zone 21, Zone 22	2 100-277 VAC, 120-250 VDC	_	Hardware Accessories
OR Class I, Division 1, Groups C-D Locations			W 10 ft (3 meter) Power Cable
Class I, Zone 1, Group IIB Class II, Division 1, Groups E-G Locations	Lumen Type	_	
Zone 21, Zone 22	3 3,001 - 4,000 Lumens	_	Electrical Accessories
Lens Material	4 4,001 - 5,000 Lumens	_	N No Option
7 Tempered Glass - Clear	6 5,001 - 6,000 Lumens	_	
Tomporou citado Cioai	7 6,001 - 7,000 Lumens 9 8,001 - 9,000 Lumens	_	Coatings
	- 0,001 0,000 Euriteits	_	G Gray (RAL 7040)
Beam Distribution	Controls		
A 180°	D Dimming (0-10V)	_	
M Wide	N No Option	_	Battery No. No. Ontion
W Wide		_	N No Option
Notes 1) When ordering Beam Distribution W - Wide: Lumen Typ			

DISCLAIMER. All product information provided is, to the best of Dialight's knowledge, accurate as of the date of publication. When ordering, refer to www.dialight.com for current versions of: (a) relevant product data sheets); (b) Dialight terms and conditions of sale; and, (c) the relevant product warranty. To the extent that any contract is deemed formed between Dialight and the purchaser of Dialight products and/or an end-user, versions of documents available at www.dialight.com as at the date of sale shall be the versions incorporated therein. In the event of any discrepancy between this document or information provided at www.dialight.com, the latter shall prevail.

Ordering Information

SafeSite® LED Area Light - Class I, Div. 1



				C	lass I, Div. 1 Model			
Part Number	Initial Fixture Lumens	Wattage	lm/W	ССТ	Lens	Beam Distribution	Controls Option	Mounting
ALC-7BC2-9NNW-NGN	8,600	66	130	cw	Tempered Glass	360	No Option	3/4" NPT
ALC-7AC2-9NNW-NGN	8,400	66	127	CW	Tempered Glass	180	No Option	3/4" NPT
ALC-7BC2-7NNW-NGN	7,000	52	135	CW	Tempered Glass	360	No Option	3/4" NPT
ALC-7AC2-7NNW-NGN	6,800	52	131	CW	Tempered Glass	180	No Option	3/4" NPT
ALC-7BC2-6NNW-NGN	5,400	40	135	CW	Tempered Glass	360	No Option	3/4" NPT
ALC-7AC2-6NNW-NGN	5,300	40	133	CW	Tempered Glass	180	No Option	3/4" NPT
ALC-7BC2-4NNW-NGN	4,000	30	133	CW	Tempered Glass	360	No Option	3/4" NPT
ALC-7AC2-4NNW-NGN	3,900	30	130	CW	Tempered Glass	180	No Option	3/4" NPT
ALC-7BC2-3NNW-NGN	2,900	24	121	CW	Tempered Glass	360	No Option	3/4" NPT
ALC-7AC2-3NNW-NGN	2,900	24	121	CW	Tempered Glass	360	No Option	3/4" NPT
		100-2	277 VAC,	120-25	0 VDC Model with Adju	stable Bracket		
ALC-7BC2-9NBW-NGN	8,600	66	130	CW	Tempered Glass	360	No Option	Stainless Steel Adjustable Bracket
ALC-7AC2-9NBW-NGN	8,400	66	127	CW	Tempered Glass	180	No Option	Stainless Steel Adjustable Bracket
ALC-7BC2-7NBW-NGN	7,000	52	135	CW	Tempered Glass	360	No Option	Stainless Steel Adjustable Bracket
ALC-7AC2-7NBW-NGN	6,800	52	131	CW	Tempered Glass	180	No Option	Stainless Steel Adjustable Bracket
ALC-7BC2-6NBW-NGN	5,400	40	135	CW	Tempered Glass	360	No Option	Stainless Steel Adjustable Bracket
ALC-7AC2-6NBW-NGN	5,300	40	133	CW	Tempered Glass	180	No Option	Stainless Steel Adjustable Bracket
ALC-7BC2-4NBW-NGN	4,000	30	133	CW	Tempered Glass	360	No Option	Stainless Steel Adjustable Bracket
ALC-7AC2-4NBW-NGN	3,900	30	130	CW	Tempered Glass	180	No Option	Stainless Steel Adjustable Bracket
ALC-7BC2-3NBW-NGN	2,900	24	121	CW	Tempered Glass	360	No Option	Stainless Steel Adjustable Bracket
ALC-7AC2-3NBW-NGN	2,900	24	121	CW	Tempered Glass	360	No Option	Stainless Steel Adjustable Bracket

See ordering chart for additional options.

DISCLAIMER. All product information provided is, to the best of Dialight's knowledge, accurate as of the date of publication. When ordering, refer to www.dialight.com for current versions of: (a) relevant product documentation (including the relevant product data sheets); (b) Dialight terms and conditions of sale; and, (c) the relevant product warranty. To the extent that any contract is deemed formed between Dialight and the purchaser of Dialight products and/or an end-user, versions of documents available at www.dialight.com as at the date of sale shall be the versions incorporated therein. In the event of any discrepancy between this document or information provided at www.dialight.com, the latter shall prevail.

347/480 VAC



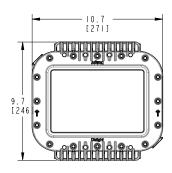


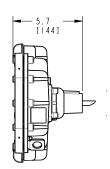
Certifications & Ratings*

- 5 year warranty
- UĽ 1598/A, UĽ 844
- L70 > 100,000h @ 25°C
- Class I, Div. 1, Groups B, C, D
- Class I, Div. 2, Groups A, B, C, D
- · Class II, Div. 1, Groups E, F, G

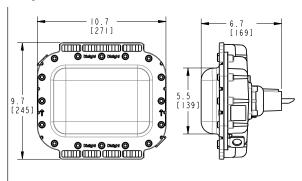
- Class III, Div. 1 & 2
- CSA C22.2 No. 137
- CSA C22.2 No. 250
- IP66 / 67
- NEMA 4X

Tempered Glass Lens





Polycarbonate Lens



Dimensions in inches [mm]

Mechanical Information:

Fixture weight: 10 lb (4.5 kg) - Polycarbonate lens 12 lb (5.5 kg) - Tempered glass lens Wall mount models: 15 lb (6.8 kg) - Polycarbonate lens 18 lb (8.2 kg) - Tempered glass lens 14 lb (6.4 kg) - Polycarbonate lens 45° wall mount models: 17 lb (7.7 kg) - Tempered glass lens 45° stanchion mount: 15 lb (6.8 kg) - Polycarbonate lens 18 lb (8.2 kg) - Tempered glass lens 90° stanchion mount: 16 lb (7.2 kg) - Polycarbonate lens 19 lb (8.6 kg) - Tempered glass lens

Class I, Div. 1 model: 15 lb (6.8 kg)

Shipping weight: Add 2 lb (0.91 kg) to weights above

Impact rating: IK10 - Polycarbonate lens IK07 - Tempered glass lens

Cabling: 10' STOOW 1.02mm 18 AWG

Electrical Specifications:

Operating voltage: 347/480 VAC

Total system power

consumption: See table

-40°F to +149°F (-40°C to +65°C) Operating temperature:

EMC: FCC Title 47, Subpart B, Section 15, Class A device

RF Immunity 20V/m 80MHz-1GHz.

Transient protection: 6 kV, 2 Ohm line-line and line-ground

IEC 61000-3-2, Class C Harmonics:

THD: < 20% Power factor: > 0.9

Construction:

Housing: Copper-free aluminum Finish: Superior dual coat finish - Sealed polyester topcoat

- Epoxy primer

Lens: Tempered glass

Photometric Information:

CRI:

CCT: 5000K (cool white)

Optics:

180° forward throw for 45° mounting

All values typical unless otherwise stated (tolerance +/- 10%)

Temperatu	ure Ratings
Ambient Temperature Range T4A	Ambient Temperature Range T5
-40°F to +149°F (-40°C to +65°C)	-40°F to +113°F (-40°C to +45°C)

WARNING - INSTALLATION & SECONDARY RETENTION. Use of any Dialight products without proper installation (including secondary retention / netting) and periodic inspections could cause severe injury or death. Dialight recommends that all installations should use secondary retention / netting (appropriate to the installation environment) where applicable. It is the exclusive responsibility of the contractor, installer and/or end-user to: (a) determine the suitability of the product for its intended application; and, (b) ensure that the product is safely installed (with secondary retention / netting where appropriate) and in compliance with all applicable laws and regulations. To the extent permissible under applicable laws, Dialight disclaims all liability for personal injury and/or other damage resulting from any dislodgment or other dislocation of its products.

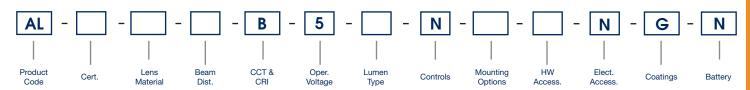
347/480 VAC





Project Information			Specifications
Part Number:			
Project:			
Fixture Type:		Date:	

Ordering Information



Product Code

AL Area Light

Certification

- Class I Div. 1 Groups C, D Class II Div. 1 Groups E, F, G CSA 22.2 No. 137
- UL 844 Class I Div. 2 CSA 22.2 No. 137 - M81
- UL 844 Class II Div. 1, 2 Class I Div. 2 CSA 22.2 No. 137 - M81
- Class I Div. 1 Groups B, C, D Class II Div. 1 Groups E, F, G CSA 22.2 No. 137

Lens Material

- Polycarbonate Diffused
- Tempered Glass Clear

Beam Distribution

180°

360° **CCT & CRI**

В

Cool White 5000K - 70 CRI

Operating Voltage

347/480 VAC

Lumen Type

- 2,200 Lumens
- 4.000 Lumens
- 5,000 Lumens
- 6.000 Lumens
- 7,200 Lumens
- *For lumen output see page 22

Controls

N No Options

Mounting Options

Retro-fit Adapter Universal Mounting Adapter

Swivel Bracket, Locking 0°-90° 316 Stainless Steel

3/4" NPT Pendant

- Appleton Mercmaster III
- С Crouse-Hinds - Champ
- G GE Filtr-Gard
- Thomas & Betts Hazlux
- Killark Certilite & Certilite V
- Appleton Mercmaster II
- Holophane Petrolux II and III
- Ceiling Mount
- 45° Stanchion Mount
- 90° Stanchion Mount (NPT)
- UMA Mounting Hub
- 0° Wall Mount
- 45° Wall Mount
- 34mm Conveyor Mount

Hardware Accessories

- For Mounting Options -A, C, F, G, H, K, M, S, U, V, W, Y (individual wire leads are terminated in adapter housing)
- 10 ft (3 meter) Power Cable Mounting Options - B, N

Electrical Accessories

N No Option

Coatings

G Gray (RAL 7040)

Battery

N No Option

- 1) When using "UMA" or "Retro-fit" mounting options, Hardware Accessories = N.
- 2) When orderings Certification option C or P:
 - Lens Material = 7 Glass Clear
 - Mounting Option = N 3/4" NPT or B Swivel Bracket, Locking 0° 90° 316 Stainless Steel
 - Hardware Accessories = W 10 ft (3 meter) Power Cable for Mounting Options B, N
- 3) Lumen outputs shown are for Tempered Glass lens, 360° optic. For additional options please see page 22.

DISCLAIMER. All product information provided is, to the best of Dialight's knowledge, accurate as of the date of publication. When ordering, refer to www.dialight.com for current versions of: (a) relevant product documentation (including the relevant product data sheets); (b) Dialight terms and conditions of sale; and, (c) the relevant product warranty. To the extent that any contract is deemed formed between Dialight and the purchaser of Dialight products and/or an end-user, versions of documents available at www.dialight.com as at the date of sale shall be the versions incorporated therein. In the event of any discrepancy between this document or information provided at www.dialight.com, the latter shall prevail.

Ordering Information

SafeSite® LED Area Light - 347/480 VAC





	347/480 VAC Model							
Part Number	Initial Fixture Lumens	Wattage	lm/W	ССТ	Lens	Beam Distribution	Controls Option	Mounting
ALD-7BB5-7NNW-NGN	7,200	68	106	CW	Tempered Glass	360°	No Option	3/4" NPT
ALD-5BB5-7NNW-NGN	7,000	68	103	CW	Polycarbonate Diffused	360°	No Option	3/4" NPT
ALD-7AB5-7NNW-NGN	7,200	68	106	CW	Tempered Glass	180°	No Option	3/4" NPT
ALD-5AB5-7NNW-NGN	7,000	68	103	CW	Polycarbonate Diffused	180°	No Option	3/4" NPT
ALD-7BB5-6NNW-NGN	6,000	58	103	CW	Tempered Glass	360°	No Option	3/4" NPT
ALD-5BB5-6NNW-NGN	5,700	58	98	CW	Polycarbonate Diffused	360°	No Option	3/4" NPT
ALD-7AB5-6NNW-NGN	6,000	58	103	CW	Tempered Glass	180°	No Option	3/4" NPT
ALD-5AB5-6NNW-NGN	6,000	58	103	CW	Polycarbonate Diffused	180°	No Option	3/4" NPT
ALD-7BB5-4NNW-NGN	4,000	38	105	CW	Tempered Glass	360°	No Option	3/4" NPT
ALD-5BB5-4NNW-NGN	3,800	38	100	CW	Polycarbonate Diffused	360°	No Option	3/4" NPT
ALD-7AB5-4NNW-NGN	4,000	38	105	CW	Tempered Glass	180°	No Option	3/4" NPT
ALD-5AB5-4NNW-NGN	3,800	38	100	CW	Polycarbonate Diffused	180°	No Option	3/4" NPT
	1	00-277 VA	C, 120-2	50 VDC	Model with Retro-fit Ada	apters - Crouse Hind	ls	
ALD-7BB5-6NCN-NGN	6,000	58	103	CW	Tempered Glass	360°	No Option	Retro-fit: Crouse Hinds
ALD-5BB5-6NCN-NGN	6,000	58	103	CW	Polycarbonate Diffused	360°	No Option	Retro-fit: Crouse Hinds
ALD-7AB5-6NCN-NGN	6,000	58	103	CW	Tempered Glass	180°	No Option	Retro-fit: Crouse Hinds
ALD-5AB5-6NCN-NGN	6,000	58	103	CW	Polycarbonate Diffused	180°	No Option	Retro-fit: Crouse Hinds

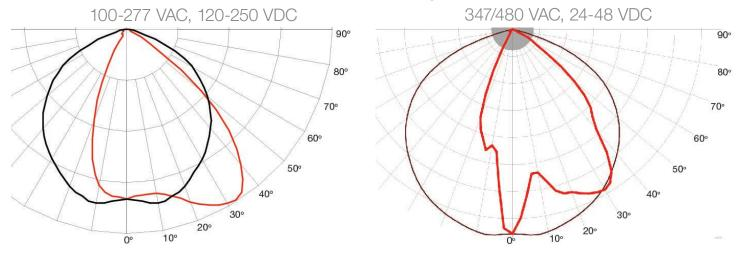
See ordering chart for additional options.

DISCLAIMER. All product information provided is, to the best of Dialight's knowledge, accurate as of the date of publication. When ordering, refer to www.dialight.com for current versions of: (a) relevant product documentation (including the relevant product data sheets); (b) Dialight terms and conditions of sale; and, (c) the relevant product warranty. To the extent that any contract is deemed formed between Dialight and the purchaser of Dialight products and/or an end-user, versions of documents available at www.dialight.com as at the date of sale shall be the versions incorporated therein. In the event of any discrepancy between this document or information provided at www.dialight.com, the latter shall prevail.

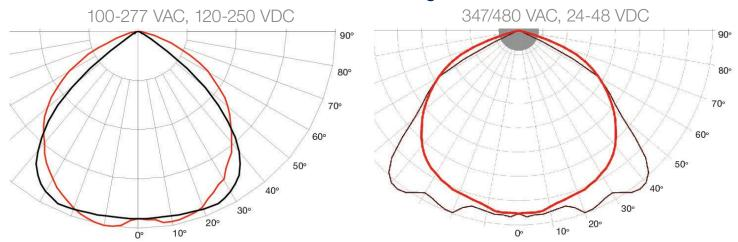
Beam Distributions

= 0° = 90°

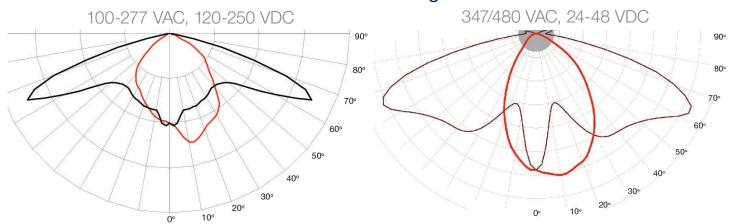




360° Beam Angle



Wide Beam Angle



DISCLAIMER. All product information provided is, to the best of Dialight's knowledge, accurate as of the date of publication. When ordering, refer to www.dialight.com for current versions of: (a) relevant product documentation (including the relevant product data sheets); (b) Dialight terms and conditions of sale; and, (c) the relevant product warranty. To the extent that any contract is deemed formed between Dialight and the purchaser of Dialight products and/or an end-user, versions of documents available at www.dialight.com as at the date of sale shall be the versions incorporated therein. In the event of any discrepancy between this document or information provided at www.dialight.com, the latter shall prevail.

Lumen Tables

	100-277 VAC, 120-250 VDC								
Output Family	Beam Distribution	Lens	Wattage	Lumens 5000 CCT	5000 CCT lm/W	Lumens 4000 CCT	4000 CCT lm/W	Lumens 2700 CCT	2700 CCT lm/W
		Tempered Glass		9000	136	8800	134	8200	124
	360°	Class I, Div 1 Glass]	8600	131	8400	128	7900	120
0.000		Polycarbonate	66	8300	127	8100	123	7600	115
9,000		Tempered Glass	00	8800	134	8600	131	8000	121
	180°	Class I, Div 1 Glass]	8400	128	8200	125	7700	117
		Polycarbonate	1	8100	124	7900	120	7400	112
		Tempered Glass		7300	140	7100	138	6700	129
	360°	Class I, Div 1 Glass	1	7000	135	6800	132	6400	123
		Polycarbonate	1	6700	131	6500	126	6100	117
		Tempered Glass	52	7100	138	6900	134	6500	125
7,300	180°	Class I, Div 1 Glass		6800	132	6600	128	6200	119
		Polycarbonate		6600	128	6400	124	6000	115
		Tempered Glass	64	7300	114	7100	112	6700	105
	Wide	Class I, Div 1 Glass		7000	110	6800	107	6400	100
		Polycarbonate		6700	106	6500	103	6100	95
		Tempered Glass	40	5700	143	5500	140	5200	130
	360°	Class I, Div 1 Glass		5400	137	5200	132	4900	123
F 700		Polycarbonate		5300	133	5100	130	4800	120
5,700		Tempered Glass		5500	140	5300	135	5000	125
	180°	Class I, Div 1 Glass	1	5300	134	5100	130	4800	120
		Polycarbonate	1	5100	130	4900	125	4600	115
		Tempered Glass		4200	140	4100	137	3800	127
	360°	Class I, Div 1 Glass	1	4000	134	3900	131	3600	120
4.000		Polycarbonate	1	3900	130	3800	127	3900	130
4,200		Tempered Glass	30	4100	137	4000	134	4100	137
	180°	Class I, Div 1 Glass	1	3900	132	3800	127	3900	130
		Polycarbonate	1	3800	127	3700	124	3400	113
		Tempered Glass		3100	129	3000	127	2800	117
	360°	Class I, Div 1 Glass]	2900	124	2900	121	2600	108
0.100		Polycarbonate	1	2800	120	2700	114	2500	104
3,100		Tempered Glass	24	3000	127	2900	123	2700	113
	180°	Class I, Div 1 Glass]	2900	121	2800	118	2600	108
		Polycarbonate	1	2800	118	2700	114	2500	104

All values typical unless otherwise stated (tolerance +/- 10%) For lighting layouts, please find IES files at www.dialight.com

DISCLAIMER. All product information provided is, to the best of Dialight's knowledge, accurate as of the date of publication. When ordering, refer to www.dialight.com for current versions of: (a) relevant product documentation (including the relevant product data sheets); (b) Dialight terms and conditions of sale; and, (c) the relevant product warranty. To the extent that any contract is deemed formed between Dialight and the purchaser of Dialight products and/or an end-user, versions of documents available at www.dialight.com as at the date of sale shall be the versions incorporated therein. In the event of any discrepancy between this document or information provided at www.dialight.com, the latter shall prevail.

Lumen Tables

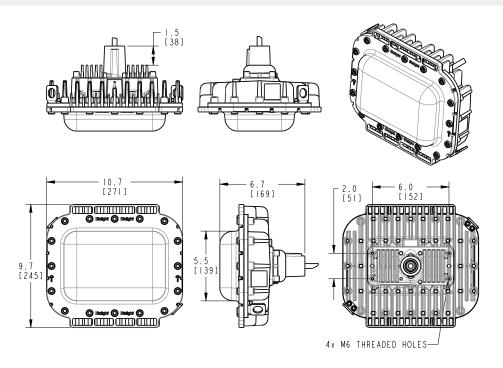
	347/480 VAC							
Output Family	Beam Distribution	Lens	Wattage	Lumens 5000 CCT	5000 CCT lm/W	Lumens 4000 CCT	4000 CCT lm/W	
		Tempered Glass		7200	107	7100	104	
	360°	Class I, Div 1 Glass	7 [6900	102	6800	100	
7.050		Polycarbonate	68	6900	102	6800	100	
7,250		Tempered Glass	7 68 [7200	107	7100	104	
	180°	Class I, Div 1 Glass	i 1	6900	102	6800	100	
		Polycarbonate	1 1	6900	102	6800	100	
		Tempered Glass		6000	103	5800	101	
	360°	Class I, Div 1 Glass	i i	5700	99	5600	97	
0.000		Polycarbonate	1 . 1	5700	99	5600	97	
6,000		Tempered Glass	58	6000	103	5800	101	
	180°	Class I, Div 1 Glass	1 1	5700	99	5600	97	
		Polycarbonate	1 1	5700	99	5600	97	
		Tempered Glass	47	5000	106	4900	104	
	360°	Class I, Div 1 Glass		4800	102	4700	100	
F 000		Polycarbonate		4800	102	4700	100	
5,000		Tempered Glass		5000	106	4900	104	
	180°	Class I, Div 1 Glass		4800	106	4700	100	
		Polycarbonate		4800	102	4700	100	
4,100	Wide	Polycarbonate	55	4100	75	4000	73	
		Tempered Glass		4000	105	3900	103	
	360°	Class I, Div 1 Glass	7 i	3800	101	3700	99	
4.000		Polycarbonate	38	3800	101	3700	99	
4,000		Tempered Glass	7 30 [4000	105	3900	103	
	180°	Class I, Div 1 Glass	7 i	3800	101	3700	99	
		Polycarbonate] i	3800	101	3700	99	
		Tempered Glass		2200	105	2200	105	
	360°	Class I, Div 1 Glass]	2200	105	2200	105	
0.000		Polycarbonate] ,, [2200	105	2200	105	
2,200		Tempered Glass	21	2200	105	2200	105	
	180°	Class I, Div 1 Glass] [2200	105	2200	105	
		Polycarbonate] i	2200	105	2200	105	

All values typical unless otherwise stated (tolerance +/- 10%) For lighting layouts, please find IES files at www.dialight.com

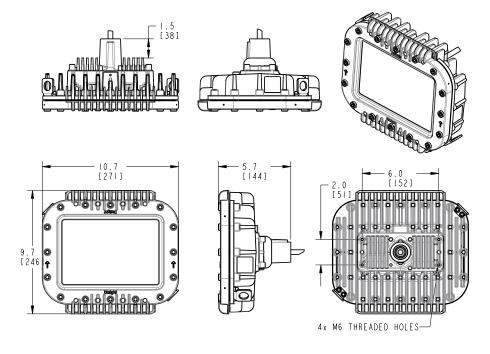
DISCLAIMER. All product information provided is, to the best of Dialight's knowledge, accurate as of the date of publication. When ordering, refer to www.dialight.com for current versions of: (a) relevant product documentation (including the relevant product data sheets); (b) Dialight terms and conditions of sale; and, (c) the relevant product warranty. To the extent that any contract is deemed formed between Dialight and the purchaser of Dialight products and/or an end-user, versions of documents available at www.dialight.com as at the date of sale shall be the versions incorporated therein. In the event of any discrepancy between this document or information provided at www.dialight.com, the latter shall prevail.

Dimensional Drawings

Polycarbonate Lens - Option 5



Tempered Glass Lens - Option 7



DISCLAIMER. All product information provided is, to the best of Dialight's knowledge, accurate as of the date of publication. When ordering, refer to www.dialight.com for current versions of: (a) relevant product documentation (including the relevant product data sheets); (b) Dialight terms and conditions of sale; and, (c) the relevant product warranty. To the extent that any contract is deemed formed between Dialight and the purchaser of Dialight products and/or an end-user, versions of documents available at www.dialight.com as at the date of sale shall be the versions incorporated therein. In the event of any discrepancy between this document or information provided at www.dialight.com, the latter shall prevail.

Accessories

Area Lights with Universal Mounting Adapter & Brackets Sold Separately



UMA Area Light ALx-xxxx-xxUx-xxN



Stanchion 45°



Wall 45° HZXW45



Wall 0° HZXW01



Conveyor HZXCV34



Ceiling HZXFM



Stanchion 90° HZXS90 / HZXT90



Certified to: UL 50E • CSA C22.2 No. 94.2-07 HZXSTAN100S

• 1.00" (1.315" Pole OD) Slip-fit stanchion mount **HZXSTAN125S**

• 1.25" (1.660" Pole OD) Slip-fit stanchion mount



- 1.50" (1.900" Pole OD) Slip-fit stanchion mount **HZXSTAN200S**
- 2,00" (2,375" Pole OD) Slip-fit stanchion mount
- HZXSTAN100T

• 1.00" (1.315" Pole OD) NPT threaded stanchion mount **HZXSTAN125T**

1.25" (1.660" Pole OD) NPT threaded stanchion mount

HZXSTAN150T

- 1.50" (1.900" Pole OD) NPT threaded stanchion mount
- HZXSTAN200T
- 2.00" (2.375" Pole OD) NPT threaded stanchion mount



HZXW3

· 316 stainless steel bracket

HZXW7

Aluminum bracket



HZXW4

316 stainless steel bracket with pipe clamp

HZXW8

HBXC1

Aluminum bracket with pipe clamp



Certified to: UL 50E • UL 1203 ISA 12.12.01 • CSA C22.2 No. 94.2-07

• 0.75" NPT Ceiling mount



Certified to: UL 50E • CSA C22.2 No. 94.2-07

HZXJB075

- 0.75" Ceiling / Wall / Pole mount junction box HZXJB100
- 1.00" Ceiling / Wall / Pole mount junction box HZXJB125
- 1.25" Ceiling / Wall / Pole mount junction box HZXJB150
- 1.50" Ceiling / Wall / Pole mount junction box



HZXSAFECBLS

Safety cable kit

DISCLAIMER. All product information provided is, to the best of Dialight's knowledge, accurate as of the date of publication. When ordering, refer to www.dialight.com for current versions of: (a) relevant product documentation (including the relevant product data sheets); (b) Dialight terms and conditions of sale; and, (c) the relevant product warranty. To the extent that any contract is deemed formed between Dialight and the purchaser of Dialight products and/or an end-user, versions of documents available at www.dialight.com as at the date of sale shall be the versions incorporated therein. In the event of any discrepancy between this document or information provided at www.dialight.com, the latter shall prevail.

Retro-fit Options

Retro-fit adapters can be factory installed. See product ordering information for details.

Eaton's Crouse-Hinds - Champ®
GE Lighting Solutions - Filtr-Gard™
Holophane Petrolux® II, III
Thomas & Betts Hazlux®
Appleton® Mercmaster III
Appleton® Mercmaster II
Killark® Certilite® & Certilite® V

*Petrolux adapter available as a standalonne accessory only







Eaton's Crouse-Hinds - Champ® - HZXTHCH							
Pendant	Ceiling	Wall	Stanchion	Quad Mount			
APM2	CM2	TWM2	JM5	QM25			
APM3	CM3	TWM3	PM5				
LIDMO							



GE Lighting Solutions – Filtr-Gard™ - HZXTHGE							
Pendant Ceiling Wall Stanchion Quad Mount							
3P	3F	3C	3W	5S			
4P	4F		4W	6S			
		-		5J, 6J			



Holophane® Petrolux II, III - HZXTHP3							
Pendant	Pendant Universal Stanchion Ceiling Wall						
PD	UN	SA	CD	WL			
GH		ST	CE	W			
Р		А	B, C, D				

Please reference spec sheet at www.dialight.com for all dimensional drawings of retro-fit options.

DISCLAIMER. All product information provided is, to the best of Dialight's knowledge, accurate as of the date of publication. When ordering, refer to www.dialight.com for current versions of: (a) relevant product documentation (including the relevant product data sheets); (b) Dialight terms and conditions of sale; and, (c) the relevant product warranty. To the extent that any contract is deemed formed between Dialight and the purchaser of Dialight products and/or an end-user, versions of documents available at www.dialight.com as at the date of sale shall be the versions incorporated therein. In the event of any discrepancy between this document or information provided at www.dialight.com, the latter shall prevail.

Retro-fit Options



Thomas & Betts Hazlux® - HZXTHTB								
Pendant	Pendant Pendant Cone Flexible Pendant Ceiling							
VP2	VA2	VF2	VC2	VB2				
VP3	VA3	VF3	VC3	VB3				
Wall	25° Angle Stanchion	25° AngleStanchion	Straight Stanchion	Straight Stanchion				
VB2-VIB	VS4	VS4-VIB	VL4	VL4-VIB				
VB3-VIB	VS5	VS5-VIB	VL5	VL5-VIB				



Appleton® Mercmaster III - HZXTHAP										
Pendant	Ceiling	Wall	Stanchion							
KPA- 75, 100	KPC-75	KPWB-75	KPS-125							
KPAF-75, 100	KPC-100	KPWB-100	KPS-150							
KPCH-75, 100			KPST-125							
			KPST-150							



Appleton® Mercmaster II - HZXTHM2											
Pendant Ceiling Wall Stanchion											
LPA-75	LPC-75	LPWB-75	LPS-125								
LPA-100	LPC-100	LPWB-100	LPS-150								



Killark® Certilite® & Certilite® V - HZXTHKL										
Pendant	Ceiling	Wall	Stanchion							
VMA2B & VMA-2	VMX2B & VMX-2	VMB2B & VMB-2	VMD4B							
VMA3B & VMA-3	VMX3B & VMX-3	VMB3B & VMB-3	VMD5B							
VMC2B & VMC-2	VMX6B, 7B, 8B, 9B		VMS5B							
VMC3B & VMC-3		_								
VMF2B, 3B										

Please reference spec sheet at www.dialight.com for all dimensional drawings of retro-fit options.

DISCLAIMER. All product information provided is, to the best of Dialight's knowledge, accurate as of the date of publication. When ordering, refer to www.dialight.com for current versions of: (a) relevant product documentation (including the relevant product data sheets); (b) Dialight terms and conditions of sale; and, (c) the relevant product warranty. To the extent that any contract is deemed formed between Dialight and the purchaser of Dialight products and/or an end-user, versions of documents available at www.dialight.com as at the date of sale shall be the versions incorporated therein. In the event of any discrepancy between this document or information provided at www.dialight.com, the latter shall prevail.

SafeSite® LED Linear - UL 844

Low Profile - Class I, Div. 2 / Class II - 10 year warranty



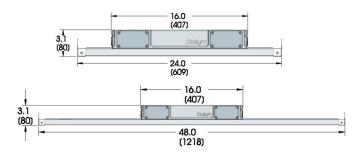
Certifications & Ratings

- UL 1598/A¹
- UL 844¹
- CSA C22.2 No. 1371
- CSA C22.2 No. 2501
- IP66 / 67
- Class I, Div. 2 Groups A, B, C & D
- Class I, Zone 2 Group IIC

¹ETL listed

²Internally tested

- Class II, Div. 1 Groups E, F & G
- Class II, Div. 2 Groups F & G
- Class III.
- NEMA 4X
- 2000 PSI hose-down rating²
- DLC Premium & Standard



Dimensions in inches [mm]

Temperature Ratings											
Ambient Temperature Range T4A Temperature Code	Ambient Temperature Range T5 Temperature Code										
-40°F to +149°F (-40°C to +65°C)	-40°F to +113°F (-40°C to +45°C)										

Mechanical Information:

Fixture weight: 4' - 11 lb (5.0 kg)

2' - 8 lb (3.6 kg)

Shipping weight: 4' - 12 lb (5.4 kg)

2' - 9 lb (4.1 kg)

Mounting: (4) 3/4" NPT openings

Optional swivel bracket - LPXW4
Optional low profile bracket - LPXW4LP

Variable Dimming:

Variable dimming control: 0-10 VDC

Dimming range: 10 VDC = 100% light output

0 VDC= 5% light output

Electrical Specifications:

Operating voltage: 100-277 VAC, 50/60Hz

120-250 VDC

Power consumption: See ordering information

Operating temp: $-40^{\circ}\text{F to } +149^{\circ}\text{F } (-40^{\circ}\text{C to } +65^{\circ}\text{C})$

EMC: FCC Title 47, Subpart B, Section 15,

Class A device. RF Immunity; 10V/m,

80MHz-1GHz

Surge protection: EN 61000-4-5

6 kV line-to-line 6 kV line-to-ground

Harmonics: IEC 61000-3-2 Class C

ATHD<20%

Power factor: > 0.9

Construction:

Finish: Superior dual coat finish

Sealed polyester topcoatChemical resistant epoxy primer

Lens: Polycarbonate

Photometric Information:

CRI: 80

CCT: 5000K (cool white)

4000K (neutral white)

IES files: Available at www.dialight.com

All values typical unless otherwise stated (tolerance +/- 10%)

WARNING - INSTALLATION & SECONDARY RETENTION. Use of any Dialight products without proper installation (including secondary retention / netting) and periodic inspections could cause severe injury or death. Dialight recommends that all installations should use secondary retention / netting (appropriate to the installation environment) where applicable. It is the exclusive responsibility of the contractor, installer and/or end-user to: (a) determine the suitability of the product for its intended application; and, (b) ensure that the product is safely installed (with secondary retention / netting where appropriate) and in compliance with all applicable laws and regulations. To the extent permissible under applicable laws, Dialight disclaims all liability for personal injury and/or other damage resulting from any dislodgment or other dislocation of its products.

Ordering Information

SafeSite® LED Linear - Low Profile - UL 844 - 10 year warranty



Classifications: CID2 A, B, C, D • CIID1 E, F, G • CIID2 F, G • CIII

Part Number				Fixture	Lumens	lm.	/W			Beam
(x = CCT placeholder)	Length	CRI	Wattage	5000K	4000K	5000K	4000K	Voltage	Lens	Distribution
					Class I,	Div. 2 Mo	odels			
LKD-4M(x)2-9DNN-NGN	4'	80	70	9,600	9,300	137	132	100-277 VAC / 120-250 VDC	Clear Polycarbonate	Medium
LKD-5M(x)2-9DNN-NGN	4'	80	70	8,800	8,500	125	121	100-277 VAC / 120-250 VDC	Diffused Polycarbonate	Medium
LKD-4W(x)2-9DNN-NGN	4'	80	70	9,600	9,300	137	132	100-277 VAC / 120-250 VDC	Clear Polycarbonate	Wide
LKD-4M(x)2-7DNN-NGN	4'	80	52	7,250	6,950	139	134	100-277 VAC / 120-250 VDC	Clear Polycarbonate	Medium
LKD-5M(x)2-7DNN-NGN	4'	80	52	6,550	6,250	126	120	100-277 VAC / 120-250 VDC	Diffused Polycarbonate	Medium
LKD-4W(x)2-7DNN-NGN	4'	80	52	7,250	6,950	139	134	100-277 VAC / 120-250 VDC	Clear Polycarbonate	Wide
LJD-4M(x)2-5DNN-NGN	2'	80	37	4,750	4,500	128	122	100-277 VAC / 120-250 VDC	Clear Polycarbonate	Medium
LJD-5M(x)2-5DNN-NGN	2'	80	37	4,450	4,200	120	114	100-277 VAC / 120-250 VDC	Diffused Polycarbonate	Medium
LJD-4W(x)2-5DNN-NGN	2'	80	37	4,750	4,500	128	122	100-277 VAC / 120-250 VDC	Clear Polycarbonate	Wide
					Class II,	Div. 1 M	odels			
LKF-4M(x)2-9DNN-NGN	4'	80	70	9,600	9,300	137	132	100-277 VAC / 120-250 VDC	Clear Polycarbonate	Medium
LKF-5M(x)2-9DNN-NGN	4'	80	70	8,800	8,500	125	121	100-277 VAC / 120-250 VDC	Diffused Polycarbonate	Medium
LKF-4W(x)2-9DNN-NGN	4'	80	70	9,600	9,300	137	132	100-277 VAC / 120-250 VDC	Clear Polycarbonate	Wide
LKF-4M(x)2-7DNN-NGN	4'	80	52	7,250	6,950	139	134	100-277 VAC / 120-250 VDC	Clear Polycarbonate	Medium
LKF-5M(x)2-7DNN-NGN	4'	80	52	6,550	6,250	126	120	100-277 VAC / 120-250 VDC	Diffused Polycarbonate	Medium
LKF-4W(x)2-7DNN-NGN	4'	80	52	7,250	6,950	139	134	100-277 VAC / 120-250 VDC	Clear Polycarbonate	Wide
LJF-4M(x)2-5DNN-NGN	2'	80	37	4,750	4,500	128	122	100-277 VAC / 120-250 VDC	Clear Polycarbonate	Medium
LJF-5M(x)2-5DNN-NGN	2'	80	37	4,450	4,200	120	114	100-277 VAC / 120-250 VDC	Diffused Polycarbonate	Medium
LJF-4W(x)2-5DNN-NGN	2'	80	37	4,750	4,500	128	122	100-277 VAC / 120-250 VDC	Clear Polycarbonate	Wide

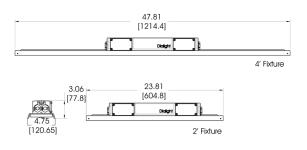
All values typical unless otherwise stated (tolerance +/- 10%) CCT placeholders - C=5000K (cool white), N= 4000K (neutral white) For additional ordering options, please consult factory.

DISCLAIMER. All product information provided is, to the best of Dialight's knowledge, accurate as of the date of publication. When ordering, refer to www.dialight.com for current versions of: (a) relevant product data sheets); (b) Dialight terms and conditions of sale; and, (c) the relevant product warranty. To the extent that any contract is deemed formed between Dialight and the purchaser of Dialight products and/or an end-user, versions of documents available at www.dialight.com as at the date of sale shall be the versions incorporated therein. In the event of any discrepancy between this document or information provided at www.dialight.com, the latter shall prevail.

SafeSite® LED Linear - Low Profile

Technical Specifications - 5 year warranty





Dimensions in inches [mm]

Temperatu	ıre Ratings
Ambient Temperature Range T4A Temperature Code	Ambient Temperature Range T5 Temperature Code
-40°F to +149°F (-40°C to +65°C)	-40°F to +113°F (-40°C to +45°C)

Certifications & Ratings

• UL 1598/A

• UL 844

• CSA C22.2 No. 137

• CSA C22.2 No. 250

• IP66 / 67

• Class I, Div. 2 Groups A, B, C & D

• Class II, Div. 1 Groups E, F & G

• Class II, Div. 2 Groups F & G

Class III

• NEMA 4X

Mechanical Information:

Fixture weight: 4' - 10 lb (4.5 kg)

2' - 7 lb (3.2 kg)

Shipping weight: 4' - 11 lb (5.0 kg)

2' - 8 lb (3.6 kg)

Mounting: (4) 3/4" NPT openings

Optional swivel bracket - LPXW4
Optional low profile bracket - LPXW4LP

Electrical Specifications:

Operating voltage: 100-277 VAC, 50/60Hz

Power consumption: See ordering information

Operating temp: $-40^{\circ}\text{F to } +149^{\circ}\text{F } (-40^{\circ}\text{C to } +65^{\circ}\text{C})$

Harmonics: IEC 61000-3-2

Noise Requirements/EMC: FCC Title 47, Subpart B, Section 15,

Class A device. RF Immunity; 10V/m,

80MHz-1GHz

Surge protection: EN 61000-4-5

4 kV line-to-line 4 kV line-to-ground

THD: < 20% **Power factor:** > 0.9

Construction:

Finish: Superior dual coat finish

- Sealed polyester topcoat

- Chemical resistant epoxy primer

Lens: Polycarbonate

Photometric Information:

CRI: 80

CCT: 5000K (cool white)

4000K (neutral white)

IES files: Available at www.dialight.com

All values typical unless otherwise stated (tolerance +/- 10%)

WARNING - INSTALLATION & SECONDARY RETENTION. Use of any Dialight products without proper installation (including secondary retention / netting) and periodic inspections could cause severe injury or death. Dialight recommends that all installations should use secondary retention / netting (appropriate to the installation environment) where applicable. It is the exclusive responsibility of the contractor, installer and/or end-user to: (a) determine the suitability of the product for its intended application; and, (b) ensure that the product is safely installed (with secondary retention / netting where appropriate) and in compliance with all applicable laws and regulations. To the extent permissible under applicable laws, Dialight disclaims all liability for personal injury and/or other damage resulting from any dislodgment or other dislocation of its products.

SafeSite® LED Linear - Low Profile

Ordering Information & Accessories - 5 year warranty

Classifications: CID2 A, B, C, D • CIID1 E, F, G • CIID2 F, G • CIII

Part Number	Length	CRI	CID1	CID2	CIID1	CIID2	CIII	Fixture Lumens	Watt	lm/W	Voltage	ССТ	Lens	Beam Distribution
	Class I, Div. 2 Models													
LPD3C4M2P	4'	80		•		•	•	7,900	60	132	100-277 VAC	5000K (cool white)	Clear	Medium
LPD3C4H2W	4'	80		•		•	•	7,100	60	118	100-277 VAC	5000K (cool white)	Diffused	Medium
LPD3N4M2P	4'	80		•		•	•	7,300	60	122	100-277 VAC	4000K (neutral white)	Clear	Medium
LPD3N4H2W	4'	80		•		•	•	6,700	60	112	100-277 VAC	4000K (neutral white)	Diffused	Medium
LPD3C4D2P	2'	80		•		•	•	3,850	29	133	100-277 VAC	5000K (cool white)	Clear	Medium
LPD3C4B2W	2'	80		•		•	•	3,500	29	121	100-277 VAC	5000K (cool white)	Diffused	Medium
LPD3N4D2P	2'	80		•		•	•	3,600	29	124	100-277 VAC	4000K (neutral white)	Clear	Medium
LPD3N4B2W	2'	80		•		•	•	3,300	29	114	100-277 VAC	4000K (neutral white)	Diffused	Medium
								Class II,	Div. I N	/lodels				
LPF3C4M2P	4'	80			•	•	•	7,900	60	132	100-277 VAC	5000K (cool white)	Clear	Medium
LPF3C4H2W	4'	80			•	•	•	7,100	60	118	100-277 VAC	5000K (cool white)	Diffused	Medium
LPF3N4M2P	4'	80			•	•	•	7,300	60	122	100-277 VAC	4000K (neutral white)	Clear	Medium
LPF3N4H2W	4'	80			•	•	•	6,700	60	112	100-277 VAC	4000K (neutral white)	Diffused	Medium
LPF3C4D2P	2'	80			•	•	•	3,850	29	133	100-277 VAC	5000K (cool white)	Clear	Medium
LPF3C4B2W	2'	80			•	•	•	3,500	29	121	100-277 VAC	5000K (cool white)	Diffused	Medium
LPF3N4D2P	2'	80			•	•	•	3,600	29	124	100-277 VAC	4000K (neutral white)	Clear	Medium
LPF3N4B2W	2'	80			•	•	•	3,300	29	114	100-277 VAC	4000K (neutral white)	Diffused	Medium

All values typical unless otherwise stated, Lumen values are typical (tolerance +/- 10%).

Part numbers listed in the table above are cool white. For neutral white model, replace the 5th character with N. Ex. LPD3Q4M2P becomes LPD3N4M2P



LPXW4

- 316 Stainless steel mounting bracket
- Can be angled at 0°, 30°, 45°, 60° & 90°



LPXW4LP

- 316 Stainless steel low profile mounting bracket
- Can be angled at 0° and 15°



LTXSAFEKIT

 Stainless steel safety cable kit for secondary retention



LTXENDCAPKIT

• 304 Stainless steel chain mount and secondary retention bracket

DISCLAIMER. All product information provided is, to the best of Dialight's knowledge, accurate as of the date of publication. When ordering, refer to www.dialight.com for current versions of: (a) relevant product documentation (including the relevant product data sheets); (b) Dialight terms and conditions of sale; and, (c) the relevant product warranty. To the extent that any contract is deemed formed between Dialight and the purchaser of Dialight products and/or an end-user, versions of documents available at www.dialight.com as at the date of sale shall be the versions incorporated therein. In the event of any discrepancy between this document or information provided at www.dialight.com, the latter shall prevail.

SafeSite® LED Linear - UL 844

Top Conduit - Class I, Div. 2 / Class II - 10 year warranty



Certifications & Ratings

- UL 1598/A¹
- UL 844¹
- CSA C22.2 No. 137¹
- CSA C22.2 No. 2501
- IP66
- Class I, Div. 2 Groups A, B, C & D
- · Class I, Zone 2 Group IIC

¹FTL listed

²Internally tested

- · Class II, Div. 1 Groups E, F & G
- · Class II, Div. 2 Groups F & G
- Class III
- NEMA 4X
- 2000 PSI hose-down rating²
- DLC Premium & Standard

Mechanical Information:

Fixture weight: 4' - 11 lb (5.0 kg)

2' - 8 lb (3.6 kg)

Shipping weight: 4' - 12 lb (5.4 kg)

2' - 9 lb (4.1 kg)

(3) 3/4" NPT openings Mounting:

> Optional swivel bracket - LTXW4 Optional low profile bracket - LTXW4LP

Variable Dimming:

Variable dimming control: 0-10 VDC

Dimming range: 10 VDC = 100% light output 0 VDC= 5% light output

Electrical Specifications:

Operating voltage: 100-277 VAC, 50/60Hz

120-250 VDC

Power consumption: See ordering information

Operating temp: -40°F to +149°F (-40°C to +65°C)

EMC: FCC Title 47, Subpart B, Section 15,

Class A device. RF Immunity; 10V/m,

80MHz-1GHz

Surge protection: EN 61000-4-5

> 6 kV line-to-line 6 kV line-to-ground

IEC 61000-3-2 Class C Harmonics:

ATHD<20%

Power factor: > 0.9

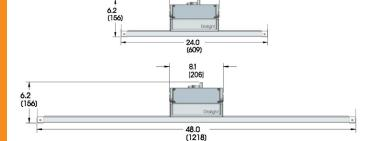
Construction:

Finish: Superior dual coat finish

- Sealed polyester topcoat

Chemical resistant epoxy primer

Lens: Polycarbonate



8.1 (206)

Dimensions in inches [mm]

Temperature Ratings										
Ambient Temperature Range T4A Temperature Code	Ambient Temperature Range T5 Temperature Code									
-40°F to +149°F (-40°C to +65°C)	-40°F to +113°F (-40°C to +45°C)									

Photometric Information:

CRI:

CCT: 5000K (cool white)

4000K (neutral white)

IES files: Available at www.dialight.com

All values typical unless otherwise stated (tolerance +/- 10%)

WARNING - INSTALLATION & SECONDARY RETENTION. Use of any Dialight products without proper installation (including secondary retention / netting) and periodic inspections could cause severe injury or death. Dialight recommends that all installations should use secondary retention / netting (appropriate to the installation environment) where applicable. It is the exclusive responsibility of the contractor, installer and/or end-user to: (a) determine the suitability of the product for its intended application; and, (b) ensure that the product is safely installed (with secondary retention / netting where appropriate) and in compliance with all applicable laws and regulations. To the extent permissible under applicable laws, Dialight disclaims all liability for personal injury and/or other damage resulting from any dislodgment or other dislocation of its products.

Ordering Information

SafeSite® LED Linear - Top Conduit - UL 844 - 10 year warranty



Classifications: CID2 A, B, C, D • CIID1 E, F, G • CIID2 F, G • CIII

Part Number	Length	CRI	Wattage	Fixture	Lumens	lm	/W	Voltage	Lens	Beam			
(x = CCT placeholder)	Lengui	OI II	vvallage	5000K	4000K	5000K	4000K	Voltage	Lens	Distribution			
	Class I, Div. 2 Models												
LHD-4M(x)2-9DNN-NGN	4'	80	70	9,600	9,300	137	132	100-277 VAC / 120-250 VDC	Clear Polycarbonate	Medium			
LHD-5M(x)2-9DNN-NGN	4'	80	70	8,800	8,500	125	121	100-277 VAC / 120-250 VDC	Diffused Polycarbonate	Medium			
LHD-4W(x)2-9DNN-NGN	4'	80	70	9,600	9,300	137	132	100-277 VAC / 120-250 VDC	Clear Polycarbonate	Wide			
LHD-4M(x)2-7DNN-NGN	4'	80	52	7,250	6,950	139	134	100-277 VAC / 120-250 VDC	Clear Polycarbonate	Medium			
LHD-5M(x)2-7DNN-NGN	4'	80	52	6,550	6,250	126	120	100-277 VAC / 120-250 VDC	Diffused Polycarbonate	Medium			
LHD-4W(x)2-7DNN-NGN	4'	80	52	7,250	6,950	139	134	100-277 VAC / 120-250 VDC	Clear Polycarbonate	Wide			
LGD-4M(x)2-5DNN-NGN	2'	80	37	4,750	4,500	128	122	100-277 VAC / 120-250 VDC	Clear Polycarbonate	Medium			
LGD-5M(x)2-5DNN-NGN	2'	80	37	4,450	4,200	120	114	100-277 VAC / 120-250 VDC	Diffused Polycarbonate	Medium			
LGD-4W(x)2-5DNN-NGN	2'	80	37	4,750	4,500	128	122	100-277 VAC / 120-250 VDC	Clear Polycarbonate	Wide			
					Class II,	Div. 1 Mo	odels						
LHF-4M(x)2-9DNN-NGN	4'	80	70	9,600	9,300	137	132	100-277 VAC / 120-250 VDC	Clear Polycarbonate	Medium			
LHF-5M(x)2-9DNN-NGN	4'	80	70	8,800	8,500	125	121	100-277 VAC / 120-250 VDC	Diffused Polycarbonate	Medium			
LHF-4W(x)2-9DNN-NGN	4'	80	70	9,600	9,300	137	132	100-277 VAC / 120-250 VDC	Clear Polycarbonate	Wide			
LHF-4M(x)2-7DNN-NGN	4'	80	52	7,250	6,950	139	134	100-277 VAC / 120-250 VDC	Clear Polycarbonate	Medium			
LHF-5M(x)2-7DNN-NGN	4'	80	52	6,550	6,250	126	120	100-277 VAC / 120-250 VDC	Diffused Polycarbonate	Medium			
LHF-4W(x)2-7DNN-NGN	4'	80	52	7,250	6,950	139	134	100-277 VAC / 120-250 VDC	Clear Polycarbonate	Wide			
LGF-4M(x)2-5DNN-NGN	2'	80	37	4,750	4,500	128	122	100-277 VAC / 120-250 VDC	Clear Polycarbonate	Medium			
LGF-5M(x)2-5DNN-NGN	2'	80	37	4,450	4,200	120	114	100-277 VAC / 120-250 VDC	Diffused Polycarbonate	Medium			
LGF-4W(x)2-5DNN-NGN	2'	80	37	4,750	4,500	128	122	100-277 VAC / 120-250 VDC	Clear Polycarbonate	Wide			

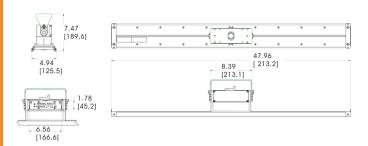
All values typical unless otherwise stated (tolerance +/- 10%) CCT placeholders - C=5000K (cool white), N= 4000K (neutral white) For additional ordering options, please consult factory.

DISCLAIMER. All product information provided is, to the best of Dialight's knowledge, accurate as of the date of publication. When ordering, refer to www.dialight.com for current versions of: (a) relevant product data sheets); (b) Dialight terms and conditions of sale; and, (c) the relevant product warranty. To the extent that any contract is deemed formed between Dialight and the purchaser of Dialight products and/or an end-user, versions of documents available at www.dialight.com as at the date of sale shall be the versions incorporated therein. In the event of any discrepancy between this document or information provided at www.dialight.com, the latter shall prevail.

SafeSite® LED Linear - Top Conduit

Technical Specifications - 5 year warranty





Dimensions in inches [mm]

Temperature Ratings									
Ambient Temperature Range T4A Temperature Code	Ambient Temperature Range T5 Temperature Code								
-40°F to +149°F (-40°C to +65°C)	-40°F to +113°F (-40°C to +45°C)								

Certifications & Ratings

UL 1598/A

• UL 844

• CSA C22.2 No. 137

CSA C22.2 No. 250

IP66

- Class I, Div. 2 Groups A, B, C & D
- Class II, Div. 1 Groups E, F & G
- Class II, Div. 2 Groups F & G
- Class III

NEMA 4X

Mechanical Information:

Fixture weight: 4' - 10 lb (4.5 kg)

2' - 7 lb (3.2 kg)

Shipping weight: 4' - 11 lb (5.0 kg)

2' - 8 lb (3.6 kg)

Mounting: (3) 3/4" NPT openings

Optional swivel bracket - LTXW4
Optional low profile bracket - LTXW4LP

Electrical Specifications:

Operating voltage: 100-277 VAC, 50/60Hz

Power consumption: See ordering information

Operating temp: -40°F to +149°F (-40°C to +65°C)

Harmonics: IEC 61000-3-2

Noise Requirements/EMC: FCC Title 47, Subpart B, Section 15,

Class A device. RF Immunity; 10V/m,

80MHz-1GHz

Surge protection: EN 61000-4-5

4 kV line-to-line 4 kV line-to-ground

THD: < 20% **Power factor:** > 0.9

Construction:

Finish: Superior dual coat finish

Sealed polyester topcoatChemical resistant epoxy primer

Lens: Polycarbonate

Photometric Information:

CRI: 80

CCT: 5000K (cool white)

4000K (neutral white)

IES files: Available at www.dialight.com

All values typical unless otherwise stated (tolerance +/- 10%)

WARNING - INSTALLATION & SECONDARY RETENTION. Use of any Dialight products without proper installation (including secondary retention / netting) and periodic inspections could cause severe injury or death. Dialight recommends that all installations should use secondary retention / netting (appropriate to the installation environment) where applicable. It is the exclusive responsibility of the contractor, installer and/or end-user to: (a) determine the suitability of the product for its intended application; and, (b) ensure that the product is safely installed (with secondary retention / netting where appropriate) and in compliance with all applicable laws and regulations. To the extent permissible under applicable laws, Dialight disclaims all liability for personal injury and/or other damage resulting from any dislodgment or other dislocation of its products.

SafeSite® LED Linear - Top Conduit

Ordering Information & Accessories - 5 year warranty

Classifications: CID2 A, B, C, D • CIID1 E, F, G • CIID2 F, G • CIII

Part Number	Length	CRI	CID1	CID2	CIID1	CIID2	CIII	Fixture Lumens	Watt	lm/W	Voltage	ССТ	Lens	Beam Distribution
	Class I, Div. 2 Models													
LTD3C4M2P	4'	80		•		•	•	7,900	60	132	100-277 VAC	5000K (cool white)	Clear	Medium
LTD3C4H2W	4'	80		•		•	•	7,100	60	118	100-277 VAC	5000K (cool white)	Diffused	Medium
LTD3N4M2P	4'	80		•		•	•	7,300	60	122	100-277 VAC	4000K (neutral white)	Clear	Medium
LTD3N4H2W	4'	80		•		•	•	6,700	60	112	100-277 VAC	4000K (neutral white)	Diffused	Medium
LTD3C4D2P	2'	80		•		•	•	3,850	29	133	100-277 VAC	5000K (cool white)	Clear	Medium
LTD3C4B2W	2'	80		•		•	•	3,500	29	121	100-277 VAC	5000K (cool white)	Diffused	Medium
LTD3N4D2P	2'	80		•		•	•	3,600	29	124	100-277 VAC	4000K (neutral white)	Clear	Medium
LTD3N4B2W	2'	80		•		•	•	3,300	29	114	100-277 VAC	4000K (neutral white)	Diffused	Medium
								Class II,	Div. I N	/lodels				
LTF3C4M2P	4'	80			•	•	•	7,900	60	132	100-277 VAC	5000K (cool white)	Clear	Medium
LTF3C4H2W	4'	80			•	•	•	7,100	60	118	100-277 VAC	5000K (cool white)	Diffused	Medium
LTF3N4M2P	4'	80			•	•	•	7,300	60	122	100-277 VAC	4000K (neutral white)	Clear	Medium
LTF3N4H2W	4'	80			•	•	•	6,700	60	112	100-277 VAC	4000K (neutral white)	Diffused	Medium
LTF3C4D2P	2'	80			•	•	•	3,850	29	133	100-277 VAC	5000K (cool white)	Clear	Medium
LTF3C4B2W	2'	80			•	•	•	3,500	29	121	100-277 VAC	5000K (cool white)	Diffused	Medium
LTF3N4D2P	2'	80			•	•	•	3,600	29	124	100-277 VAC	4000K (neutral white)	Clear	Medium
LTF3N4B2W	2'	80			•	•	•	3,300	29	114	100-277 VAC	4000K (neutral white)	Diffused	Medium

All values typical unless otherwise stated, Lumen values are typical (tolerance +/- 10%).

Part numbers listed in the table above are cool white. For neutral white model, replace the 5th character with N. Ex. LTD3Q4D2P becomes LTD3N4D2P



LTXW4

- Mounting bracket
- Can be angled at 0°, 30°, 45°, 60° & 90°



LTXW4LP

- Mounting bracket
- Can be angled at 0° and 15°



LTXSAFEKIT

 Stainless steel safety cable kit for secondary retention



LTXENDCAPKIT

 304 Stainless steel chain mount and secondary retention bracket



LTXLSXW4

 Retrofit bracket adapter used to connect LTM model fixtures to an existing LSXW4 bracket

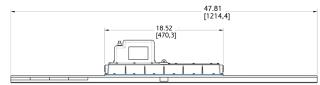
DISCLAIMER. All product information provided is, to the best of Dialight's knowledge, accurate as of the date of publication. When ordering, refer to www.dialight.com for current versions of: (a) relevant product documentation (including the relevant product data sheets); (b) Dialight terms and conditions of sale; and, (c) the relevant product warranty. To the extent that any contract is deemed formed between Dialight and the purchaser of Dialight products and/or an end-user, versions of documents available at www.dialight.com as at the date of sale shall be the versions incorporated therein. In the event of any discrepancy between this document or information provided at www.dialight.com, the latter shall prevail.

SafeSite® LED Linear - Battery Backup

Technical Specifications - 5 year warranty







Dimensions in inches [mm]

Temperature Ratings										
Ambient Temperature Range T4A Temperature Code	Ambient Temperature Range T5 Temperature Code									
-4°F to +149°F (-20°C to +65°C)	-4°F to +113°F (-20°C to +45°C)									

Certifications & Ratings

UL 1598/A

UL 844

• UL 924

• CSA C22.2 No. 137

• CSA C22.2 No. 250

IP66

• Class I, Div. 2 Groups A, B, C & D

• Class II, Div. 1 Groups E, F & G

• Class II, Div. 2 Groups F & G

Class III

• NEMA 4X

Mechanical Information:

Fixture weight: 18 lb (8.2 kg)
Shipping weight: 21 lb (9.5 kg)

Mounting: (1) Threaded 3/4" NPT side

(2) Threaded 3/4" NPT ends

Electrical Specifications:

Operating voltage: 120-277 VAC, 50/60Hz

Power consumption: 85W

Operating temp: -4°F to +149°F (-20°C to +65°C)

Battery: 3.6V 10Ah NiMH

Expected battery life*: 3 years

Battery duration*: > 3 hours

Harmonics: IEC 61000-3-2

Noise Requirements/EMC: FCC Title 47, Subpart B, Section 15,

Class A device. RF Immunity; 10V/m,

80MHz-1GHz

Surge protection: EN 61000-4-5

1 kV line-to-line 2 kV line-to-ground

THD: < 20% **Power factor:** > 0.9

Construction:

Finish: Superior dual coat finish

Sealed polyester topcoatChemical resistant epoxy primer

Lens: Polycarbonate

Photometric Information:

Light output in

emergency mode: 450 lumens

CRI: 75

CCT: 5000K (cool white)

IES files: available at www.dialight.com

All values typical unless otherwise stated (tolerance +/- 10%)

* @ 25°C ambient

WARNING - INSTALLATION & SECONDARY RETENTION. Use of any Dialight products without proper installation (including secondary retention / netting) and periodic inspections could cause severe injury or death. Dialight recommends that all installations should use secondary retention / netting (appropriate to the installation environment) where applicable. It is the exclusive responsibility of the contractor, installer and/or end-user to: (a) determine the suitability of the product for its intended application; and, (b) ensure that the product is safely installed (with secondary retention / netting where appropriate) and in compliance with all applicable laws and regulations. To the extent permissible under applicable laws, Dialight disclaims all liability for personal injury and/or other damage resulting from any dislodgment or other dislocation of its products.

SafeSite® LED Linear - Battery Backup

Ordering Information & Accessories - 5 year warranty

Classifications: CID2 A, B, C, D • CIID1 E, F, G • CIID2 F, G • CIIID1 • CIIID2

This fixture is offered in sustained and maintained configurations.

Sustained has a single AC input and battery backup mode is entered upon any loss of power. Fixture cannot be turned off without entering battery backup mode.

Maintained has two AC inputs. The fixture can be turned on and off via AC-1 and Fixture only enters battery backup mode when AC-2 is lost or low.

Part Number	Length	CRI	Туре	CID2	CIID1	CIID2	CIII	Voltage	Lens	ССТ	Fixture Lumens	Watt	lm/W	Beam Distribution
							Class	s I, Div. 2 Mode	ls					
LSD3C4MEP	4'	75	Sustained	•				120-277 VAC	Clear	5000K (cool white)	7,000	85	82	Medium
LSD3C4MNP	4'	75	Maintained	•				120-277 VAC	Clear	5000K (cool white)	7,000	85	82	Medium
	Class II Models													
LSF3C4MEP	4'	75	Sustained		•	•	•	120-277 VAC	Clear	5000K (cool white)	7,000	85	82	Medium
LSF3C4MNP	4'	75	Maintained		•	•	•	120-277 VAC	Clear	5000K (cool white)	7,000	85	82	Medium

All values typical unless otherwise stated, Lumen values are typical (tolerance +/- 10%).

Part numbers listed in the above table are cool white. For neutral white models replace the 5th character with N. Ex, LSF3C4MEP becomes LSF3N4MEP



LSXW4

- · Mounting bracket
- Can be angled at 0°, 30°, 45°, 60° & 90°



LSXENDCAPKIT

Chain mount brackets



HZXSAFEKIT

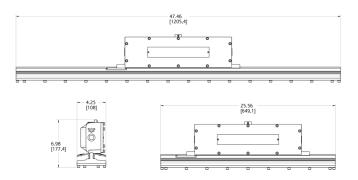
Safety cable kit

DISCLAIMER. All product information provided is, to the best of Dialight's knowledge, accurate as of the date of publication. When ordering, refer to www.dialight.com for current versions of: (a) relevant product data sheets); (b) Dialight terms and conditions of sale; and, (c) the relevant product warranty. To the extent that any contract is deemed formed between Dialight and the purchaser of Dialight products and/or an end-user, versions of documents available at www.dialight.com as at the date of sale shall be the versions incorporated therein. In the event of any discrepancy between this document or information provided at www.dialight.com, the latter shall prevail.

SafeSite® LED Linear - Class I, Div. 1

Technical Specifications - 5 year warranty





Dimensions in inches [mm]

Temperature Ratings											
Ambient Temperature Range T4A Temperature Code	Ambient Temperature Range T5 Temperature Code										
-40°F to +149°F (-40°C to +65°C)	-40°F to +113°F (-40°C to +45°C)										

Certifications & Ratings

UL1598UL844

• CSA C22.2 No. 137

• Class I, Div. 1 Groups C & D

IP66

NEMA 4X

Mechanical Information:

Fixture weight: 4' - 26 lb (11.8 kg)

2' - 17.5 lb (7.9 kg)

Shipping weight: 4' - 28 lb (12.7 kg)

2' - 19.5 lb (8.8 kg)

Mounting: (1) Threaded 3/4" NPT side

(2) Threaded 3/4" NPT ends

Electrical Specifications:

Operating voltage: 100-277 VAC, 50/60Hz or

347/480 VAC, 50/60Hz

Power consumption: See ordering information

Operating temp: $-40^{\circ}\text{F to } +149^{\circ}\text{F } (-40^{\circ}\text{C to } +65^{\circ}\text{C})$

Harmonics: IEC 61000-3-2

Noise Requirements/EMC: FCC Title 47, Subpart B, Section 15,

Class A device. RF Immunity; 10V/m,

80MHz-1GHz

Surge protection: EN 61000-4-5

4 kV line-to-line

4 kV line-to-ground

THD: < 20% **Power factor:** > 0.9

Construction:

Finish: Superior dual coat finish

- Sealed polyester topcoat

- Chemical resistant epoxy primer

Lens: Tempered Glass

Photometric Information:

CRI: 75

CCT: 5000K (cool white)

400K (neutral white)

IES files: Available upon request

All values typical unless otherwise stated (tolerance +/- 10%)

WARNING - INSTALLATION & SECONDARY RETENTION. Use of any Dialight products without proper installation (including secondary retention / netting) and periodic inspections could cause severe injury or death. Dialight recommends that all installations should use secondary retention / netting (appropriate to the installation environment) where applicable. It is the exclusive responsibility of the contractor, installer and/or end-user to: (a) determine the suitability of the product for its intended application; and, (b) ensure that the product is safely installed (with secondary retention / netting where appropriate) and in compliance with all applicable laws and regulations. To the extent permissible under applicable laws, Dialight disclaims all liability for personal injury and/or other damage resulting from any dislodgment or other dislocation of its products.

SafeSite® LED Linear - Class I, Div. 1

Ordering Information & Accessories - 5 year warranty

Classifications: CID1 C, D

Platform Part Number	Legacy Part Number	Length	CRI	Voltage	Lens	ССТ	Fixture Lumens	Watt	lm/W	Beam Distribution			
	CID1 - 100-277 VAC Models												
LRC7MB27NNNGN	LSC3C4M3GEX	4'	75	100-277 VAC	Tempered glass	5000K (cool white)	7,250	68	106	Medium			
LSC7MB23NNNGN	LSC3C4D3GEX	2'	75	100-277 VAC	Tempered glass	5000K (cool white)	3,600	34	106	Medium			
	CID1 - 347/480 VAC Models												
LRC7MB57NNNGN	LSC3C5M3GEX	4'	75	347/480 VAC	Tempered glass	5000K (cool white)	7,250	100	72	Medium			
LSC7MB53NNNNGN	LSC3C5D3GEX	2'	75	347/480 VAC	Tempered glass	5000K (cool white)	3,600	50	72	Medium			

All values typical unless otherwise stated, Lumen values are typical (tolerance +/- 10%).

Part numbers listed in the table above are cool white. For neutral white, model replace the 5th character with N. Ex. LSC3Q4D3GEX becomes LSC3N4D3GEX



LSXW5

- Aluminum mounting bracket
- Can be angled at 0°, 30°, 45°, 60° & 90



HZXSAFEKIT

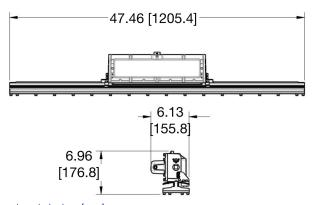
· Stainless steel safety cable kit

DISCLAIMER. All product information provided is, to the best of Dialight's knowledge, accurate as of the date of publication. When ordering, refer to www.dialight.com for current versions of: (a) relevant product documentation (including the relevant product data sheets); (b) Dialight terms and conditions of sale; and, (c) the relevant product warranty. To the extent that any contract is deemed formed between Dialight and the purchaser of Dialight products and/or an end-user, versions of documents available at www.dialight.com as at the date of sale shall be the versions incorporated therein. In the event of any discrepancy between this document or information provided at www.dialight.com, the latter shall prevail.

SafeSite® LED Linear - Battery Backup - Class I, Div. 1

Technical Specifications - 5 year warranty





Dimensions in inches [mm]

Temperature Ratings

Ambient Temperature Range T4A Temperature Code

-4°F to +149°F (-20°C to +65°C)

Certifications & Ratings

• UL 1598/A

• UL 844

Class I, Div. 1 Groups C & DClass I, Div. 2 Groups A, B, C & D

CSA C22.2 No. 137

• CSA C22.2 No. 250

IP66NEMA 4X

Mechanical Information:

Fixture weight: 32 lb (14.5 kg) **Shipping weight:** 35 lb (15.9 kg)

Mounting: (1) Threaded 3/4" NPT side (2) Threaded 3/4" NPT ends

Electrical Specifications:

Operating voltage: 120-277 VAC, 50/60Hz

Power consumption: 85W

Operating temp: -4°F to +149°F (-20°C to +65°C)

Battery: 3.6V 10Ah NiMH

Expected battery life*: 3 years

Lumen output

in battery mode: 500lm

Battery duration*: > 3 hours **Harmonics:** IEC 61000-3-2

Noise Requirements/EMC: FCC Title 47, Subpart B, Section 15,

Class A device. RF Immunity; 10V/m,

80MHz-1GHz

Surge protection: EN 61000-4-5

1 kV line-to-line 2 kV line-to-ground

THD: < 20% **Power factor:** > 0.9

Construction:

Finish: Superior dual coat finish

Sealed polyester topcoatChemical resistant epoxy primer

Lens: Tempered glass

Photometric Information:

CRI: 75

CCT: 5000K (cool white)

IES files: available at www.dialight.com

All values typical unless otherwise stated (tolerance +/- 10%)

* @ 25°C ambient

WARNING - INSTALLATION & SECONDARY RETENTION. Use of any Dialight products without proper installation (including secondary retention / netting) and periodic inspections could cause severe injury or death. Dialight recommends that all installations should use secondary retention / netting (appropriate to the installation environment) where applicable. It is the exclusive responsibility of the contractor, installed rand/or end-user to: (a) determine the suitability of the product for its intended application; and, (b) ensure that the product is safely installed (with secondary retention / netting where appropriate) and in compliance with all applicable laws and regulations. To the extent permissible under applicable laws, Dialight disclaims all liability for personal injury and/or other damage resulting from any dislodgment or other dislocation of its products.

SafeSite® LED Linear - Battery Backup - Class I, Div. 1

Ordering Information & Accessories - 5 year warranty

Classifications: CID1 Groups C, D

Platform Part Number	Legacy Part Number Length		CRI Type		Voltage	Lens	ССТ	Fixture Lumens	Watt	lm/W	Beam Distribution			
	Class I, Div. 1 Model													
LRC7MB27NNNNGE	LSC3C4MEGEX	4'	75	Sustained	120-277 VAC	Tempered Glass	5000K - CW	7,250	85	85	Medium			

All values typical unless otherwise stated (tolerance +/- 10%).

Part numbers listed in the table above are cool white. For neutral white models, replace the 5th character with an N.



LSXW5

- Aluminum mounting bracket
- Can be angled at 0°, 30°, 45°,



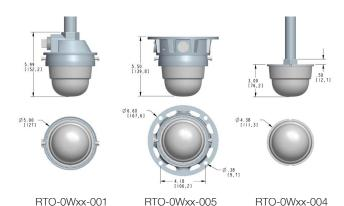
HZXSAFEKIT

• Stainless steel safety cable kit

SafeSite® LED RTO Area Light - UL844

Standard Models





Dimensions in inches [mm]

Temperature Ratings

Ambient Temperature Range T3C Temperature Code

-40°F to +133°F (-40°C to +55°C)

Certifications & Ratings

• Class I, Div 2 Groups A,B,C,D

• Class II, Div 1 Groups E,F,G

• Class II, Div 2 Groups E,F,G

roups E.F.G • IP66

UL 844

Mechanical Information:

Fixture weight: RTO0Wxx001: 2.5 lbs (1.13 kg)

RTO0Wxx005: 3.2 lbs (1.45 kg) RTO0Wxx004: 0.8 lbs (0.36 Kg)

• UL 1598

• UL 50/E

Shipping weight:RTO0Wxx001: 3.0 lbs (1.36 kg)
RTO0Wxx005: 4.5 lbs (2.04 kg)

RTO0Wxx004: 1.4 lbs (0.64 Kg)

Mounting:

Pendant Mount: 1" & 3/4" NPT reducer bi-directional

Ceiling Mount: 3/4" NPT 5-way surfac
Pendant Mount: 3/4" NPT threaded conduit

Electrical Specifications:

Operating Voltage: 100-277 VAC, 50/60 Hz

12-48 VDC

Total system power

consumption: See table

Operating Temp: -40°F to +133°F (-40°C to +55°C)

Harmonics: IEC 61000-3-2

Noise requirement /EMC: FCC Title 47, Subpart B, Section 15,

class A device. RF Immunity; 10V/m. 80MHz-1GHz

Transient protection: 1 kV line to line

2 kV line to ground

THD: <20%

Power Factor: > 0.9

Construction:

Housing: Copper free aluminum

Finish: Superior dual coat finish

Sealed polyester topcoatChemical-resistant epoxy primer

Lens: UV stabilized abrasion resistant

polycarbonate

Photometric Information:

CRI: 75

CCT: 6000K (cool white)

All values typical unless otherwise stated (tolerance +/- 10%)

WARNING - INSTALLATION & SECONDARY RETENTION. Use of any Dialight products without proper installation (including secondary retention / netting) and periodic inspections could cause severe injury or death. Dialight recommends that all installations should use secondary retention / netting (appropriate to the installation environment) where applicable. It is the exclusive responsibility of the contractor, installer and/or end-user to: (a) determine the suitability of the product for its intended application; and, (b) ensure that the product is safely installed (with secondary retention / netting where appropriate) and in compliance with all applicable laws and regulations. To the extent permissible under applicable laws, Dialight disclaims all liability for personal injury and/or other damage resulting from any dislodgment or other dislocation of its products.

Ordering Information & Mounting Accessories

Classifications: CID2 A,B,C,D • CIID1 E,F,G • CIID2 E,F,D

Part Number	Туре	CID2	CIID1	CIID2	Voltage	Lens	CCT	Fixture Lumens	Watt	LPW	Beam Distribution
				Stand	ard Models - 10	00-277 VAC					
RTODW17005	Ceiling mount with junction box		•	•	100-277 VAC	Polycarbonate	6000K (cool white)	800	8	100	Circular
RTODW17004	Pendant mount		•	•	100-277 VAC	Polycarbonate	6000K (cool white)	800	8	100	Circular
RTODW17001	Pendant mount with junction box		•	•	100-277 VAC	Polycarbonate	6000K (cool white)	800	8	100	Circular
RTO2W17005	Ceiling mount with junction box	•			100-277 VAC	Polycarbonate	6000K (cool white)	800	8	100	Circular
RTO2W17004	Pendant mount	•			100-277 VAC	Polycarbonate	6000K (cool white)	800	8	100	Circular
RTO2W17001	Pendant mount with junction box	•			100-277 VAC	Polycarbonate	6000K (cool white)	800	8	100	Circular
RTODW07005	Ceiling mount with junction box		•	•	100-277 VAC	Polycarbonate	6000K (cool white)	470	8	59	Circular
RTODW07004	Pendant mount		•	•	100-277 VAC	Polycarbonate	6000K (cool white)	470	8	59	Circular
RTODW07001	Pendant mount with junction box		•	•	100-277 VAC	Polycarbonate	6000K (cool white)	470	8	59	Circular
RTO2W07005	Ceiling mount with junction box	•			100-277 VAC	Polycarbonate	6000K (cool white)	470	8	59	Circular
RTO2W07004	Pendant mount	•			100-277 VAC	Polycarbonate	6000K (cool white)	470	8	59	Circular
RTO2W07001	Pendant mount with junction box	•			100-277 VAC	Polycarbonate	6000K (cool white)	470	8	59	Circular
				Stan	dard Models - 1	2-48 VDC					
RTODW18005	Ceiling mount with junction box		•	•	12-48 VDC	Polycarbonate	6000K (cool white)	800	8	100	Circular
RTODW18004	Pendant mount		•	•	12-48 VDC	Polycarbonate	6000K (cool white)	800	8	100	Circular
RTODW18001	Pendant mount with junction box		•	•	12-48 VDC	Polycarbonate	6000K (cool white)	800	8	100	Circular
RTO2W18005	Ceiling mount with junction box	•			12-48 VDC	Polycarbonate	6000K (cool white)	800	8	100	Circular
RTO2W18004	Pendant mount	•			12-48 VDC	Polycarbonate	6000K (cool white)	800	8	100	Circular
RTO2W18001	Pendant mount with junction box	•			12-48 VDC	Polycarbonate	6000K (cool white)	800	8	100	Circular
RTODW08005	Ceiling mount with junction box		•	•	12-48 VDC	Polycarbonate	6000K (cool white)	470	8	59	Circular
RTODW08004	Pendant mount		•	•	12-48 VDC	Polycarbonate	6000K (cool white)	470	8	59	Circular
RTODW08001	Pendant mount with junction box		•	•	12-48 VDC	Polycarbonate	6000K (cool white)	470	8	59	Circular
RTO2W08005	Ceiling mount with junction box	•			12-48 VDC	Polycarbonate	6000K (cool white)	470	8	59	Circular
RTO2W08004	Pendant mount	•			12-48 VDC	Polycarbonate	6000K (cool white)	470	8	59	Circular
RTO2W08001	Pendant mount with junction box	•			12-48 VDC	Polycarbonate	6000K (cool white)	470	8	59	Circular

All values typical unless otherwise stated (tolerance +/- 10%).



Pendant Mount

• 3/4" NPT threaded conduit



Pendant Mount with Junction Box

• 1" & 3/4" NPT reducer bidirectional mounting



Ceiling Mount with Junction Box

• 3/4" NPT 5-way surface mounting



RTO1000

· Flush wall mount



RTO1001

· Junction box wall mount

DISCLAIMER. All product information provided is, to the best of Dialight's knowledge, accurate as of the date of publication. When ordering, refer to www.dialight.com for current versions of: (a) relevant product documentation (including the relevant product data sheets); (b) Dialight terms and conditions of sale; and, (c) the relevant product warranty. To the extent that any contract is deemed formed between Dialight and the purchaser of Dialight products and/or an end-user, versions of documents available at www.dialight.com as at the date of sale shall be the versions incorporated therein. In the event of any discrepancy between this document or information provided at www.dialight.com, the latter shall prevail.

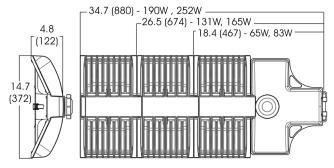
StreetSense LED Street Light - UL

Standard Models



Certifications & Ratings

- UL1598
- CE
- CSA C22.2 No. 250.0-08



Dimensions in inches (mm)

Mechanical Information:

Fixture weight:

62W, 78W: 16lbs (7.26kg) 125W, 156W: 25lbs (11.34kg) 182W, 228W: 34lbs (15.42kg)

Shipping weight:

62W, 78W: 21lbs (12kg) 125W, 156W: 30lbs (16kg) 182W, 228W: 39lbs (20kg)

Mounting: Accommodates 1.7" [43mm] ~ 2.3"

[58mm] max OD pipe. Provision for adjustment of +/- 5° at 2.5° increments

EPA (Sq. ft):

62W, 78W: 0.60 125W, 156W: 0.87 182W, 228W: 1.13

Electrical Specifications:

Operating Voltage: 100 - 277 VAC, 50/60 Hz 347 - 480 VAC, 50/60 Hz

Total system power

consumption: See table

Operating Temp: 40°F to 165°F (-40°C to 74°C) ambient

Terminal Block: #14 AWG (1.6mm) to #6 AWG (4.1mm) wire and accessible via hinged tool less

entry

Noise requirement /EMC: FCC Title 47, Subpart B, Section 15,

class A device. RF Immunity; 10V/m, 80MHz-1GHz

Transient protection: Open circuit surge protection 10kV

standard per ANSI/IEEE C62.41.

2.2002 cat C high

THD: <20% **Power Factor:** > 0.9

Construction:

Housing: Copper free aluminum

Finish: Superior dual coat finish

- Sealed polyester topcoat - Chemical-resistant epoxy primer

Lens: Optically optimized, tempered glass

Photo controller socket: Standard NEMA three prong twist lock, socket with shorting cap, as per ANSI

C136.10

Photometric Information:

CRI: >70

CCT: 5000K (cool white) 4300K (neutral white)

100011 (110011011 11

Optics: IES Type III

All values typical unless otherwise stated (tolerance +/- 10%)

WARNING - INSTALLATION & SECONDARY RETENTION. Use of any Dialight products without proper installation (including secondary retention / netting) and periodic inspections could cause severe injury or death. Dialight recommends that all installations should use secondary retention / netting (appropriate to the installation environment) where applicable. It is the exclusive responsibility of the contractor, installer and/or end-user to: (a) determine the suitability of the product for its intended application; and, (b) ensure that the product is safely installed (with secondary retention / netting where appropriate) and in compliance with all applicable laws and regulations. To the extent permissible under applicable laws, Dialight disclaims all liability for personal injury and/or other damage resulting from any dislodgment or other dislocation of its products.

StreetSense LED Street Light - UL

Ordering Information & Accessories

Part Number	Number of Light Engines	EPA (SQ. ft)	Lens	сст	Fixture Lumens	Wattage	LPW	Optical Pattern						
	Standard Models - 100-277 VAC													
SL3C5SLGG	3	1.13	Tempered Glass	5000K (cool white)	23,400	228	103	Type III						
SL3C5RLGG	3	1.13	Tempered Glass	5000K (cool white)	20,000	182	110	Type III						
SL3C5ILGG	2	0.87	Tempered Glass	5000K (cool white)	15,600	156	100	Type III						
SL3C5HLGG	2	0.87	Tempered Glass	5000K (cool white)	12,500	125	100	Type III						
SL3C5DLGG	1	0.6	Tempered Glass	5000K (cool white)	7,800	78	100	Type III						
SL3C5CLGG	1	0.6	Tempered Glass	5000K (cool white)	6,400	62	103	Type III						
			Standard	Models - 347-480 VA	С									
SL3C7SLGG	3	1.13	Tempered Glass	5000K (cool white)	22,000	228	96	Type III						
SL3C7RLGG	3	1.13	Tempered Glass	5000K (cool white)	20,000	182	110	Type III						
SL3C7ILGG	2	0.87	Tempered Glass	5000K (cool white)	15,700	156	101	Type III						
SL3C7HLGG	2	0.87	Tempered Glass	5000K (cool white)	12,500	125	100	Type III						
SL3C7DLGG	1	0.6	Tempered Glass	5000K (cool white)	7,800	78	100	Type III						
SL3C7CLGG	1	0.6	Tempered Glass	5000K (cool white)	6,400	62	103	Type III						

All values typical unless otherwise stated, Lumen values are typical (tolerance +/- 10%).

Part numbers listed in the above table are cool white. For neutral white model, replace the 4th character with NES: SL3C5CLGG becomes SL3N6CLGG



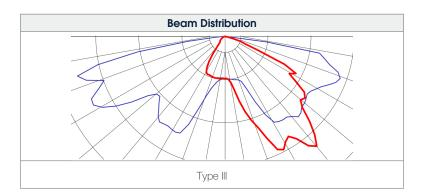
SLSHIELDKIT

· House side shield



SL-PC01R

- 105 305V AC Photocontroller SL-PC02R
- 312 382V AC Photocontroller **SL-PC03R**
- 432 528V AC Photocontroller



DISCLAIMER. All product information provided is, to the best of Dialight's knowledge, accurate as of the date of publication. When ordering, refer to www.dialight.com for current versions of: (a) relevant product data sheets); (b) Dialight terms and conditions of sale; and, (c) the relevant product warranty. To the extent that any contract is deemed formed between Dialight and the purchaser of Dialight products and/or an end-user, versions of documents available at www.dialight.com as at the date of sale shall be the versions incorporated therein. In the event of any discrepancy between this document or information provided at www.dialight.com, the latter shall prevail.

Obstruction LED Lighting Solutions

FAA Approved Obstruction Lighting Solutions



Red LED Systems: L-864 and L-810

Features & Benefits

- Infrared (IR) models available for improved visibility to night vision goggles
- Integrated controller
- 5 year warranty
- Universal 120-240 VAC input
- Controller can be mounted at the base of the structure
- NEMA 4X outdoor rated enclosure
- Wide temperature range: -40°C to +55°C
- Configurable flash rates (20, 30, or 40 flashes per minute)
- Ability to operate lights in steady or flashing mode
- Optional infrared light fixtures

- Light weight design
- Low power consumption
- IP66 rated light fixtures
- Impact and vibration resistant
- Provision for padlock on the enclosure
- Dry contacts for alarm monitoring/status
 - Photocell alarm
 - L-810 / L-864 light alarms
 - Operation mode (day/night)
 - Communication alarm
 - Sync alarm
 - Power fail alarm



Dual (Red / White) LED Systems: L-865 and L-864

Features & Benefits

- Infrared (IR) version available for improved visibility to Night Vision Goggles
- Integrated controller with LCD back-lit display
- Optional Ethernet / Cellular based remote monitoring / control system available
- 5 year warranty
- · Ability to flash side markers
- Universal 120-240 VAC input or +/-48 VDC input
- Controller can be mounted at the base of the structure
- NEMA 4X outdoor rated enclosure
- Wide temperature range: -40°C to +55°C
- Light weight design

- Low power consumption
- IP66 rated light fixtures
- Impact and vibration resistant
- Provisions for padlock on the enclosure
- Dry contacts for alarm monitoring/status
 - Photocell alarm
 - Communication alarm
 - Sync alarm
 - Operation mode (day/night)
 - White mode alarm
 - Red mode alarm
 - Power fail alarm



White LED Systems: L-865

Features & Benefits

- Integrated controller with LCD back-lit display
- Optional Ethernet / Cellular based remote monitoring / control system available
- 5 year warranty
- Universal 120-240 VAC input or +/-48 VDC input
- Controller can be mounted at the base of the structure
- NEMA 4X outdoor rated enclosure
- Wide temperature range: -40°C to +55°C
- Light weight design
- Low power consumption
- IP66 rated light fixtures

- Impact and vibration resistant
- Provisions for padlock on the enclosure
- Dry contacts for alarm monitoring/status
 - Photocell alarm
 - Communication alarm
 - Sync alarm
 - Operation mode (day/night)
 - White mode alarm
 - Power fail



Obstruction LED Lighting Solutions

FAA Approved Obstruction Lighting Solutions



High Intensity LED Systems: L-856 / L864

Features & Benefits

- Integrated controller
- 5 year warranty
- Universal 208-277 VAC input
- Controller can be mounted at the base of the structure
- NEMA 4X outdoor rated enclosures
- Wide temperature range: -40°C to +55°C
- Low power consumption
- IP66 rated light fixtures
- Impact and vibration resistant
- Provision for padlock on the enclosure

- Effective intensity / power consumption
 - White Day = 270,000cd (160W)
 - White Twilight = 20,000cd (30W)
 - White Night = 2,000cd (23W)
 - Red Night = 2,000cd (30W)
- Dry contacts for alarm monitoring/status
 - Photocell alarm
 - Communication alarm
 - Sync alarm
 - Operation mode (day/night)
 - White mode alarm
 - Red mode alarm
 - Power fail alarm



Wind LED Lighting Systems

Features & Benefits

- Controller integrated into flashhead
- Integrated Photocell
- Integrated Flasher
- 5 year warranty
- Universal 120-240 VAC input
- Wide temperature range: -40°C to +55°C
- Low power consumption
- IP66 rated light fixtures
- Impact and vibration resistant
- Dry contacts for alarm monitoring/status

DISCLAIMER. All product information provided is, to the best of Dialight's knowledge, accurate as of the date of publication. When ordering, refer to www.dialight.com for current versions of: (a) relevant product documentation (including the relevant product data sheets); (b) Dialight terms and conditions of sale; and, (c) the relevant product warranty. To the extent that any contract is deemed formed between Dialight and the purchaser of Dialight products and/or an end-user, versions of documents available at www.dialight.com as at the date of sale shall be the versions incorporated therein. In the event of any discrepancy between this document or information provided at www.dialight.com, the latter shall prevail.



OUR SAVINGS & SERVICES

At Dialight, we deeply understand the harsh environments that our customers depend on our fixtures to illuminate each day. That's why our fixtures are engineered specifically for longevity in these conditions and most offer our industry-leading 10 year warranty, giving you peace of mind by reducing or eliminating the need for maintenance over the lifespan of the fixture.

TOTAL SAVINGS OVER DIALIGHT FIXTURE LIFESPAN

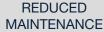






IntelliLED advanced controls option to even further reduce costs





significant reduction or elimination in materials, labor and production down time



IMPROVED SAFETY

risk of accidents is cut up to 60% with clear visibility of hazards*



COMPLIMENTARY SERVICES

de-risking your investment and finding the right solution without over-purchasing

*Abdou, "Effects of Luminous Environment on Worker Productivity in Building Spaces"

COMPLIMENTARY VALUE ADDED SERVICES

SITE AUDIT



A regional sales manager will gladly visit your facility, taking note of your lighting goals, measuring existing light levels and identifying facility nuances that should be considered in the lighting solution.

LIGHTING LAYOUT



Our talented lighting designers will quickly design a solution to meet your needs with optimal light levels and the fewest fixtures possible.

UTILITY REBATE TOOL

	Candal	a Lambaghan for Community and Individual Radional				mind Code			art State / Denders	
	High-En	y i aminutes for Communist and Industrial Buildings			× 76/7	trind Code		54	ind State / Province	
	Usky				Program					
	irealit 2	SpPressi			* President	ptra				
	Check is	of the man, on the left for more accorded search lightener						Pro	dut Forth	
										1001210
		obst			Chaselfication		Efficiery	Febale	. Control Rebate y	Paybec
	医神	STARTON WOOLN		2	DLC-Prenium	791	142.79	Utility need	ed USRy reeded	Pater
	C 140	DEPARENT PERSON N		2	Di,C-Premium	80	140.3	Utility resolu	ed. USBNy needed	Paylon,
ř	C 40	CILITARED, METAPOLISA, MARIE MODEL NA		20	DUC-Prensum	80	140.3	Utility need	od Utilly resided.	Payton
Ş.	B 140	SEPPEDUTPHICSHMAN HOUSE		2	DLC-Prenum	80	140.53	Utility revol	ed Utility revoted	Partico
٦	C* 140	SELFARDURT/PROSABLISSION N		2	OLC-Pronum	60	140.63	Utility needs	od USBly reeded	Payton
	C 140	SEPPEDUTY PRICES NOW N		2	SLC-Person	.00	145.38	USBy reed	nd Sality resided.	Pater
	C H	CALFARD, AST ASSOCIATION COST IN		20	DLC Pronum	80	149.38	USRy reco	od USBy record	Payton
	G, 10	DLMO40V-cox	(3)	3	CLC-tranded	808	111.0	Utility revol	ed Utility needed	Pated
	C 10	OLNO40(JKD) xxx	63	0	DLC-Standard	85.5	100.0	Utility needs	nd USBy reeded	Pater
	C 10	UNIC 10NP 60K		0	DEC-STANSING	80.0	111.8	Utility reed	nd Charly revoted	Philod
	G 10	UNDADJAC) ww	0	3	DUC-Drandová	00.0	111.0	Utility rood	od Utility needed	Pater
	12.10	Section in the second		-	0.000	840	130.07			

Our website contains a real-time database of DLC listed Dialight products and the utility rebates available in your zip code.

TOTAL COST ANALYSIS



See how much you could be saving in energy and maintenance costs before you buy with our ROI tool.

For a free site audit and lighting layout to help you determine the right solution for your facility, please contact your local Dialight sales representative.





LIGHTING THE WAY TO A SUSTAINABLE INDUSTRIAL WORLD

While significant strides have been made over the past several years with regards to corporate social responsibility in the industrial sector, sustainability doesn't necessarily come to mind when thinking about energy consuming, carbon-emitting harsh and hazardous applications.

But it doesn't have to be this way. There are simple, cost-effective steps that can be taken regardless of the industry to make an immediate and meaningful impact. All you have to do is look up.

More than 80% of the industrial world still relies on antiquated, inefficient legacy lighting technologies including High Pressure Sodium, Fluorescent and Metal Halide which require frequent maintenance or replacement, contain hazardous materials such as mercury, and offer sub-optimal illumination to safely perform tasks.

*Based on internal calculations of the impact of lighting products sold in 2020 and the estimated impact of the fixtures they replaced.

At Dialight, we see a world where heavy industry can be transformed to be safer, more productive and environmentally friendly through illumination.





Pure Play LED Lighting Company with global footprint



Industry Leading 10 year warranty



50 years of LED technology expertise



Products that last 5X longer than legacy lighting and double that of many LED lighting competitors



Part of the Green Economy Index of the London Stock Exchange



Highly efficient, utility rebate eligible, controlsenabled illumination



Technology proven to withstand the harshest industrial environments



Our products do not contain hazardous materials such as mercury that would require hazardous disposal

North American HQ

1501 Route 34 South Farmingdale, NJ 07727 Tel: 732-919-3119 Fax: 732-751-5778 info@dialight.com

Australia

108 Howe Street Osborne Park, WA 6017 Tel: +61 (0) 8 9244 7600 Fax: +61 (0) 8 9244 7601 info@dialight.com.au

Dialight Europe Ltd

Leaf C, Level 36, Tower 42 25 Old Broad Street London, EC2N 1HQ, United Kingdom Tel: +44 (0) 203 058 3540

Middle East

Level 23 - Boulevard Plaza Tower 2 Emaar Boulevard, Dubai, U.A.E. P.O. Box 124342

Tel: +971 (4) 409-6962 Fax: +971 (4) 409-6850

Southeast Asia

33 Ubi Avenue 3 #07-72 Vertex (Tower A) Singapore 408868 Tel: +65 6578 7157 Fax: +65 6578 7150 enquiry@dialight.com.sg



WARNING / DISCLAIMERS:

Installation & secondary retention. The use of this product without proper installation (including secondary retention / netting) and periodic inspections, could cause severe injury or deall installations should use secondary retention / netting (appropriate to the installation environment) as applicable. Dialight products are intended for ultimate purchase, installation an persons trained in the functional assessment, installation, use and maintenance of such products and all customers (including but not limited to end customers) are responsible for asseproducts for any given installation requirement. It is the exclusive responsibility of the contractor, installer and/or end-user to: (a) determine the suitability of the product for its intending that the product is safely installed (with secondary retention / netting as appropriate) and in compliance with all applicable laws and regulations.

Product specifications & warranties. All product information provided is, to the best of Dialight's knowledge, accurate as of the date of publication. All values and performance data herein are design or typical values when measured under laboratory conditions. The information herein is subject to change without notice. The products / software detailed herein are subject to applicable warranties and terms and conditions of use/purchase. Unless agreed otherwise in writing by an authorized representative of Dialight does not represent that its products are fit for any particular purpose and accepts no liability for the installation and/or unauthorised use of its products. When ordering, refer to www.dialight.com for current versions of: (a) relevant product documentation (including relevant product data sheets); (b) Dialight terms and conditions of sale; and, (c) the relevant product warranties. To the extent that any contract is deemed formed between Dialight and the purchaser of Dialight products and/or an end-user, versions of documents available at www.dialight.com, the latter shall prevail. Exclusion of liability. To the extent permissible under the relevant law, Dialight disclaims all liability for personal injury and/or other damage resulting from any disologment or other dislocation of its products. Whilst Dialight has used its reasonable endeavours to ensure the completeness and accuracy of information herein, Dialight does not assume any liability for damages resulting from use of this information or for any third-party representations made in relation to Dialight products.